
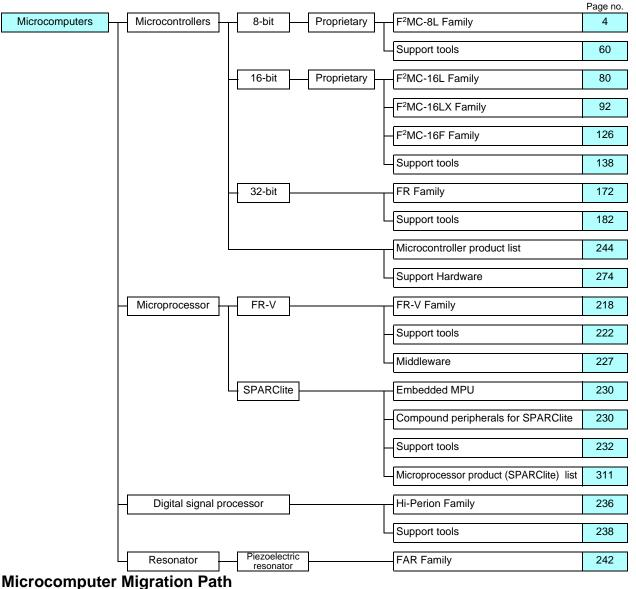
FUJITSU SEMICONDUCTOR PRODUCT GUIDE

2003.5 **Product Guide** [Microcomputer]





Product Line-up



F²MC-8LFamily

F²MC-16L/LX/F Family

FR Family

FR-V Family

SPARClite


TRADEMARKS:

- SPARC is a registered trademark of SPARC International, Inc. in the United States. SPARC is based on technology developed by Sun Microsystems, Inc. SPARClite is a trademark of SPARC International, Inc. in the United States. Fujitsu Microelectronics, Inc. has been granted permission to use the trademark.
- MS-DOS and MS-Windows are trademarks of Microsoft Corporation of the USA.
- PC/AT and PC-DOS are trademarks of International Business Machines Corporation of USA.
- Sun OS/Solaris and Sun 4 are trademarks of Sun Microsystems Corporation of USA.
- HP-UX is a trademark of Hewlett-Packard.
- IE Bus is trademark of NEC Corporation.

THE I²C LICENSE:

Purchase of FUJITU Ltd. I²C components conveys a license under the Philips I²C Patent Right to use these components in an I²C system, provided that the system conforms to the I²C Standard Specification as defined by Philips.

1



Microcomputer Range

32-bit Microprocessor

• FR-V Family

Fujitsu's original processor whose media processing performance is enhanced by adding VLIW architecture and media instruction, etc.

SPARClite
 A 32-bit RISC microprocessor aimed at embedded applications and based on the SPARC architecture

32-bit Microcontrollers

FR (FR30 Series, FR50 Series, FR60 Series)
 A proprietary Fujitsu product developed for embedded applications
 A microcontroller with a 32-bit RISC architecture

16-bit Microcontrollers

 F²MC-16L (MB90600 series) Features: Low voltage (+2.7V to +5.5V), low price Applications: For applications including information consumer products, communications, and OA F²MC-16LX (MB90500 series) Features: Supports high-performance, low-power consumption, large memory space Applications: For applications including consumer information products and telecommunications instruments F²MC-16F (MB90200 series) Features: Provides high-speed signed instructions and C language real time operating system instructions For high-speed real time control Applications:

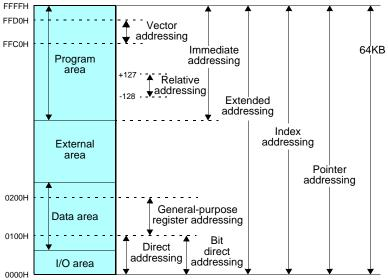
8-bit Microcontrollers

- F²MC-8L (MB89100 series, MB89500 series, MB89600 series, MB89800 series, and MB89900 series)
 - Features: Low voltage (+2.2V to +6.0V), low-power consumption
 - Applications: 8-bit microcontrollers for consumer markets

F²MC-8L Family Features

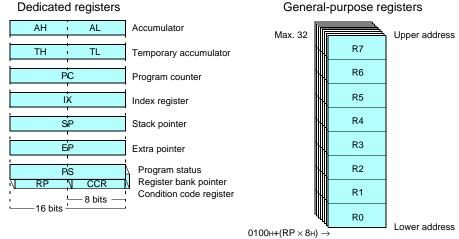
- Minimum execution time: 0.32μs/12.5MHz, 0.4 μs/10MHz, 0.95 μs/4.2 MHz
- Operating voltage: +2.2 V to +6.0 V, operating frequency: 1 MHz to 10 MHz
- Software-switchable instruction cycle (4 speeds) provides low voltage, low-power comsumption operation (clock gear function)
- Backup voltage in stop mode (voltage required to maintain RAM data): Min. +1.5 V
- · Bitwise selectable pull-up resistors for each I/O port
- One-time PROM products support (by programming data) the same option settings as mask ROM products (the
 option settings are mask options for some products).
- Memory space: Max. 64 Kbytes

Memory space



- Memory mapped I/O
- Registers
- Dedicated registers

General-purpose registers: 8 × 8-bit per bank, Max. 32 banks



- 8 bits —
- Enhanced interrupt function (prioritized multiple interrupts)
- Powerful operation and transfer functions Multiplication and division instructions: 8-bit × 8-bit = 16-bit (7.6μs/10MHz), 16-bit ÷ 8-bit = 8-bit (8.4μs/10MHz) Data transfer: Max. 16-bit
- Number of instructions: 136



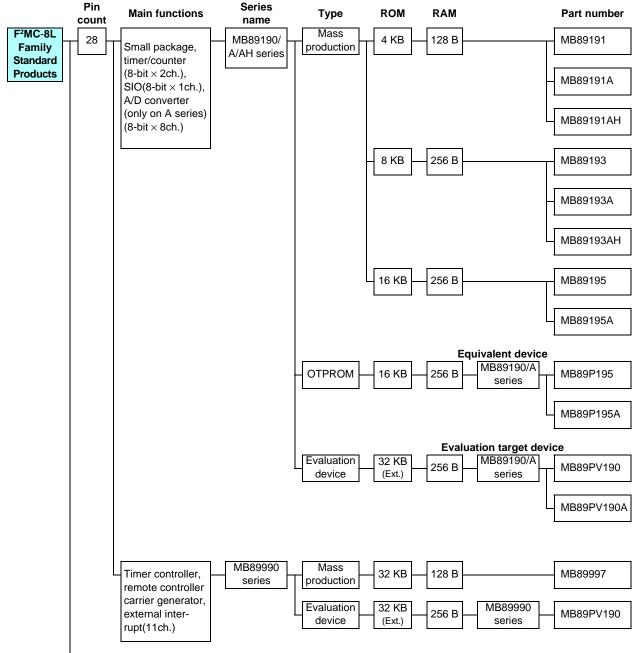
2**M**



M ROM 32 KB Page M B 8 9 5 8

M P M B a 8 9 e 98 52 124-elements 38 M B a B 8 9 89 e 98 52

8-bit Proprietary F²MC-8L Family

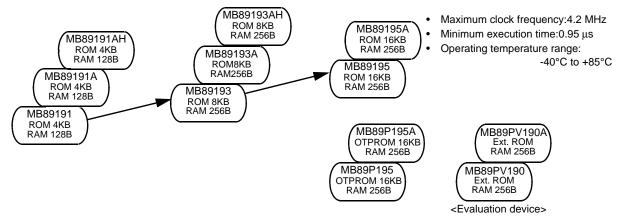


(Continued)

F²MC-8L Family Standard Products

MB89190/190A/190AH Series

Standard products (small package)



_	Operating	Package				
Part number	power supply voltage [*] (V)	SH-DIP	DIP	SOP	MQFP	Functions
MB89191		28P	28P	28P	-	
MB89191A	-	28P	28P	28P	-	I/O ports: 22 (20 on MB89190A series)
MB89191AH		28P	28P	28P	-	Timebase timer (WDT): 20-bit \times 1ch.
MB89193	+2.2 to +6.0	28P	28P	28P	-	Timer/counter: 8-bit \times 2ch. (can operate as 16-bit \times 1ch.)
MB89193A	+2.2 10 +6.0	28P	28P	28P	-	A/D converter: 8-bit × 8ch. (MB89190A series only)
MB89193AH		28P	28P	28P	-	Remote controller carrier generator
MB89195	-	28P	28P	28P	-	SIO: 8-bit × 1ch.
MB89195A		28P	28P	28P	-	Buzzer output
MB89P195		-	28P	28P	_	Interrupts: 5 internal, 11 external
MB89P195A	+2.7 to +6.0	-	28P	28P	-	Low-power consumption (standby functions)modes:
MB89PV190		-	-	-	48C	Sleep, stop
MB89PV190A		-	-	-	48C	

*: A/D = 3.5V to 6.0V Packages: P - plastic, C - ceramic

MB89990 Series

Standard products (remote controller, etc.)

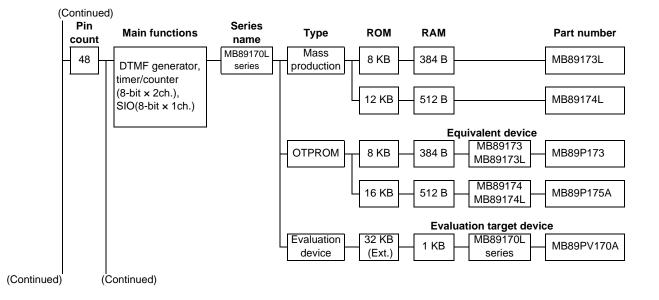
	MB89997	
	ROM 32KB RAM 128B	
~		_



- <Evaluation device>
- Maximum clock frequency:4.2 MHz
- Minimum execution time:0.95 μs
- Operating temperature range:-40°C to +85°C

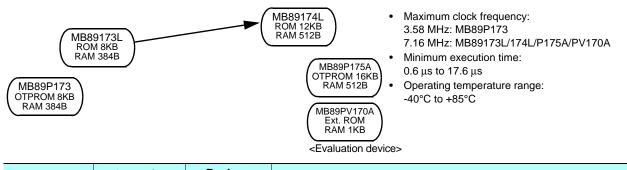
Part number	Operating		Package	9	Functions	
Fart number	power supply voltage(V)	SH-DIP SOP		MQFP		
MB89997	+2.2 to +6.0	28P	28P	_	I/O ports: 22 Timebase timer (WDT): 21-bit × 1ch. Timer/counter: 1ch.	
MB89PV190	+2.7 to +6.0	_	_	48C	Remote controller carrier generator Interrupts: 3 internal,11 external Low-power consumption (standby functions)modes: Sleep, stop	

8-bit Proprietary F²MC-8L Family Standard Products



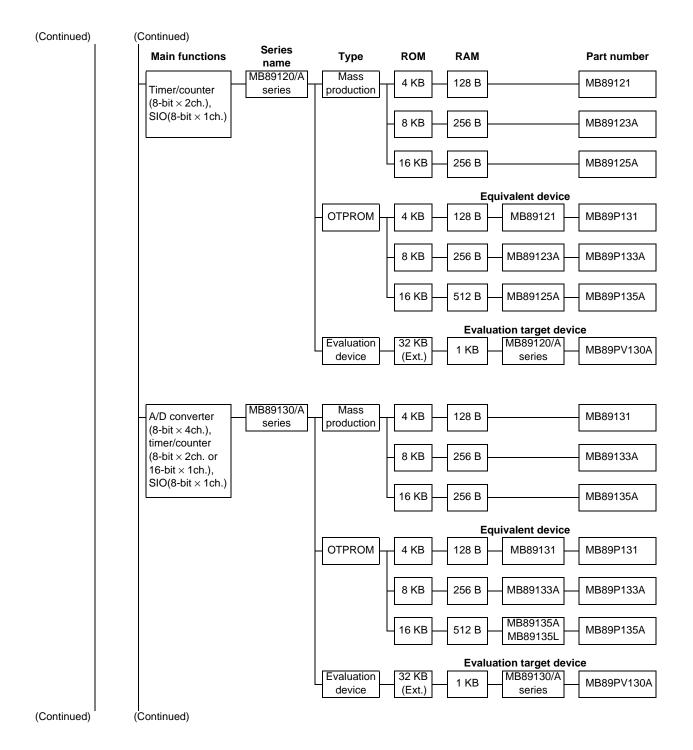
MB89170L Series

Standard products (low cost)



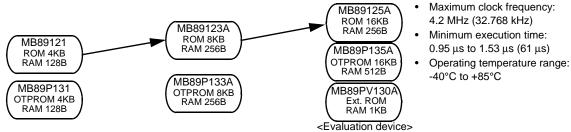
Part number	Operating power supply	Pac	kage	Functions			
T art Humber	voltage (V)	QFP	MQFP	, anotions			
MB89173L	+2.2 to +6.0	48P	_				
MB89174L	+2.2 10 +0.0	48P	_	I/O ports: 37 Timebase timer (WDT): 21-bit \times 1ch. Timer/counter: 8-bit \times 2ch. (can also operate as 16-bit \times 1ch.) SIO : 8-bit \times 1ch. Clock prescaler: 15-bit			
MB89P173		48P	_				
MB89P175A	+2.7 to +6.0	48P	_	Interrupts: 4 internal,11 external Low-power consumption (standby functions) modes:Sleep,stop			
MB89PV170A		_	48C				

8-bit Proprietary F²MC-8L Family Standard Products



MB89120/120A Series

Standard products (low cost)

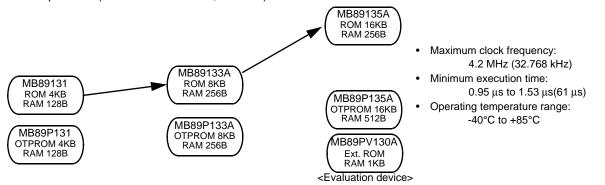


Dort number	Operating power			Functions		
Part number	Part number supply voltage (V) QFP	MQFP	Functions			
MB89121		48P	-	I/O ports: 36		
MB89123A	+2.2 to +6.0	48P	_	Timebase timer (WDT): 21-bit × 1ch. Timer/counter: 8-bit × 2ch. (can operate as 16-bit × 1ch.) Remote control carrier generator (on MB89123A/125A/P133A, not included on MB89121/P131)		
MB89125A		48P	_			
MB89P131		48P	_	SIO: 8-bit × 1ch.		
MB89P133A	10.7 to 16.0	48P	_	Clock prescaler: 15-bit Buzzer output		
MB89P135A	+2.7 to +6.0	48P	_	Interrupts: 4 internal, 3 external (MB89121/P131) 4 internal, 11 external (MB89123A/125A/ P133A)		
MB89PV130A		-	48C	Low-power consumption (standby functions)modes:Sleep, watch, stop, s		

Packages: P - plastic, C - ceramic

MB89130/130A Series

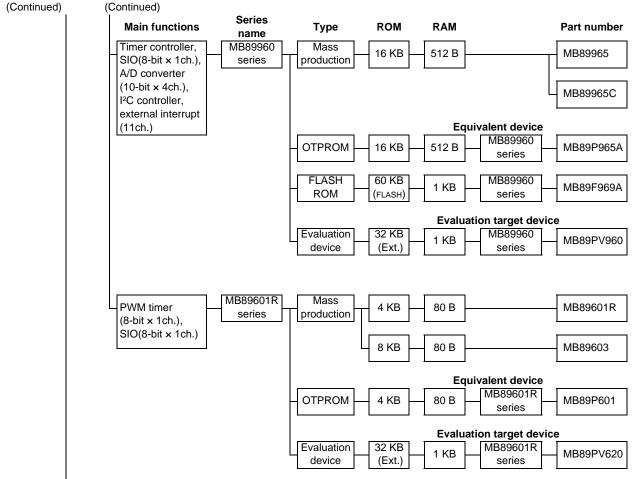
Standard products (built-in A/D converter, low cost)



B	Operating power)	F
Part number	supply voltage [*] (V)	SH-DIP	QFP	MQFP	Functions
MB89131		-	48P	-	I/O ports: 36 Timebase timer (WDT): 21-bit × 1ch.
MB89133A	+2.2 to +6.0	48P	48P	-	Timer/counter: 8-bit × 2ch. (can operate as 16-bit × 1ch.) A/D converter: 8-bit × 4ch.
MB89135A		-	48P	-	Remote control carrier generator (on MB89133A/135A/P133A, not included on MB89131/P131)
MB89P131		-	48P	-	SIO : 8-bit × 1ch.
MB89P133A	+2.7 to +6.0	48P	48P	-	Clock prescaler: 15-bit Buzzer output
MB89P135A		_	48P	_	Interrupts: 5 internal, 3 external (MB89131/P131) 5 internal, 11 external (MB89133A/135A/P133A)
MB89PV130A		_	_	48C	Low-power consumption (standby functions)modes:Sleep, watch, stop, sub

*: A/D = 3.5V to 6.0V

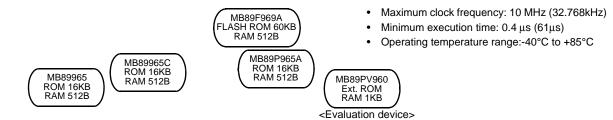
8-bit Proprietary F²MC-8L Family Standard Products



(Continued)

MB89960 Series

Standard products (built-in A/D converter, low cost)

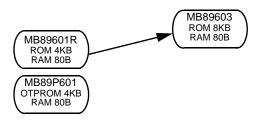


	Operating		Package		-
Part number	power supply voltage (V)	LQFP	QFP	MQFP	Functions
MB89965	+3.5 to +5.5	48P (□7×7mm)	48P (□10×10mm, □12×12mm)	_	I/O ports: 35 Timebase timer (WDT): 21-bit × 1ch.
MB89965C	+3.3 10 +3.3	48P (□7×7mm)	48P (□10×10mm, □12×12mm)	_	Timer/counter: 8-bit × 2ch. SIO : 8-bit × 1ch. A/D converter: 10-bit × 4ch.
MB89P965A		48P (□7×7mm)	48P (□10×10mm, □12×12mm)	_	I ² C bus interface: (built into MB89965C/P965A/ F969A /PV960, equivalent to SMBus Rev 1.0)
MB89F969A	+3.5 to +5.5	64P (□ 12 × 12mm)	-	_	Interrupts: 7 internal, 11 external Low-power consumption (standby functions) modes :
MB89PV960		-	-	48C	Sleep,watch,stop,sub

Packages: P - plastic, C - ceramic

MB89601R Series

Standard products (small package)

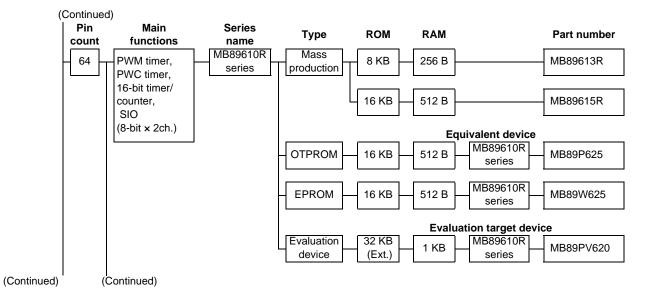


- Maximum clock frequency: 10 MHz
- Minimum execution time: 0.4 μs
 - Operating temperature range: -40°C to +85°C

(MB89PV620)	
Ext. ROM	
RAM 1KB	
<evaluation device<="" td=""><td>></td></evaluation>	>

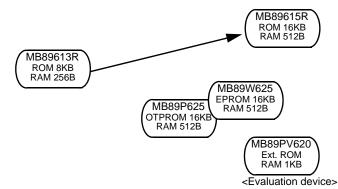
Part number	Operating		Package	e	Firmetione
Fait number	power supply voltage (V)	LQFP	MDIP	MQFP	Functions
MB89601R	+2.2 to +6.0	48P	_	-	I/O ports: 33 Timebase timer (WDT): 20-bit ×1ch.
MB89603	+2.2 to +6.0	48P	_	_	PWM timer: 8-bit \times 1ch. SIO : 8-bit \times 1ch.
MB89P601	+2.7 to +6.0	48P	_	_	Interrupts: 3 internal, 1 external Low-power consumption (standby functions)modes:
MB89PV620		_	64C	64C	Sleep,stop

Packages: P - plastic, C - ceramic



MB89610R Series

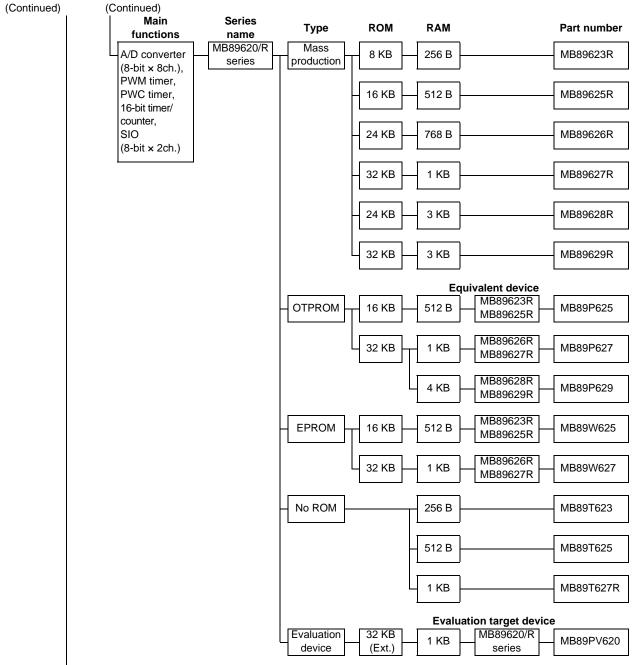
Standard products (general-purpose type)




- Maximum clock frequency: 10 MHz
- Minimum execution time: 0.4 μs
- Operating temperature range: -40°C to +85°C

	Operating			Package			
Part number	power supply voltage (V)	DIP	QFP	LQFP	MDIP	MQFP	Functions
MB89613R	+2.2 to +6.0	64P	64P	64P (0.5 mm pitch,	_	-	I/O ports: 53 Timebase timer (WDT): 20-bit × 1ch.
MB89615R	12.2 10 10.0	64P	64P	0.65mm pitch)	_	-	Timer/counter: 16 -bit \times 1ch. PWM timer: 8 -bit \times 1ch. PWC timer: 8 -bit \times 1ch. SIO : 8 -bit \times 2ch.
MB89P625		64P	64P	64P (0.65 mm pitch)	-	-	
MB89W625	+2.7 to +6.0	64C	_	_	_	_	Buzzer output Interrupts: 6 internal, 4 external
MB89PV620	† 	_	_	-	64C	64C	Low-power consumption (standby functions modes: Sleep, stop

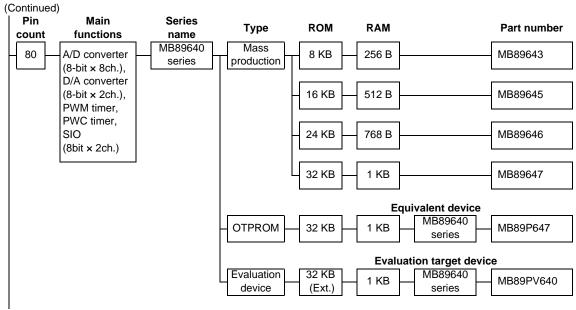
8-bit Proprietary F²MC-8L Family Standard Products



(Continued)



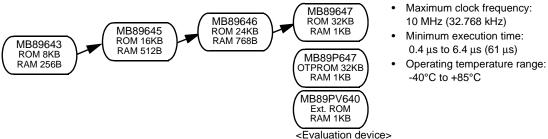
8-bit Proprietary F²MC-8L Family Standard Products



(Continued)

MB89640 Series

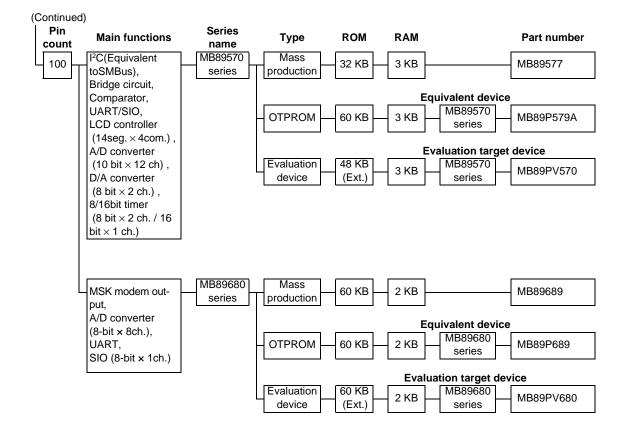
Standard products (built-in A/D, D/A converter)



Part number	Operating		Package	9	Functions
Fart number	power supply voltage [*] (V)	QFP	LQFP	MQFP	runctions
MB89643		80P	80P	-	I/O ports: 65 Timebase timer (WDT): 21-bit × 1ch.
MB89645	12.2 to 16.0	80P	80P	_	Timebase time (WDT). 21 -bit × 1ch. Timer/counter: 16-bit × 1ch. PWM timer: 8-bit × 2ch.
MB89646	+2.2 to +6.0	80P	80P	_	PWC timer: 8-bit × 1ch. A/D converter: 8-bit × 8ch. D/A converter: 8-bit × 2ch.
MB89647		80P	80P	_	SIO : 8-bit \times 2ch. Clock prescaler: 15-bit
MB89P647	+2.7 to +6.0	80P	80P	_	Buzzer output function Interrupts: 9 internal, 9 external Low-power consumption (standby functions) modes: Sleep,
MB89PV640	+2.7 10 +0.0		80C	watch,stop,su	

*: A/D = D/A = 3.5V to 6.0V

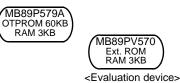
8-bit Proprietary F²MC-8L Family



MB89570 Series

Standard products





• Maximum clock frequency:10 MHz (32.768 kHz)

• Minimum execution time:0.40 μs

• Operating temperature range:-40°C to +85°C

Port number	Operating		Package		Functions
Part number	power supply voltage(V)	QFP	LQFP	MQFP	
MB89577		100P	100P	-	I/O ports: 82 Timebase timer (WDT): 21-bit \times 1ch. Timer/counter: 8-bit \times 2ch. (can operate as 16-bit \times 1ch.) 16 bit Timer/counter \times 1ch.
MB89P579A	+2.7 to +3.7	100P	100P	_	I ² C(Equivalent toSMBus): 1ch. SIO/UART: 1ch. A/D converter: 10-bit × 12ch. D/A converter: 8-bit × 2ch.
MB89PV570		_	_	100C	LCD controller: 56 elements, 10 to 14 segments, 2 to 4 common 7 × 8-bit LCD display RAM Comparator Interrupts: 4 external Low-power consumption (standby functions) modes: Sleep, watch,stop,sub

Packages: P - plastic, C - ceramic

MB89680 Series

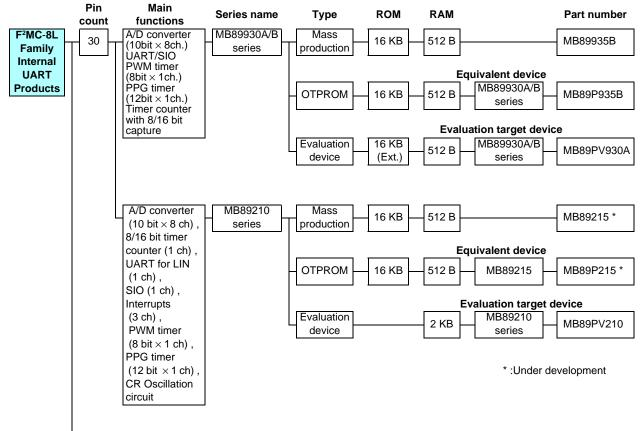
Standard products (100-pin, MSK modem output)



- Maximum clock frequency: 8 MHz (32.768 kHz)
- Minimum execution time: 0.5 μs to 8.0 μs (61 μs)
- Operating temperature range: -40°C to +85°C

Dort number	Operating power supply voltage [*] (V)	Package		Functions		
Part number		QFP	MQFP	Functions		
MB89689	+2.2 to +6.0	100P	_	I/O ports: 85 Timebase timer (WDT): 21-bit × 1ch. Timer/counter: 8-bit × 2ch. (can operate as 16-bit × 1ch.) PWM timer: 8-bit × 1ch.		
MB89P689		100P	_	A/D converter: 8-bit × 8ch. SIO : 8-bit × 1ch. UART: 6-bit to 9-bit × 1ch. MSK software modem output: 1200 bps, 2400 bps MSK software modem timer: 1ch.		
MB89PV680	+2.7 to +6.0	_	100C	(built-in noise reduction circuit) Clock prescaler: 15-bit Interrupts: 10 internal, 16 external Low-power consumption (standby functions) modes:Sleep, watch, stop, sub		

*: A/D = 3.5V to 6.0V



(Continued)

F²MC-8L Family UART Products

MB89930A/B Series

Standard products (built-in UART, compact type)

MB89935B ROM 16KB RAM 512B

MB89P935B OTPROM 16KB	
OTPROM 16KB	
RAM 512B	

• Maximum clock frequency: 10 MHz

 Minimum execution time: 0.4 μs
 Operating temperature range: -40°C to +85°C

Part number	Operating	Pac	kage	Functions			
Part number	power supply voltage (V)	SSOP	MQFP	Functions			
MB89935B	+2.2 to +5.5	30P	-	I/O ports: 21 A/D converter: 10-bit × 8 ch. UART/SIO: 1 ch.			
MB89P935B	+3.0 to +5.5	30P	-	PWM timer: 8 -bit \times 1 ch.PPG timer:12-bit \times 1ch.Timer counter with 8/16-bit capture			
MB89PV930A	+2.7 to +5.5	-	48C	Timebase timer: 21-bit × 1ch. Interrupts: 11 external Low-power consumption (standby functions) modes: Sleep, st			

MB89PV930A

Ext. ROM

RAM 512B

Packages: P - plastic, C - ceramic

MB89210 Series

UART for LIN, Compact type, CR Oscillation circuit

~		~				
1	MB89215	١.				
1	ROM 16KB	1				
1	RAM 512B	1				
Under development						

(MB89P215) OTPROM 16KB) RAM 512B / Under development (MB89PV210) Ext. ROM RAM 2KB <Evaluation device> • Maximum clock frequency: 12.5 MHz

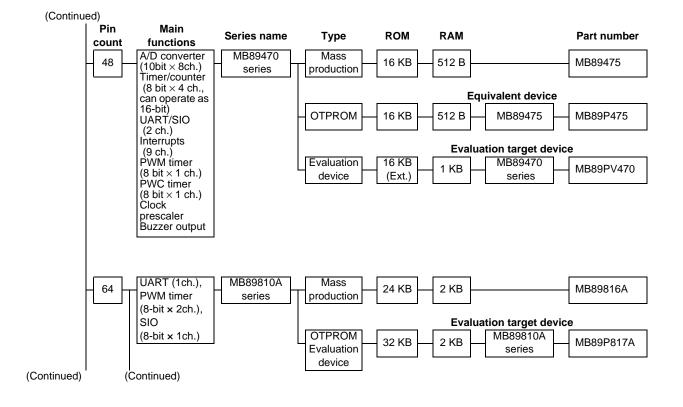
• Minimum execution time: 0.32 µs

• Operating temperature range: -40°C to +85°C

	Operating	Pac	kage	
Part number	power supply voltage (V)	SSOP	MQFP	Functions
⊚MB89215	+3.5 to +5.5	30P	_	I/O ports: 21 A/D converter: 10-bit ×8 ch. Timer counter with 8/16-bit capture : 1 ch. Timebase timer: 21-bit × 1 ch.
⊚MB89P215	+3.5 to +5.5	30P	_	PWM timer: 8-bit × 1 ch. PPG timer: 12-bit × 1 ch. UART for LIN : 1 ch. SIO : 1 ch.
MB89PV210	+3.5 to +5.5	_	48C	Interrupts: 3 external CR Oscillation circuit (MB89215, MB89P215) Low-power consumption (standby functions) modes: Sleep, stop

Packages: P - plastic, C - ceramic

© : Under development



MB89470 Series

Standard products (built-in UART, compact type)



Part number	Operating	Package		Functions			
Fart number	power supply voltage (V)	LQFP	MQFP	Functions			
MB89475	+2.2 to +5.5	48P	_	I/O ports: 39 A/D converter: 10-bit \times 8 ch. Timer/counter: 8-bit \times 4 ch. (16-bit \times 2ch.) Timebase timer (WDT): 21-bit \times 1 ch.			
MB89P475	+3.5 to +5.5	48P	_	PWM timer:8-bit \times 1 ch.PWC timer:8-bit \times 1 ch.UART/SIO:2ch.Interrupts:5 ch. (Level) + 4 ch. (edges)			
MB89PV470	+2.7 to +5.5	_	48C	Clock prescaler Buzzer output Low-power consumption (standby functions) modes: Sleep, sto sub, clock			

Packages: P - plastic, C - ceramic

MB89810A Series

Standard products (built-in UART, large memory 8-bit microcontroller)





 Maximum clock frequency: 5 MHz (32.768 kHz)

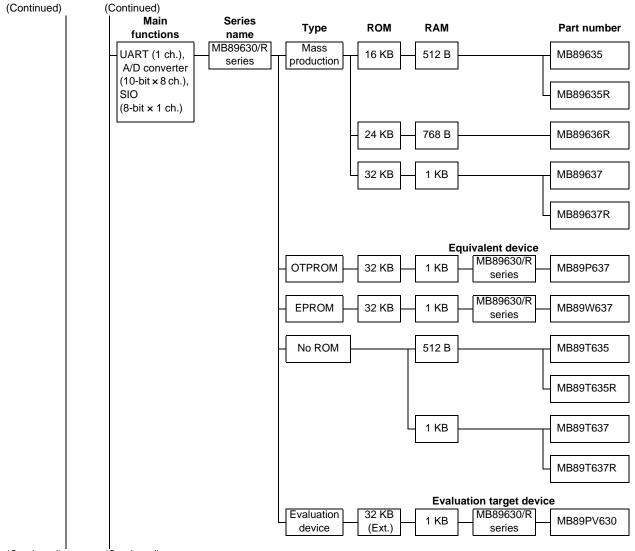
Maximum clock frequency:

٠

- Minimum execution time:
 0.8 μs (61 μs)
- Operating temperature range: -40°C to +85°C

Part number	umber Operating Package voltage (V) QFP		Functions		
Part number			Functions		
MB89816A	+2.2 to +6.0	64P	I/O ports: 53 Timebase timer (WDT): 20-bit × 1 ch. Timer/counter: 16-bit × 1ch. PWM timer: 8-bit × 2ch. SIQ: 8-bit × 1ch.		
MB89P817A	+2.7 to +6.0	64P	UART: 5-, 7- or 8-bit × 1 ch. Clock prescaler: 12-bit Interrupts: 7 internal, 8 external Low-power consumption (standby functions) modes: Sleep, watch, stop, sub		

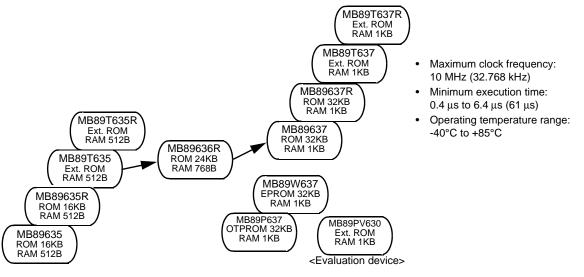
Packages: P - plastic



(Continued)

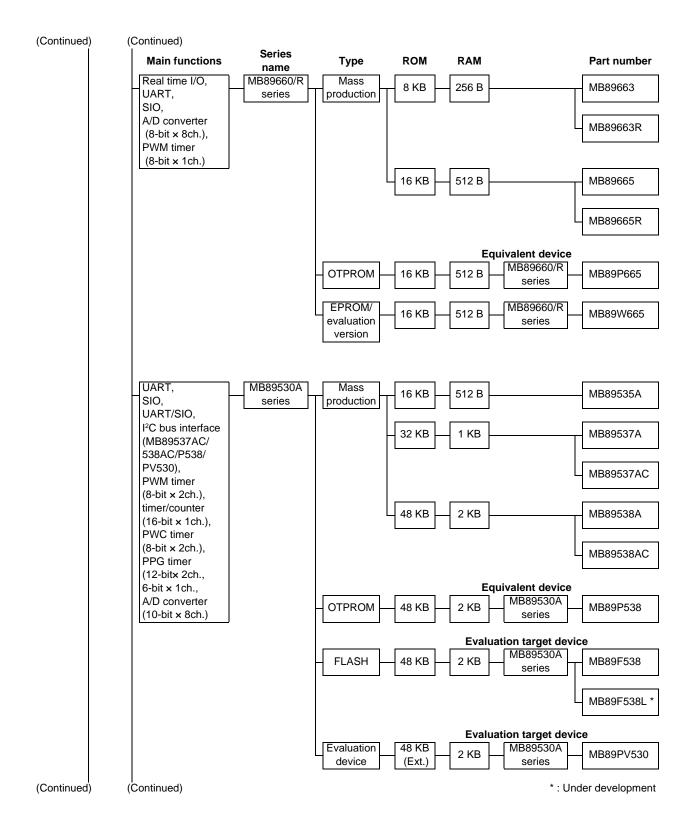
MB89630/630R Series

Standard products (A/D converter, built-in UART)



Part number	Operating			Package	e		Functions
Farthumber	power supply voltage [*] (V)	SH-DIP	QFP	LQFP	MDIP	MQFP	Functions
MB89635		64P	64P	64P	_	_	
MB89635R	-	64P	64P	64P	_	_	
MB89636R	+2.2 to +6.0	64P	64P	64P	_	_	I/O ports: 53 Timebase timer (WDT): 21-bit × 1ch.
MB89637		64P	64P	64P	_	_	Timer/counter: 16-bit × 1ch. PWM timer: 8-bit × 2ch.
MB89637R		64P	64P	64P	-	_	PWC timer: 8-bit \times 1ch.
MB89P637		64P	64P	-	-	-	A/D converter: 10-bit \times 8ch. SIO: 8-bit \times 1ch.
MB89W637		64C	_	_	_	_	UART: 8-bit \times 1ch. (switchable between two I/ O ports)
MB89T635		64P	64P	64P	_	_	Clock prescaler: 15-bit
MB89T635R	+2.7 to +6.0	64P	64P	64P	-	-	Buzzer output Interrupts: 10 internal, 4 external
MB89T637		64P	64P	64P	_	_	Low-power consumption (standby functions) modes: Sleep, watch, stop, sub
MB89T637R		64P	64P	64P	-	_	
MB89PV630		_	-	_	64C	64C	

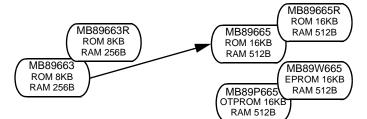
*: A/D = 3.5V to 6.0V



•

MB89660/660R Series

Standard products (for real-time pulse I/O control)



- Maximum clock frequency: 10 MHz •
- Minimum execution time: 0.4 µs Operating temperature range: -40°C to +85°C

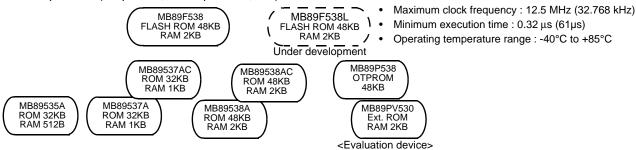
Part number	Operating power supply	•		Functions				
Fart number	voltage* (V)	SH-DIP	QFP					
MB89663		64P	64P	I/O ports: 52 Timebase timer (WDT): 20-bit × 1ch.				
MB89663R	+2.2 to +6.0	64P	64P	Timer/counter: 8-bit × 2ch. (can operate as 16-bit × 1ch.) PWM timer: 8-bit × 1ch. A/D converter: 8-bit × 8ch.				
MB89665	+2.2 10 +6.0	64P	64P	SIO: 8-bit × 1ch. Real time I/O				
MB89665R		64P	64P	16-bit timer: Operating clock frequency (0.4, 0.8, 1.6, or 3.2 μs), Overflow interrupt Input capture: 16-bit × 2ch. (external trigger edge selection)				
MB89P665	10.7 to 10.0	64P	64P	Output compare: 16-bit × 2ch. UART: 7-bit to 9-bit × 1ch. Interrupts: 11 internal, 4 external				
MB89W665	+2.7 to +6.0 64C	64C	-	Low-power consumption (standby functions) modes: Sleep, stop, hardw standby				

<Evaluation device>

*: A/D = 3.5V to 6.0V Packages: P - plastic, C - ceramic

MB89530A Series

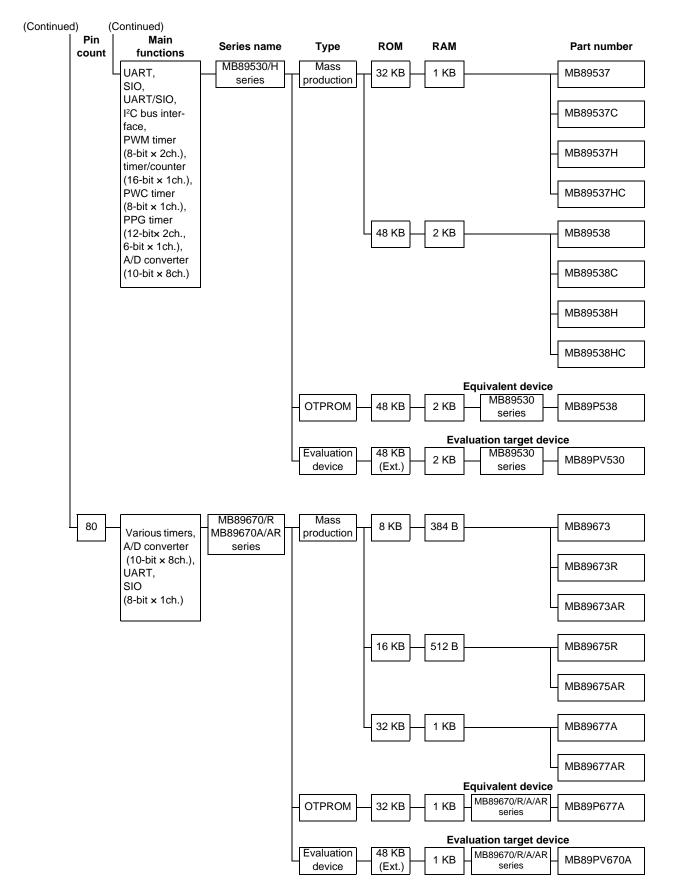
Standard products (telephones, mobileproducts, etc.)



Part number	Operating t number power supply			Package			Functions			
Fait number	voltage (V)	SDIP	QFP	LQFP	BCC	MQFP				
MB89535A		64P	64P		64P	-	I/O ports: 53 (MB89F538/F538L: 52)			
MB89537A		64P	64P	64P	Timebase timer (WDT): 21-bit × 1ch.	Timebase timer (WDT): 21-bit × 1ch. Timer/counter: 16bit × 1ch.				
MB89537AC	+2.2 to +5.5	64P	64P	(0.5 mm pitch, 0.65 mm pitch)	-	-	PWM timer: 8-bit \times 2ch.			
MB89538A		64P	64P		0.65 mm pitch)	0.65 mm pitch)	0.65 mm pitch)	-	-	PWC timer: 8-bit \times 1ch. PPG timer: 12-bit \times 2ch. , 6-bit \times 1ch.
MB89538AC		64P	64P			-	A/D converter: 10-bit × 8ch. I ² C bus interface (built into MB89537AC/538AC/			
⊙MB89F538L	+2.4 to +3.6	64P	64P	0.45	64P	-	P538/PV530) SIO/UART × 1ch., SIO × 1ch., UART × 1ch			
MB89F538	+3.5 to +5.5	64P	64P	64P (0.65 mm pitch)	-	-	UART/Serial interface Interrupts: 12 external			
MB89P538	+2.7 to +5.5	64P	64P	()	-	-	Low-power consumption (standby functions) modes:			
MB89PV530	12.1 10 10.0	64C	-	_	-	64C	Sleep, stop, watch, s			

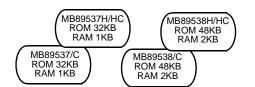
Packages: P - plastic, C - ceramic

O : Under development



MB89530/530H Series

Standard products (telephones, mobileproducts, etc.)



- Maximum clock frequency: 12.5 MHz (32.768 kHz)
- Minimum execution time: 0.32 μs (61μs)

• Operating temperature range: -40°C to +85°C

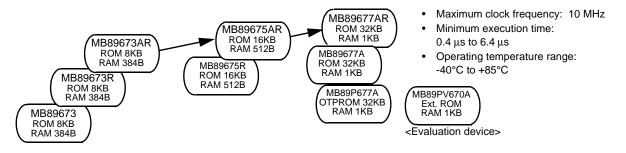


Part number	Operating			Package		Francisco
Fait number		QFP	LQFP	MQFP	Functions	
MB89537	+2.2 to +3.6	64P	64P		_	I/O ports: 53
MB89537C	+2.2 10 +3.0	64P	64P		_	Timebase timer (WDT): 21-bit \times 1 ch.
MB89537H	+3.5 to +5.5	64P	64P	_	_	Timer/counter: 16bit \times 1ch. PWM timer: 8-bit \times 2 ch. PWC timer: 8-bit \times 1 ch.
MB89537HC	+3.5 10 +5.5	64P	64P	64P (0.5 mm pitch, - 0.65 mm pitch)	_	
MB89538	+2.2 to +3.6	64P	64P		_	PPG timer: 12-bit × 2ch. , 6-bit × 1 ch. A/D converter: 10-bit × 8 ch.
MB89538C	+2.2 10 +3.0	64P	64P		_	I ² C bus interface (built into MB89537C/537HC/538
MB89538H	+3.5 to +5.5	64P	64P		_	538HC/P538/PV530) UART: 1 ch.
MB89538HC	+3.5 10 +5.5	64P	64P	-	_	SIO: 1 ch.
MB89P538	+2.7 to +5.5	64P	64P	64P (0.65 mm pitch)	_	UART/SIO: 1 ch. Interrupts: 10 internal, 12 external Low-power consumption (standby functions) modes :
MB89PV530		64C	-	_	64C	Sleep, stop, watch, sub

Packages:P - plastic, C - ceramic

MB89670/670R/670A/670AR Series

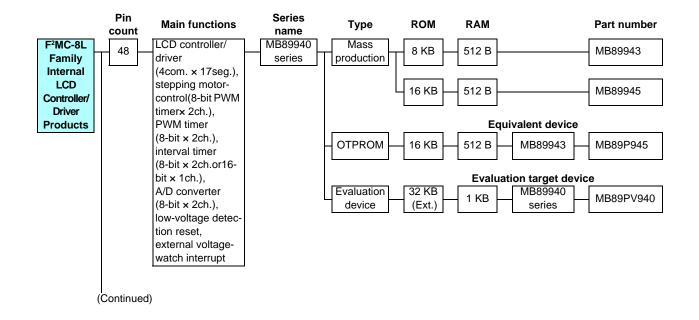
Standard products (multi function timer)



Part number	Part number power supply		Packag	е	Functions	
Fait number	voltage [*] (V)	QFP	LQFP	MQFP		
MB89673		80P	80P	-	I/O ports: 69	
MB89673R		80P	80P	-	Timebase timer (WDT): 21-bit \times 1ch.	
MB89673AR		80P	80P	-	Timer/counter:16-bit × 2ch. (16-bit × 1ch. + 8-bit × 2ch.) Buzzer output	
MB89675R	+2.2 to +6.0	80P	80P	-	PWM timer: 8-bit × 3ch. (MB89673/673R/675R)	
MB89675AR		80P	80P	-	8-bit × 6ch. (MB89677A/PV670A/673AR/675AR/P677A) Up/down counter: 8-bit × 2ch. (16-bit × 1ch.)	
MB89677A		80P	80P	-	A/D converter: 10-bit × 8ch.	
MB89677AR					SIO: 8-bit \times 1ch. UART: 8-bit \times 1ch. (switchable between two I/O ports)	
MB89P677A	+2.7 to +6.0	80P	80P	-	Interrupts: 10 internal, 8 external	
MB89PV670A	+2.7 10 +0.0	_	-	80C	Low-power consumption (standby functions) modes: Sleep, stop	

*: A/D = 3.5V to 6.0V

8-bit Proprietary F²MC-8L Family



F²MC-8L Family Internal LCD Controller/Driver Products

MB89940 Series

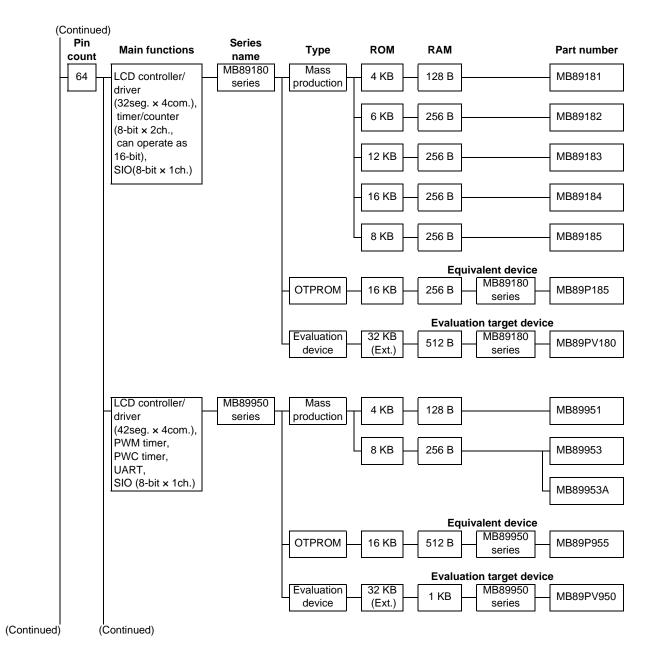
Standard products (LCD controller/driver, built-in stepping motor controller)



- Maximum clock frequency: 8 MHz
- Minimum execution time: 0.5 µs
- Operating temperature range:-40°C to +85°C

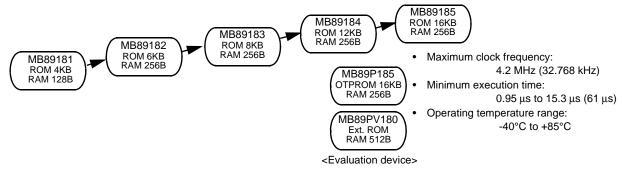
Part number	Operating power supply voltage (V)	Package		Functions
		QFP	MQFP	Functions
MB89943	+3.5 to +5.5	48P	_	I/O ports: 37 Timebase timer (WDT): 21-bit × 1ch. Interval timer: 8-bit × 2ch. (can operate as 16-bit × 1ch.) PWM timer: 8-bit × 2ch. Stepping motor control: 8-bit PWM timer × 2ch. A/D converter: 8-bit × 2ch. LCD controller/driver: 68 elements, 2 to 4 common, 10 to 17 segments 17×4 -bit LCD display RAM Low-voltage detection reset External voltage watch interrupt
MB89945		48P	_	
MB89P945		48P	_	
MB89PV940		_	48C	Interrupts: 5 internal, 3 external Low-power consumption (standby functions) modes: Sleep, stop

8-bit Proprietary F²MC-8L Family



MB89180 Series

Standard products (built-in LCD controller/driver)

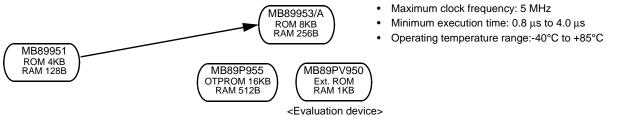


Part number	Operating	Package			Functions
Fart number	power supply voltage (V)	LQFP	QFP	MQFP	Functions
MB89181		64P	64P	-	I/O ports: 43 Timebase timer (WDT): 21-bit × 1ch.
MB89182		64P	64P	-	Timer/counter:8-bit×2ch (can operate as 16-bit×1ch.) LCD controller/driver: 128 elements, 2 to 4 common,
MB89183	+2.2 to +6.0	64P	64P	_	8 to 32 segments, 3 bias power terminal, 16 × 8-bit LCD display RAM SIO: 8-bit × 1ch. Clock prescaler: 15-bit Remote control carrier generator Buzzer output Interrupts: 4 internal, 12 external Low-power consumption (standby functions) modes: Sleep, watch, stop, sub
MB89184		64P	64P	_	
MB89185		64P	64P	_	
MB89P185	+2.7 to +6.0	64P	64P	_	
MB89PV180		_	_	64C	

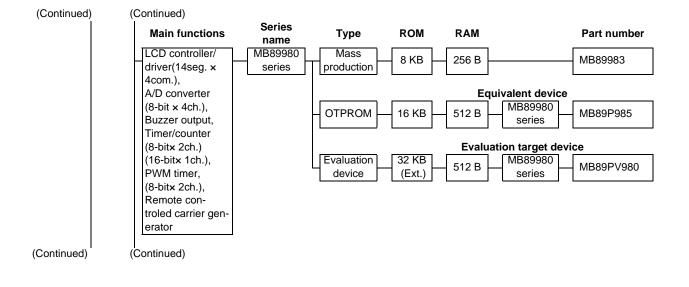
Packages: P - plastic, C - ceramic

MB89950 Series

Standard products (built-in LCD controller/driver)

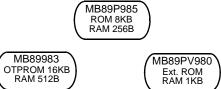


Part number	Operating power supply voltage (V)	Package		Functions
		LQFP	MQFP	runctions
MB89951	+2.2 to +6.0	64P	-	I/O ports: 33 Timebase timer (WDT): 21-bit × 1ch. PWM timer: 8-bit × 1ch. PWC timer: 8-bit × 1ch.
MB89953		64P	_	
MB89953A		64P	_	LCD controller/driver:168 elements, 2 to 4 common, 20 to 42 segments, 4 bias power terminal, 21 × 8-bit LCD display RAM
MB89P955	+2.7 to +6.0	64P	_	SIO: 8-bit × 1ch. UART: 8-bit × 1ch.
MB89PV950		_	64C	Interrupts: 4 internal, 2 external Low-power consumption (standby functions) modes:Sleep, stop



MB89980 Series

Standard products (built-in LCD controller/driver)



• Maximum clock frequency: 4.2 MHz (32.768 kHz)

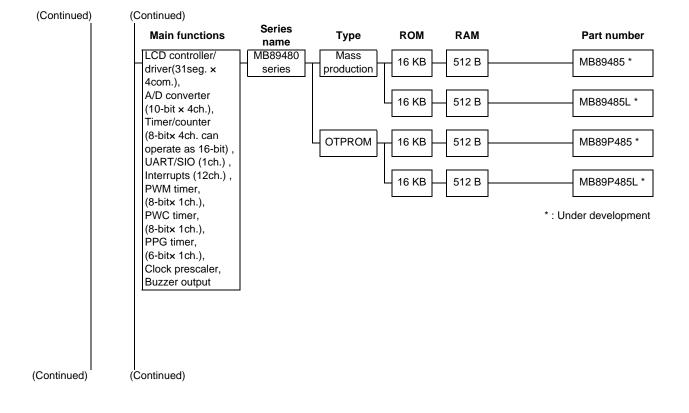
- Minimum execution time: 0.95 μs
- Operating temperature range: 40°C to +85 °C

Dort number	Operating		kage	Functions
Part number	Part number power supply voltage * (V)	LQFP	MQFP	Functions
MB89983	+2.2 to +6.0	64P	_	I/O ports: 47 Timebase timer (WDT): 21-bit × 1ch. Timer/counter: 8-bit × 2ch.(can operate as 16-bit × 1ch.)
MB89P985		64P	64P –	PWM timer: 8-bit × 2ch. Buzzer output Remote controled carrier generator LCD controller/driver:56 elements, 2 to 4 common, 4 to 14segments
MB89PV980	+2.7 to +6.0	_	64C	7 × 8-bit LCD display RAM Interrupts: 12 external Low-power consumption (standby functions) modes:Sleep, watch, stop, sub

<Evaluation device>

*: A/D = 3.5V to 6.0V

Packages: P - plastic, C - ceramic



MB89480 Series

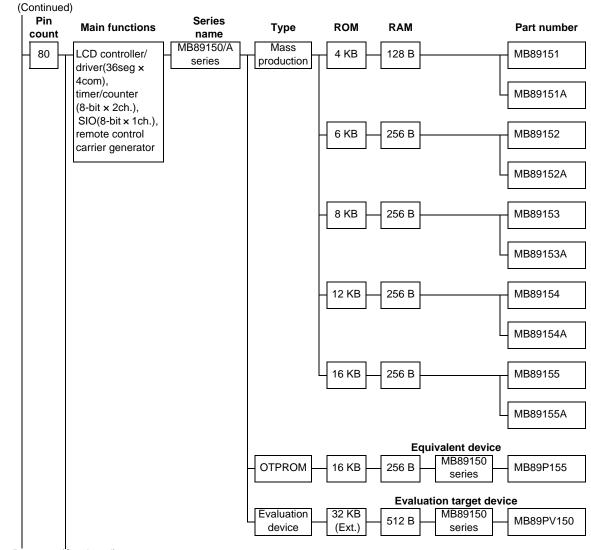
Standard products (built-in LCD controller/driver)



- Maximum clock frequency: 12.5 MHz (32.768 kHz)
- Minimum execution time: 0.32 µs (61 µs)
- Operating temperature range: 40°C to +85 °C

	Operating power	Pa	ckage		
Part number	supply voltage (V)	LQFP	SH-DIP	MQFP	Functions
⊚MB89485L	+2.2 to +3.6		64P	_	I/O ports: 42 LCD controller/driver: 124 elements, 2 to 4 common, 8 to 31 segments,4 bias power supplies,
⊚MB89485	+2.2 to +5.5	64P	64P	_	31×4 -bit LCD display RAM Selectable as a mask option A/D converter: 10-bit × 4ch.
⊚MB89P485L	+2.7 to +3.6	(0.65 mm pitch)	64P	_	Timer/counter: 8-bit \times 4ch.(16-bit \times 2ch.) Timebase timer (WDT): 21-bit \times 1ch. PWM timer: 8-bit \times 1ch. PWC timer: 8-bit \times 1ch.
⊚MB89P485	+3.5 to +5.5		64P	_	PPG timer: 6-bit × 1ch. UART/SIO: 1ch. Interrupts: 8ch. (Level) +4ch. (edges)
MB89PV480	+2.7 to +5.5	_	64C	64C	Clock prescaler Buzzer output Low-power consumption (standby functions) modes:Sleep, stop, sub, watch

Packages: P - plastic, C - ceramic

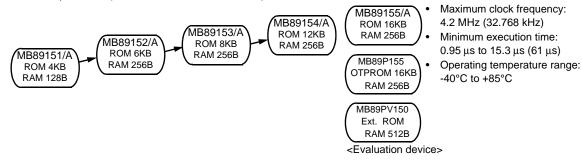


(Continued)

(Continued)

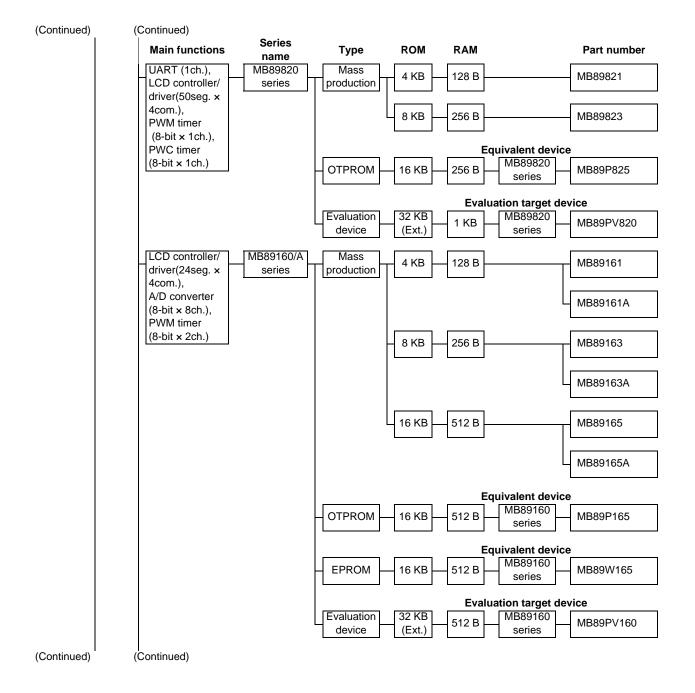
MB89150/150A Series

Standard products (built-in LCD controller/driver)



Part number	Operating power supply voltage		Package)	Functions
Fait number	(V)	LQFP	QFP	MQFP	Functions
MB89151		80P	80P	-	
MB89151A		80P	80P	_	I/O ports: 43
MB89152		80P	80P	_	Timebase timer (WDT): 21-bit \times 1ch. Timer/counter: 8-bit \times 2ch.(can operate as 16-bit \times 1ch.)
MB89152A		80P	80P	-	Buzzer output LCD controller/driver:
MB89153	+2.2 to +6.0	80P	80P	-	144 elements, 2 to 4 common, 20 to 36 segments,
MB89153A	+2.2 10 +0.0	80P	80P	_	4 bias power supplies, 18 × 8-bit LCD display RAM
MB89154		80P	80P	_	Booster circuit (MB89151A/152A/153A/154A/155A) No booster circuit (MB89151/152/153/154/PV150,
MB89154A		80P	80P	_	Selectable as a mask option on the MB89P155) SIO: 8 bit \times 1ch.
MB89155		80P	80P	_	Remote control carrier generator Clock prescaler: 15-bit
MB89155A		80P	80P	-	Interrupts: 4 internal, 12 external Low-power consumption (standby functions) modes:
MB89P155	+2.7 to +6.0	80P	80P	-	Sleep, watch, stop, sub
MB89PV150	+2.7 (0 +0.0	_	_	80C	

Packages: P - plastic, C - ceramic



Maximum clock frequency: 5 MHz

Minimum execution time: 0.8 µs

Operating temperature range:

-40°C to +85°C

MB89820 Series

Standard products (LCD controller/driver, built-in UART)





<Evaluation device>

•

٠

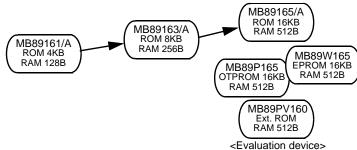
٠

Part number	Operating power supply	Pac	kage	Functions
Fait number	voltage (V)			Functions
MB89821	+2.2 to +6.0	80P	_	I/O ports: 32 Timebase timer (WDT): 20-bit \times 1ch.
MB89823	12.2 10 10.0	80P	_	PWM timer: 8-bit × 1ch. PWC timer: 8-bit × 1ch. LCD controller/driver:200 elements, 2 to 4 common, 34 to 50 segments,
MB89P825	+2.7 to +6.0	80P	_	3 bias power supplies, 8-bit×25 LCD display RAM SIO: 8-bit × 1ch. UART: 5-, 7-, 9-bit × 1ch.
MB89PV820	12.7 10 10.0	-	80C	Interrupts: 5 internal, 2 external Low-power consumption (standby functions) modes: Sleep, stop

Packages: P - plastic, C - ceramic

MB89160/160A Series

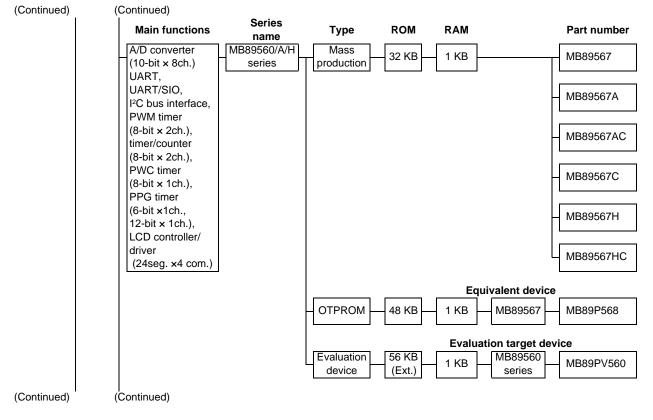
Standard products (LCD controller/driver, built-in A/D converter)



- Maximum clock frequency:4.2 MHz (32.768 kHz)
- Minimum execution time:0.95 μs to 15.3 μs (61 μs)
- Operating temperature range:-40°C to +85°C

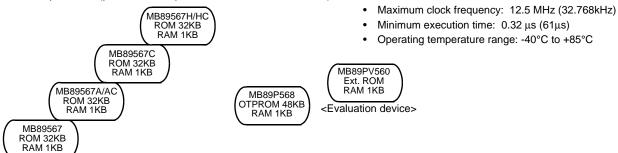
Part number	Operating power supply		Package QFP LQFP MQFP		Functions
i art number	voltage [*] (V)	QFP			T unctions
MB89161		80P	80P	_	I/O ports: Max. 54(depends on the number of segments option) Timebase timer (WDT): 21-bit \times 1ch.
MB89161A		80P	80P	_	Timer/counter: 8-bit \times 2ch.(can operate as 16-bit \times 1ch. event) PWM timer: 8-bit \times 2ch.
MB89163	+2.2 to +6.0	80P	80P	_	A/D converter: 8-bit × 8ch. LCD controller/driver:96 elements, 2 to 4 common,
MB89163A	+2.2 10 +0.0	80P	80P	_	8 to 24 segments, 4 bias power supplies, 8-bit × 12 LCD display RAM,
MB89165		80P	80P	_	Booster circuit (MB89161A/163A/165A) No booster circuit (MB89161/163/165/PV160)
MB89165A		80P	80P	_	(Selectable as a mask option on the MB89P165 and MB89W165) SIO: 8-bit × 1ch.
MB89P165		80P	80P	_	Clock prescaler: 15-bit Remote control carrier generator
MB89W165	+2.7 to +6.0	80C	-	_	Buzzer output (7 sources) Interrupts: 7 internal, 12 external
MB89PV160		_	_	80C	Low-power consumption (standby functions) modes: Sleep, watch, stop, sub

*: A/D = 3.5V to 6.0V Packages: P - plastic, C - ceramic



MB89560/560A/560H Series

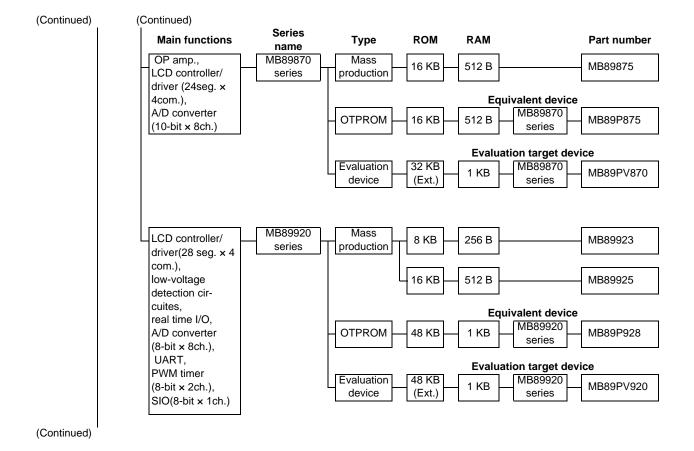
Standard products (personal computer, microwave ovens, etc.)



F²MC-8LFamily

	Omeration		Pac	kage		
Part number	Operating power supply voltage (V)	QFP	LQFP (0.5 mm, □12 × 12 mm)	LQFP (0.65 mm, □14 × 14 mm)	MQFP	Functions
MB89567	+2.2 to +3.6	80P	80P	80P	-	I/O ports: 50 Timebase timer (WDT): 21-bit × 1ch. Timer/counter: 8-bit × 2ch. (can operate as 16-bit)
MB89567A	12.2 to 15.5	80P	80P	80P	-	PWM timer: 8-bit × 2ch. PWC timer: 8-bit × 1ch.
MB89567AC	+2.2 to +5.5	80P	80P	-	PPG timer: 6-bit \times 1ch. ,12-bit \times 1ch. A/D converter: 10-bit \times 8ch. I ² C bus interface (built into MB89567C/567HC/P568/PV560)	
MB89567C	+2.2 to +3.6	80P	80P	80P	-	UART: 6, 7, 8-bit × 1ch. SIO: 8-bit × 1 ch. UART/SIO: 1 ch.
MB89567H	+3.5 to +5.5	80P	80P	80P	-	LCD controller/driver:96 elements, 2 to 4 common, 8 to 24 segments, 42 + 9 bit I CD disclars DAM statis, dut
MB89567HC	+3.3 10 +5.5	80P	80P	80P	-	12 × 8-bit LCD display RAM, static, duty Booster circuit (Selected as an option)
MB89P568		80P	80P	80P	-	(MB89560/560A) No booster circuit (MB89560H)
MB89V560	+2.7 to +5.5	_	-	_	80C	Interrupts: 10 internal, 12 external Low-power consumption (standby functions) modes: Sleep, watch, stop, s


Packages:P - plastic, C - ceramic



MB89870 Series

MB89875 ROM 16KB RAM 512B

Standard products (LCD controller/driver, OP-AMP, built-in A/D converter)





- Maximum clock frequency:10 MHz (32.768 kHz) ٠
 - Minimum execution time: 0.4 µs to 6.4 µs (61 µs)
- Operating temperature range:-40°C to +85°C

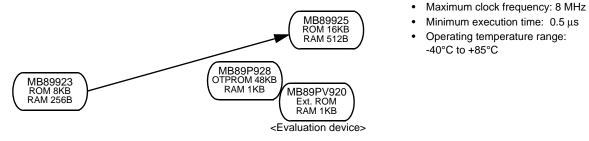
Part number	Operating	Package			Functions
Fait number	power supply voltage [*] (V)	LQFP	QFP	MQFP	Functions
MB89875	+2.2 to +6.0	80P	80P	_	I/O ports: 45 Timebase timer (WDT): 21-bit \times 1ch. Timer/counter: 8-bit \times 2ch. (16-bit \times 1ch.) PWM timer: 8-bit \times 1ch. A/D converter: 10-bit \times 8ch.
MB89P875	+2.7 to +6.0	80P	80P	_	LCD controller/driver:96 elements, 2 to 4 common, 16 to 24 segments, 4 bias power supplies, 8-bit × 12 LCD display RAM
MB89PV870		_	_	80C	SIO: 8-bit × 1ch. Clock prescaler: 15-bit Buzzer output Interrupts: 6 internal, 8 external Low-power consumption (standby functions) modes: Sleep, watch, stop, sub

: A/D = 3.5V to 6.0V Packages: P - plastic

C - ceramic

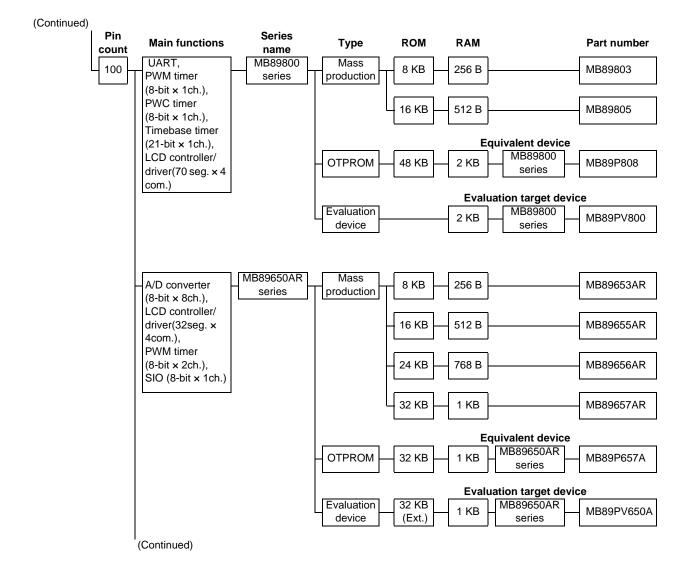
MB89920 Series

Standard products (LCD controller/driver, built-in A/D converter)



Dort number	Operating	Pac	kage	Francisco
Part number	Part number power supply voltage ⁺ (V) QF		MQFP	Functions
MB89923	+2.2 to +6.0	80P	_	I/O ports: 69 Timebase timer (WDT): 20-bit × 1ch. PWM timer: 8-bit × 2ch.
MB89925	+2.2 to +6.0	80P	_	A/D converter: 10-bit × 8ch. LCD controller/driver: 112 elements, 2 to 4 common, 16 to 28 segments, 3 bias power supplies,
MB89P928	+2.7 to +6.0	80P	_	8-bit × 14 LCD display RAM UART: 7 to 8-bit × 1ch. Low-voltage detection reset SIO: 8-bit × 1ch.
MB89PV920	+2.7 10 +0.0	_	80C	Buzzer output Interrupts: 10 internal, 4 external Low-power consumption (standby functions) modes: Sleep, stop

: A/D = 3.5V to 6.0V Packages: P - plastic C - ceramic



MB89800 Series

Standard products (LCD controller/driver)



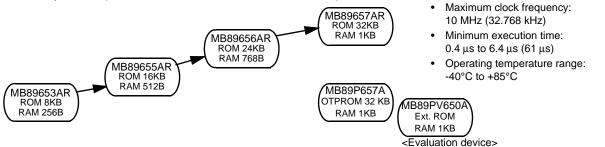
- Maximum clock frequency: 10 MHz
- Minimum execution time: 0.4 µs/5V
- Operating temperature range: -40°C to +85°C

Dort number	Operating	Package			Functions
Fart number	Part number power supply voltage (V)		QFP	MQFP	Functions
MB89803	+2.2 to +6.0	100P	100P	-	I/O ports: 32 Timebase timer (WDT): 21-bit \times 1ch.
MB89805	+2.2 (0 +6.0	100P	100P	_	PWM timer: 8-bit \times 1ch. PWC timer: 8-bit \times 1ch.
MB89P808		100P	100P	_	UART: 1ch. LCD controller/driver: 280 elements, 4 common,
MB89PV800	+2.7 to +6.0	_	_	100C	70 segments, 4-bit × 70 LCD display RAM Interrupts: 5 external Low-power consumption (standby functions) modes: Sleep, stop

Packages: P - plastic C - ceramic

MB89650AR Series

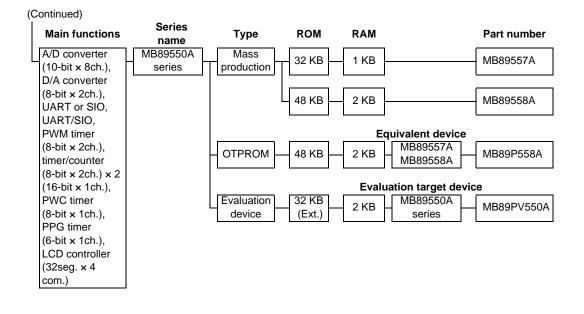
Standard products (LCD controller/driver, built-in A/D converter)



Part number	Operating power supply	Pac	kage	Functions			
1 411 11411501	voltage [*] (V)	QFP	MQFP				
MB89653AR		100P	_	I/O ports: 64 Timebase timer (WDT): 21-bit × 1ch. Timer/counter: 8-bit × 4ch. (16-bit × 2ch.)			
MB89655AR	+2.2 to +6.0	100P	-	PWM timer : 8-bit × 2ch. (4 outputs) A/D converter: 8-bit × 8ch. LCD controller/driver: 128 elements, 2 to 4 common,16 to 32 segments, 4 bias power supplies, 16 × 8-bit LCD display RAM			
MB89656AR		100P	_				
MB89657AR		100P	_	Booster circuit (selected as an option) (MB89653AR/655AR/656AR/657AR) No booster circuit (MB89P657A/PV650A)			
MB89P657A	+2.7 to +6.0		_	SIO: 8-bit × 1ch. Clock prescaler: 15-bit Buzzer output			
MB89PV650A	.2.1 10 10.0	-	100C	Interrupts: 8 internal, 16 external Low-power consumption (standby functions) modes:Sleep, watch, stop			

*: A/D = 3.5V to 6.0V

Packages: P - plastic, C - ceramic



MB89550A Series

Standard products (compact camera, etc.)



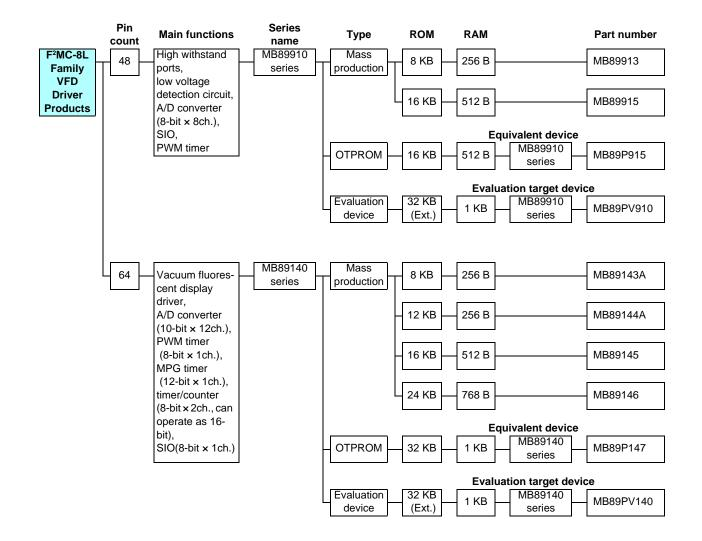


- Maximum clock frequency: 12.5 MHz (32.768kHz) ٠
- Minimum execution time: 0.32 µs (61µs)
- Operating temperature range: -40°C to +85°C ٠

Part number	Operating		Package	;	Franctions
Part number	power supply voltage (V)	LQFP	TQFP	MQFP	Functions
MB89557A	+2.2 to +3.6 ⁻¹ +2.2 to +5.5 ⁻²	100P	100P	_	I/O ports: 66 Timebase timer (WDT): 21-bit × 1ch. Timer/counter:8-bit×4ch.(16-bit × 2ch.),16-bit×1ch. PWM timer: 8-bit × 2ch. PWC timer: 8-bit × 1ch.
MB89558A		100P	100P	_	PPG timer: 6-bit × 1ch. A/D converter: 10-bit × 8ch. D/A converter: 8-bit × 2ch. LCD controller/driver: 128 elements, 2 to 4 common,
MB89P558A	+2.7 to +5.5	100P	100P	_	8 to 32 segments, 1/2, 1/3 bias power supplies, 32 × 4-bit LCD display RAM, booster circuit (selected as an option), static, duty
MB89PV550A		_	_	100C	UART/SIO: 8-bit × 2ch. Interrupts: 10 internal, 5 external Low-power consumption (standby functions) modes: Sleep, watch, sub

*1: Power supply for logic at Vcc1 *2: Power supply for I/O at Vcc2 Packages: P - plastic, C - ceramic

8-bit Proprietary F²MC-8L Family VFD Driver Products



F²MC-8L Family VFD Driver Products

MB89910 Series

Standard products (vacuum fluorescent display driver, compact 8-bit microcontroller)

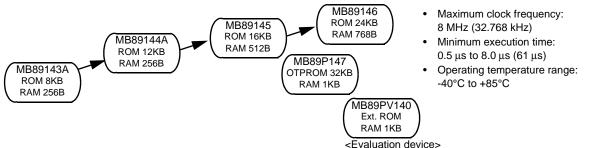


Part number	Operating power supply	I	Packag	e	Functions
Fait number	voltage (V)	SDIP	QFP	MDIP	i uncuons
MB89913		48P	48P	_	I/O ports: 39 High withstand voltage ports: 8 Timebase timer (WDT): 21-bit \times 1ch.
MB89915	+3.8 to +5.5	48P	48P	_	Timer/counter: 16-bit × 1ch. PWM timer: 8-bit × 1ch. A/D converter: 8-bit × 8ch.
MB89P915		48P	48P	_	SIO: 8-bit \times 1ch. Clock prescaler: 15-bit Low-voltage detection reset (selectable from 4.3V to 3.7V, 3.9V to 3.3V, or 3.6V to 3.0V)
MB89PV910	+4.5 to +5.5	_	_	64C	Interrupts: 6 internal, 2 external Low-power consumption (standby functions) modes: Sleep, watch, stop, sub

Packages: P - plastic, C - ceramic

MB89140 Series

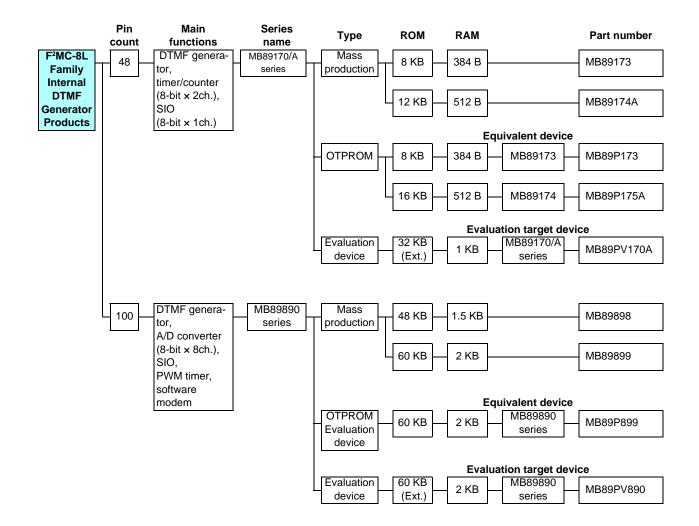
Standard products (vacuum fluorescent display driver, 10-bit A/D converter, built-in inverter macro)



Part number	Operating power supply voltage(V)	Package				Functions
Fait number		SDIP	QFP	MDIP	MQFP	
MB89143A	+4.0 to +6.0	64P	_	-	-	I/O ports: 55 High withstand voltage ports: 25
MB89144A		64P	-	-	-	Timebase timer (WDT): 21-bit × 1ch. Timer/counter: 8-bit × 2ch. (16-bit × 1ch.)
MB89145		64P	64P	_	-	PWM timer: 8-bit \times 1ch.(MB89143 except) MPG timer: 12-bit \times 1ch.(MB89143 except)
MB89146	*	64P	64P	_	-	A/D converter: 10 -bit \times 12ch.(MB89143: 8-bit \times 8ch.) SIO: 8-bit \times 1ch.
MB89P147	+2.7 to +6.0 *	64P	64P	-	-	Clock prescaler: 15-bit Buzzer output Interrupts: 10 internal, 2 external
MB89PV140		_	_	64C	64C	Low-power consumption (standby functions) modes: Sleep, watch, stop, sub

*: A/D = 3.5V to 6.0V

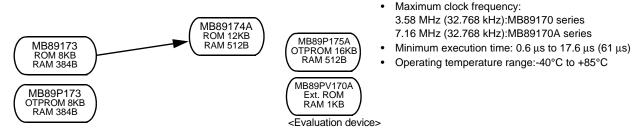
Packages: P - plastic, C - ceramic



F²MC-8L Family DTMF Generator Products

MB89170/170A Series

Standard products (built-in DTMF generator, low cost)



Part number	Operating power supply	Package		Functions	
i art number	voltage (V)	QFP	MQFP		
MB89173	+2.2 to +6.0	48P	-	I/O ports: 37 Timebase timer (WDT): 21-bit × 1ch.	
MB89174A	+2.2 10 +0.0	48P	_	Timer/counter: 8-bit \times 2ch. (can also operate as 16-bit \times 1ch.)	
MB89P173		48P	-	DTMF generator: All tone output for CCITT SIO: 8-bit \times 1ch.	
MB89P175A	+2.7 to +6.0	48P	-	Clock prescaler: 15-bit Interrupts: 4 internal,11 external	
MB89PV170A		_	48C	Low-power consumption (standby functions) modes:Sleep,watch,stop,sub	

Packages: P - plastic, C - ceramic

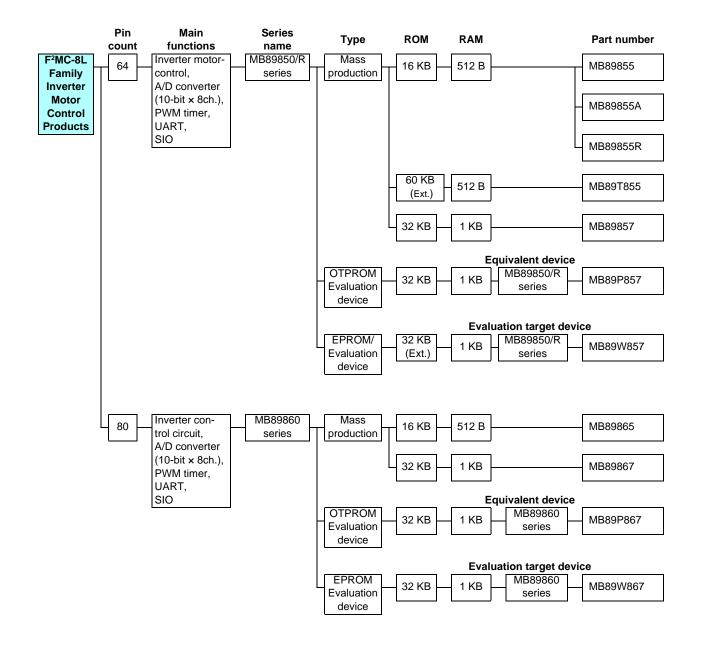
MB89890 Series

Standard products (DTMF generator, built-in MSK modem 100-pin) Maximum clock frequency: MB89899 • ROM 60KB 8 MHz (32.768 kHz) RAM 2KB • Minimum execution time: MB89898 0.5 µs to 8.0 µs (61 µs) ROM 48KB RAM 1.5KB Operating temperature range: MB89P899 OTPROM 60KB -20°C to +85°C RAM 2KB MB89PV890 Ext. ROM RAM 2KB <Evaluation device>

Part number	Operating	Package		Functions	
Fait number	power supply voltage *(V)	QFP	MQFP	runctions	
MB89898	+2.2 to +6.0	100P	_	I/O ports: 85 Timebase timer (WDT): 21-bit \times 1ch. Timer/counter: 8-bit \times 2ch. (can also operate as 16-bit \times 1ch.)	
MB89899	+2.2 10 +0.0	100P	_	PWM timer: 8-bit \times 1ch. A/D converter: 8-bit \times 8ch. DTMF generator: All tone output for CCITT	
MB89P899	+2.7 to +6.0	100P	_	 SIO: 8-bit × 1ch + serial with 1-byte buffer × 1ch. MSK software modem output: 1200, 2400bps MSK software modem timer: 1ch. (built-in noise reduction circuit) Clock prescaler: 15-bit 	
MB89PV890	+2.7 10 +0.0	_	100C	Buzzer output (7 tones) Interrupts: 9 internal, 16 external (4 × edge interrupts, 12 × level interrupts) Low-power consumption (standby functions) modes:Sleep,watch,stop	

*: A/D = 3.5V to 6.0V

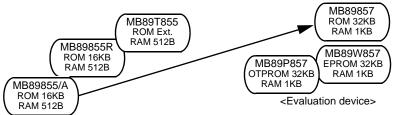
Packages: P - plastic, C - ceramic



F²MC-8L Family Inverter Motor Control Products

MB89850/850R Series

ASMC (1) (inverter motor control, built-in high-speed pulse output)



- Maximum clock frequency: 10 MHz
- Minimum execution time: 0.4 µs • Operating temperature range:
- -40°C to +85°C

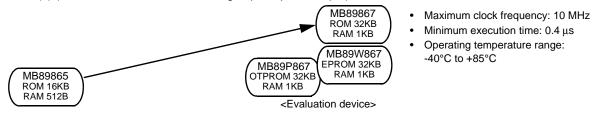
Dont number	Operating	Package		Functions			
Part number	power supply voltage (V)	SH-DIP	QFP	Functions			
MB89855		64P	-	I/O ports: 53			
MB89855A	+2.7 to +6.0 *1	64P	64P	Timebase timer (WDT): 20-bit \times 1 ch. PWM timer:8-bit \times 2 ch. (with reload timer function) Timer unit:			
MB89855R		64P	64P	10-bit up/down count timer \times 1 ch., output compare register \times 4 ch.(with buffer) (0.4µs min resolution), real time waveform output pins \times 7 ch.			
MB89T855	+2.7 to +5.5 *2	64P	-	Deadtime timer: 4-bit load timers × 3ch. (non-overlap 3-phase waveform output for timer unit output), includes a function to disable output on detection of over-cur-			
MB89857	+2.7 to +6.0 *1	64P	-	rent (edge or level input) A/D converter: 10-bit × 8 ch.			
MB89P857	+2.7 to +5.5 *2	64P	64P	SIO: 8-bit × 1ch. UART: 8-bit × 1 ch. Interrupts: 9 internal, 4 external			
MB89W857	+2.7 10 +3.3 -	64C	64C	Low-power consumption (standby functions) modes: Sleep, stop			

*1 : A/D = 3.5 V to 6.0 V *2 : A/D = 3.5 V to 5.5 V

Package: P - plastic, C - ceramic

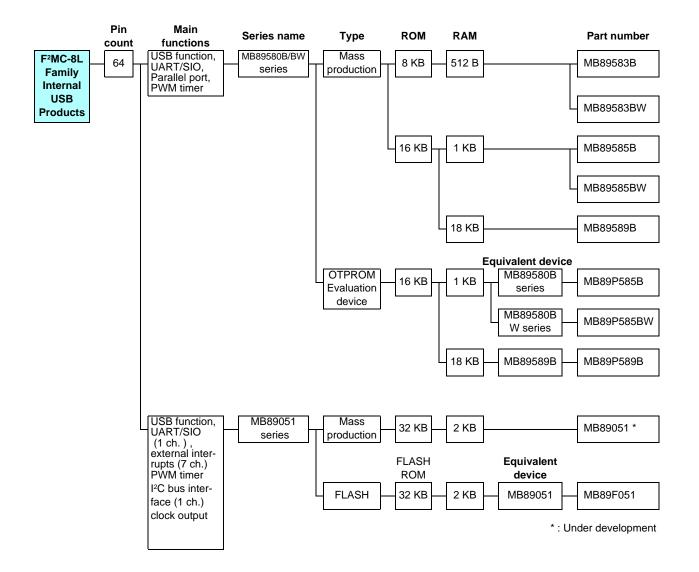
MB89860 Series

ASMC (1) (inverter motor control, built-in high-speed pulse output)



Part number	Operating power supply voltage	Package	Functions				
Fait number	(V)	QFP	i unctions				
MB89865	12 7 to 16 0 *1	80P	I/O ports:68 Timebase timer (WDT): 20-bit × 1ch. PWM timer: 8-bit × 2ch. (with reload timer function)				
MB89867	+2.7 to +6.0 *1	80P	 Timer unit:10-bit up/down count timer × 1ch., output compare registers × 4 (with buffer), (0.4μs min. resolution), real time waveform output pins × 7ch. Deadtime timer:4-bit load timers × 3ch. (non-overlap 3-phase waveform output 				
MB89P867		80P	for AC inverter motor control.), includes a function to disable output on detection of over-current (edge or level input) A/D converter: 10-bit × 8ch.				
MB89W867	+2.7 to +5.5 *2	80C	SIO: 8-bit × 1ch. UART: 8-bit × 1ch. Interrupts: 9 internal, 4 external Low-power consumption (standby functions) modes:Sleep, stop				

*1 : A/D = 3.5 V to 6.0 V *2 : A/D = 3.5 V to 5.5 V Package: P - plastic, C - ceramic

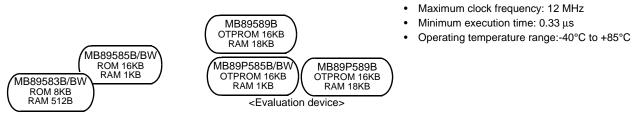


F²MC-8LFamily

F²MC-8L Family Internal USB Products

MB89580B/580BW Series

Standard products (Internal USB function)



	Operating	Package		
Part number	power supply voltage (V)	LQFP (0.5 mm pitch)	LQFP (0.65 mm pitch)	Functions
MB89583B		64P	-	1/0 month 52
MB89583BW		64P	_	I/O ports : 53 Timebase timer : 21-bit × 1ch.
MB89585B		64P	_	PWM timer : 8-bit \times 2ch. (also used as PPG timer \times 1ch.) USB function
MB89585BW	+3.0 to +5.5	64P	_	UART/SIO : 1ch. Parallel port
MB89589B	+3.0 10 +3.3	_	64P	State of terminal RPVP(D+) and RPVM(D–) until starting USB connection :
MB89P585B		64P	_	High-Z:MB89593B/595B/P595B Low-level output::MB89593BW/595BW/P595BW
MB89P585BW		64P	_	Interrupts : 8 external Low-power consumption (standby functions) modes : Sleep, stop
MB89P589B		_	64P	

Package : P - plastic

MB89051 Series

Standard products (Internal USB function)



Dentaria	Operating power supply voltage (V)	Package	F ound to a s
Part number		LQFP	Functions
⊚MB89051	+3.0 to +5.5	64P	I/O ports: 41 USB function (endpoint : 4) Timebase timer : 21-bit × 1 ch. PWM timer : 8-bit × 2 ch. UART/SIO : 1 ch.
⊚MB89F051	- +3.0 to +5.5	64P	Interrupts: 7 external I ² C bus interface (1 ch.) Clock output : 6 MHz, 12 MHz Low-power consumption (standby functions) modes: Sleep, stop

Package: P - plastic

 \odot : Under development

Environment Development Features

(1) Development efficiency enhancement

- Provides integrated total environment SOFTUNE V3 Workbench (Manager + Debugger)
 SOFTUNE V3 Workbench (Manager + Debugger) integrates language tools and debugger tools, further facilitating the repeated process of coding, compiling and debugging.
- High programming efficiency
 C compiler support
 Structured assembly language support
- High programming development efficiency Provides C library Supports C language and assembly source debugging function
- Easy operation by multi windows
 SOFTUNE V3 Workbench (manager + debugger)
 SOFTUNE V3 C checker
 SOFTUNE V3 C analyzer

(2) Efficient system development tools

- Provides realtime debugging using real target board
 Evaluation tool + SOFTUNE V3 Workbench emulator debugger
- · Provides software debugging without target board

(3) Total development environment

- Personal computer (IBM-PC)
- ICE tool (MB2140A series, personal emulator)

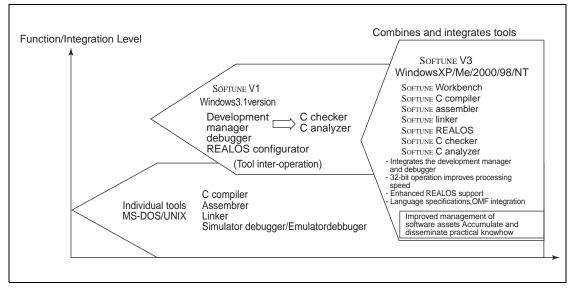
(4) Conformity with standards

Improves versatility and portability of software resources

- C language: Conforms to ANSI standard
- C library: Conforms to ANSI standard

SOFTUNE V3

1. The SOFTUNE Integrated Development Environment



2. SOFTUNE V3 Features and Structure

Workbench integrated project manager and two debugger modules

Errors can be corrected on the "fly", as they are discovered, and the resulting code can be debugged on the spot. A variety of tools to support C-language coding are available

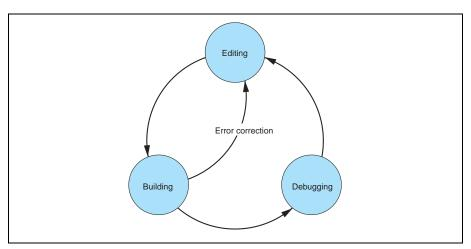
"C Checker" confirms code operation and "C Analyzer" analyzes the code's structure.

(1) Removing the Annoying Settings which are Part of Program Development

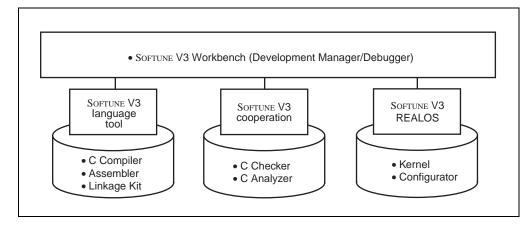
Developing programs for different systems requires the programmer to edit source code, perform actual builds and confirm program operations (debug). Finally, the programmer returns to the editing process to incorporate necessary changes, as indicated by debugging results.

SOFTUNE V3 is an integrated developing environment which is designed to perform such repetitive processes smoothly and efficiently. It is the third generation of SOFTUNE, which has evolved to meet various needs of our customers.

(2) Program Flow



(3) Structure of SOFTUNE V3

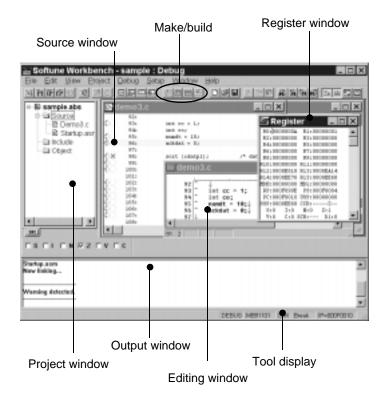


(4) Environment with SOFTUNE V3

The Efficient and Easy-to-Use Integrated Developing Environment.

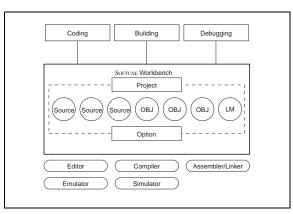
Program development requires repeated editing, make/build, and debugging operations. Performing these functions smoothly and effectively contributes to improved efficiency.

The SOFTUNE V3 integrated developing system is designed to meet program developers' numerous demands, while ensuring ease of use.



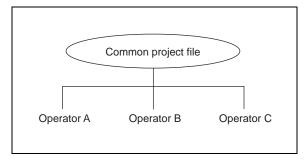
3. Manager Functions

Software programming proceeds according to the "project file", which contains all the information needed for program development.



(1) Effective Project Usage

Whether working alone on several projects simultaneously or developing a project as a group, project files can be used to create a simple developing environment.



(2) Extremely Easy to Use

• Built-in Editor

The built-in editor comes complete with many useful functions, such as visual keyword emphasis and auto-indent.

- Error Jump and On-line Help
- Errors that occur during builds are displayed in the output window at the bottom of the screen. To make a "Tag-jump" Double-click Mouse.Once on the error press "F1 key" for a more detailed error display.
- Cooperation with Commercially Available Editors

Edit window Detailed help F1 key Compile error

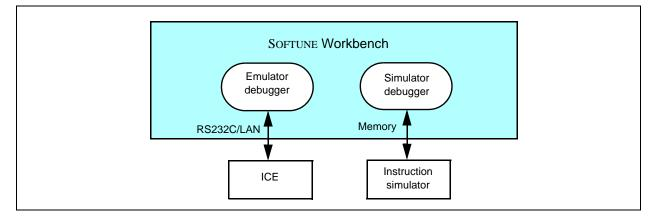
To meet developers' requests to use editors to which they are accustomed, SOFTUNE can be configured to use the following commercially available editors:(Codewright32, TextPAD32 and others)

(3) Customizable Environment

When sharing files, cooperation with source generation management tools is assured, and file type conversion tools are called up, so that each person can operate in his or her own customized developing environment.

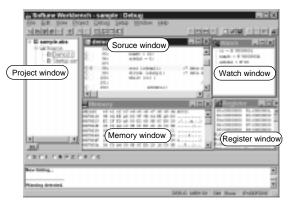
4. Debugger Function

SOFTUNE Workbench supports two debuggers that are needed at various stages of development. The appropriate debugger environment can be selected to match the situation.



(1) Easy-to see Screen Information

The user can freely change the screen layout by selecting the necessary windows. In addition, the displayed information can be selected to provide only the infomation that is necessary.



(2) Simple Environment Setting

- Debugging Environment: Setup "Wizard"
 - The setup "wizard" supports the selection of communication lines with emulation pods and boards, as well as window settings.
- MCU Operating Environment

The so-called "CPU information file," which contains the information required to support all MCUs, is provided as standard. Necessary information such as I/O port locations, ROM/RAM capacity and initial addresses can be set automatically.

• Saving and Restoring the Debugging Environment

Previous debugging environment specification, such as window locations, breakpoint settings, and memory mapping information, are saved, so that these settings are restored the next time the program is initiated.

5. Cooperation

In cooperation with SOFTUNE Workbench, the following SOFTUNE components help improve the quality of C-language programming, which greatly increases reviewing and documentation efficiency.

1)SOFTUNE V3 C Checker

Designed to meet the following requests from beginners through to advanced users:

- · Eliminate all coding mistakes.
- · Review programs quickly and efficiently.
- Enable even C-language beginners to create quality code.
- Maximize coding skills.
- Use software assets on Fujitsu CPUs.

The SOFTUNE C Checker checks code for maintainability, methods of expanding specifications and transportability; indicates areas where quality and performance could be improved, and reports these results to the user. The user can then review the C-language code.

(1) Outline

Recently software for embedded microcontrollers has been developed in the C language. However, it is difficult to understand the message output from a compiler unless the language specifications are well known. This development support tool checks C-source programs to display and print advice for better quality and performance. It also has a facility for selecting necessary advice carefully.

(2) Features

- Outputs advised to be suitable for these objectives: Portability, coding errorperformance, porting to Fujitsu CPU's.
- Allows customization according to the programmers level.
- Works with C compilers (fcc911/fcc911s, cc907/fcc907s, fcc896s) for Fujitsu microcontrollers (FR family, F²MC-16 family, and F²MC-8L family).
- Provides easy operation and simple display over a GUI.

(3) Advising Function

The following pieces of advice are given. "Reason of check", "Example of program", "Suggestion of correction", and "One-point advice" are displayed and explained for each check item.

Portability

This tool makes a close check on the items "processing-definded operation" and "undefined operation" which can be problems in portability within the ANSI standard.

It also gives an explanation of the operation of C compilers (Fcc911, Fcc907 and Fcc896) for Fujitsu microcontrollers.

For example, the tool gives the user proper advice on many problems (such as a data type acceptable to a structure, code, and its arrangement) at the time of porting.

· Coding error

This tool indicates the items which are not wrong in the language specifications but may cause an error and the items which are logically inconsistent.

For example, the equivalent expression "if (a==0)" in the if statement is likely to be typed as the assignment expression "if (a=0)" by mistake. Most compilers cannot detect such an error.

Performance

This tool indicates the items generally providing better performance and the items essential and effective for the FR family, F²MC-16 family and F²MC-8L family.

Stress is especially, put on the detection of object size reduction which can be a problem in software for embedded microcontrollers.

For example, if a function return value is structure of the double type, an area is reserved for the return value and an object which is to be transferred to the area is output.

This tool advises the user to transfer the function return value by a pointer and largely reduce the object size.

Porting to Fujitsu CPU

This tool advises the user what to consider in porting exsting software from other makers' CPU to Fujitsu CPU in the FR family, F²MC-16 family and F²MC-8L family.

For example, in porting software resources created for the F^2MC-16 family to the FR family, this tool advises the user to delete the expansion specifications (__far, __near, and __direct etc.) inherent to the F^2MC-16 family.

•Indicated messages output

· · · · · · · · · · · · · · · · · · ·	1	
Terrer Version Version Read (see a Version Version Ve	and a state of the	
Coulor to Au By I Friedda IV Woldael Faelaell Youngk Hendred		

Contract Descent of the second second

· Quality-related massages listed

• Coding error indicated and advice displayed



• Advice of porting to Fujitsu C compilers displayed



n Git fantont Geles om			_	240 2444 98002 to W8807	
duality-related men	1990419	1.0	200.0	ABOOT IS ANODAL	
	nd temages an ankälle			The initial values for the "W" should are been strong much the evolution of the land are "We are a strong of the strong term of the land are the strong of the Area results "W" area to area.	1
	for family a second second			And through the characterized when	
	Fample-stated restriction	stating function a		In the second second second second second	
	Conference and a second		1	Wort Wallshop and a state state of the	
free-balance in the later.	Type of each managem			The antidenet static function NDP is destanted. The abstraction is not appreciated as the antionnal	
101/1008.1-0094	Function and an inclusion of the		1	derignation. Modified by exitigite "cared" modifiers.	
Loss (MEE, in (MEE),	Dates of the low super-			Multiple in matchs which wonders. The lass-fident lass which is constructed as methods	
Energiel International Academic Sciences	Preprocessor whited messages	- L'	-	to always care resulted. Degine worth at an al-	
Exc. Mill. Ltd. Milli	Messages states to specifie all he replementation deteriors.	1	825	The type defined type obtaining another designation to avoid y or an avoid to define the design of the design of the defined of the design of	
has been a reader	Deliver-perior while record		62	Contrast compaction and the second second	
Non-TREEL-TREE	Manager executive composition reproduction () entropy to for Philad	6) 13	11	The sharehold is not in the disclosure of powers found	
Free Addition in Addition	Measure stately and rates		No.	"NE No nan Kolanzi'n tra denny uspanaet konte- tia fiel boa. "Na niez of the array is 2	
Excerning scholars	Myster-steel transpo			the character is with the proving sector by:	
		-	64	The value is not in the suit costable "3.2 before other	
STREET, STREET, STREET,	INCOME.			Open Will which are also designs.	

2) SOFTUNE V3 C Analyzer

Designed to meet the following user situations:

- One wishes to examine a program's structure or processing, but the programmer is absent or documentation is unavailable.
- During program development, one wishes to create a structural program while taking into account structure and processing.
- One wishes to examine the range of effects caused by program modification.
- One wishes to create a program's internal documentation.
- One wishes to explore the possibilities of a more efficient program.

The structure and usage of data in a C-language source program are displayed visually, and the internal data structure, functional tree, stack usage and other infomation can be acquired and stored in a file.

(1) Outline

Recent software (ROM) for embedded microcontrollers is increasingly extending its development scale. This situation is created from development by many programmers, diversion of exsting resources, and use of package programs. This development support tool statically analyzes the C-source program to visually display and print the function-to-function structure, reference data, and statistical data. In addition to generating the information required for design and maintenance, the development support tool also provides functions for development aimed at embedded applications. These functions (maximum stack size calculation) are specific to the C compilers (fcc911s, fcc907s, fcc896s) used for Fujitsu microcontrollers (FR family, F²MC-16 family, and F²MC-8L family).

(2) Features

- Displays and prints the function-to-function structure, reference data, and statistical data.
- Supports the embedded capability of C compilers (fcc911/fcc911s, cc907/fcc907s, and fcc 896s)for Fujitsu microcontrollers (FR family, F²MC-16 family and F²MC-8L family).
- Provides easy operation and simple display over a GUI.

(3) Explanation of Features

The following data is enabled for development, maintenance, and higher porting efficiency.

Graphic flow

This feature displays the "call" function in the block structure way. It also allows the display of the entire function and calls from any function and the retrieval of functions.

· Logic flow

This feature visually displays the internal structure of the C-source program.

For example, it shapes the control structure of for and switch statements and structure declarations. A jump feature for retrieval by functions, variable, tag, and macro names is also provided.

· Displaying statistical data

This feature displays the complexity and line count of a programs every function, the source of destination function name, and the count of appearances of **if**, **for** and **asm** statements, etc.

• Displaying argument data

This feature displays data about the function-called file name and line number, the return value of the declared function, and the type of argument. It also checks the adjustability of dummy arguments with actual arguments.

Displaying cross-reference data

This feature displays functions, variables, tag and macro declarations in its function and its line number.

Displaying global data

This feature displays the functions using global variables. It also detects unused global variables.

Program checking

This feature checks and displays the adjustability of dummy arguments with actual arguments.

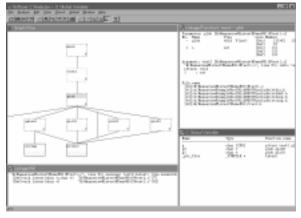
· Calculating the maximum amount of stacks used

This feature calculates and displays the amount of stacks used in the entire function, as well as in any other functions. This calculation is made on the basis of the output of C compilers (fcc911/fcc911s, fcc907/fcc907s, and fcc896s) for Fujitsu microcontrollers (FR family, F²MC-16 family and F²MC-8L family).

•Displaying graphic flow



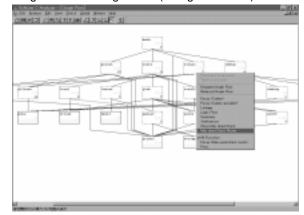
• Displaying logic flow (focus), argument and global data



• Displaying logic flow, statistical and cross-reference data



• Displays stack use volume (green numbers) and largest stack configuration (orange numbers)



SOFTUNE V3 Support Software Product List (F²MC-8L Family)

	Software	Part number *1	Remarks	
PackProducts	SOFTUNE V3 Professional Pack	SP3603Z008-P01	Softune V3 workbench Softune V3 C compiler Softune V3 assembler pack Softune V3 analyser Softune V3 checker	
Individual Products	SOFTUNE V3 workbench	SP3603W008-P01	Integrated Manager, Simulator debugger and Emulator debugger functions	
Prod	SOFTUNE V3 C compiler	SP3603C008-P01	ANSI standard conforming	
ual I	SOFTUNE V3 assembler pack	SP3603K008-P01	Assembler, linker, librarian, Object format converter	
divid	SOFTUNE V3 analyzer	SP3691X008-P01	For the FR, F ² MC-16, and F ² MC-8L	
Ē	SOFTUNE V3 C checker	SP3691Y008-P01	For the FR, F ² MC-16, and F ² MC-8L	
Con	npatible emulator hardware (ICE)	MB2140 series - MB2141A/B - MB2144-505/508	_	
ers *2	Operating machine	FMV and similar IBM compatibles	-	
Personal computers	Operating OS WindowsMe Windows2000 Windows98 WindowsNT4.0		_	
Ре	Media	CD-ROM *3	-	

*1: The product code suffix (Pxx) indicates the number of licenses.

*2: Pentium or higher CPU recommended. 64MB or more memory recommended. 180MB of a disk capacity is required. The part number is an ordered number of the newest version.

*3: An electronic manual (PDF format) is provided with each product (Japanese and English).

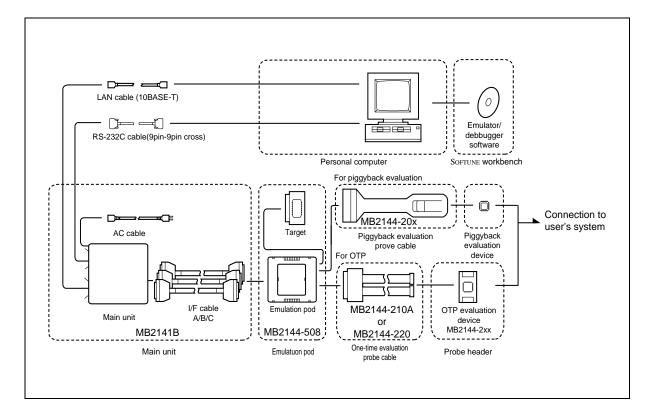
Printed manuals are sold separately. Licensing of each product is available in a number of forms (3, 5 or 10 copies).

Support Hardware and F²MC-8L Family Evaluation Tools

MB2140 Series

- Microcontroller operating voltage : +2.7V to +5.5V The range (Max. and Min.) of Microcontroller operating voltage and operating freqency depend on each Microcontroller. See the document including Data Sheet and check the range of Microcontroller operating voltage and operating freqency.
- Supports debugging of source level (in assembly, C languages, a mixed indicaton)
- Simplified GUI operation using pull-down menu and buttons
- On-The-FLY function (commands can be run during microcontroller execution and reference memory)
- Powerful real time trace function
- Displays source codes, variables, register, memory and trace on multi windows
- Event trigger allows a wide range of conditions to be specified (x 8)
- Sequential control in 8 conditions and 8 levels
- Performance measurement function (measurement of execution speed between two points, iteration count measurement)
- Co coverage measurement function (program execution coverage rate measurement)
- Host I/F (standard accessories) : RS-232C (max 115 Kbps), LAN (10BASE-T)

System configuration



System Overview



F²MC-8LFamily Support tools

Name	Part number	Remarks				
Main unit	MB2141B	For the F ² MC-8L family Power supply voltage : 100 V or 200 V. Host I/F : RS-232C(115 Kbps)) , LAN (10BASE-T) Dimensions : W210 × D297 × H77 mm Weight : 2.9 kg Includes : manual				
Emulation pod *6	MB2144-508	For the F ² MC-8L family Dimensions :158mm(with) × 126mm(depth) × 38mm(height), Weight : 0.5kg Includes : simple target (MB89T625), manual				
	MB2144-201	For DIP-28, piggyback/evaluation package: MDIP-64C-P02				
Piggyback/evalua- tion (PV) probe	MB2144-202	For LCC-32 rectangular, piggyback/evaluation package: MQP-64C-P01, MQP-80C-P01, MQP-100C-P02				
cable	MB2144-203	For LCC-32 square, piggyback/evaluation package: MQP-48C-P01, MQP-100C-P02				
One-time evalua- tion probe cable	MB2144-210A or Use in conjunction with the probe header for each product type. MB2144-220					
	MB2144-211-01A *1	For the MB89860 series (QFP-80), standard options are mounted on MB89P867				
	MB2144-212-01A *3	For the MB89850 series (SH-DIP-64), standard options are mounted on MB89P857				
	MB2144-214-01A *2	For the MB89810A series (QFP-64), default options are mounted on MB89P817A				
	MB2144-215-01 *2	For the MB89660 series (QFP-64), default options are mounted on MB89P665				
One-time evalua-	MB2144-216-01 *3	For the MB89660 series (SH-DIP-64), default options are mounted on MB89P665				
tion probe header	MB2144-217-01 *4	For the MB89P585B (LQFP-64), default options are mounted on MB89P585B				
	MB2144-218-01 *5	For the MB89R905 (QFP-48) ,FPT-48P-M16 (0.8 mm pitch, □ 12 × 12 mm)				
	MB2144-224-01 *7	For the MB89P589B (LQFP-64), default options are mounted on MB89P589B				
	MB2144-225-01 *4	For the MB89P585BW (LQFP-64), default options are mounted on MB89P585BW				
	MB2144-226-01 *8	For the MB89R907A (QFP-48), FPT-48P-M13 (0.8 mm pitch, \Box 10 × 10 mm)				

*1: Includes one Q-pack for QFP-80 (model: TQPACK080RA: made by Tokyo Eletech Ltd.)

Note : Care is required in printed circuit board pattern design because the position of the board connector part (the flat section at the pin tips) of the Q-pack differs from the mass production product package (the Q-pack pins are shifted a few millimeters inwards).

Includes one Q-socket for QFP-80 (model : TQSOCKET080RAG: made by Tokyo Eletech Ltd.)

- *2 : Includes one Q-pack for QFP-64 (model : TQPACK064RZ: made by Tokyo Eletech Ltd.)
 - Note : Care is required in printed circuit board pattern design because the position of the board connector part (the flat section at the pin tips) of the Q-pack differs from the mass production product package (the Q-pack pins are shifted a few millimeters inwards).

Includes one Q-socket for QFP-64 (model : TQSOCKET064RZG: made by Tokyo Eletech Ltd.)

- *3: Includes one IC socket for SH-DIP-64 (model: IC83-64075-GS4: made by Yamaichi Electronics Inc.)
- *4: Includes one Q-pack for LQFP-64 (model: TQPACK064SD: made by Tokyo Eletech Ltd.) Note: Care is required in printed circuit board pattern design because the size of the foot pattern of the Q-pack differs from the mass production product package (the Q-pack pins are shifted a few millimeters inwards). Includes one Q-socket for LQFP-64 (model: TQSOCKET064SDW: made by Tokyo Eletech Ltd.)
- *5: Includes one Q-pack for QFP-64 (model : TQPACK064SA : made by Tokyo Eletech Ltd.) Includes one Q-socket for QFP-64 (model : TQSOCKET064SAW : made by Tokyo Eletech Ltd.) Note : Care is required in printed circuit board pattern design because the size of the foot pattern of the Q-pack differs from the mass production product package (the Q-pack pins are shifted a few millimeters inwards).
- *6 : Interchangeability to MB2114-505.

8-bit Proprietary F²MC-8L Family Support Tools

- *7 : Includes one NQ-pack for LQFP-64 (model : NQPACK064SB : made by Tokyo Eletech Ltd.) Includes one HQ-pack for LQFP-64 (model : HQPACK064SB140 : made by Tokyo Eletech Ltd.) Note : Care is required in printed circuit board pattern design because the size of the foot pattern of the Q-pack differs from the mass production product package (the Q-pack pins are shifted a few millimeters inwards).
- *8 : Includes a pair of Q-pack and Q-socket for QFP-48 (model: TQPACK048SA, TQSOCKET048SAW: by Tokyo Eletech Ltd.) Note: The dimension of foot patterns is somewhat different between Q-pack and mass production IC packages. Be careful in designing patterns of print-circuit boad.

Contact for details:

*1, *2, *4, *5, *7,*8 •USA: Daimaru New York Co. TEL(212)575-0820/0821 OESS Co. Head Office TEL(201)288-4422 OESS Co. Los Angeles Office TEL(714)220-1878 OESS Co. San Jose Office TEL(408)441-1855 •Europe Germany: OESS GmbH TEL(06106)75013 •Asia Hong Kong: Daimaru Kogyo, Ltd. Hong Kong Office TEL(852)8939457/8939108 Singapore: Daimaru Kogyo, Ltd. Singapore Office TEL(65)2251636

*3

 •USA: Yamaichi Electronics Inc. TEL(408)4520797 						
•Europe Denmark : Elmatok A.S. TEL(65)351446						
England: Radiatron Components Ltd. TEL(01)8911221						
AB Connector Ltd. TEL(0604)712000						
Finland : Dualtek Oy TEL(80)8019911						
France : Manudax-France TEL(1)4342-2050						
Germany: Macrotron AG TEL(089)4208148						
Glyn GmbH TEL(49)61278077						
Connector Service GmbH TEL(089)429277						
Italy : Eurosab International s.r.I TEL(02)93169781						
Spain : S.A Generalde Imporciones Electronicas TEL(1)416-92-61						
Sweden : Bexab Electronics TEL(08)7680560						
Switzerland : Slcovend AG TEL(01)8303161						
 Asia Singapore : Yamco Electronics Pte Ltd. TEL(336)6522 						
Korea : Asia Yamaichi Electronics, Inc. TEL(02)482-7263						
Taiwan : Sing Way Co. TEL(02)718-5971						
Joung Lai Trading Co. Ltd. TEL(02)754-1022						

•Select the probe cable to match the microcontroller being evaluated.

•Use this evaluation tool by connecting to the user system or to the evaluation device on the user system.

•When using a piggyback/evaluation (PV) device, obtain the piggyback/evaluation (PV) device separately.

•A one-time evaluation or EPROM evaluation type evaluation device is mounted in the one-time evaluation or EPROM evaluation probe cable.

Emulator specification for F²MC-8L

Emulator series Main unit		MB2140 series emulator			
		Main unit : MB2141B			
Pod		MB2144-508	MB2144-505		
Target mic	crocontroller	F ² MC-8L	F ² MC-8L		
Evaluation device	Old	Yes	Yes		
Evaluation device	New	Yes	No		
Operating power su controller *	upply voltage of micro-	2.7 to 5.5 V	2.7 to 5.5 V		
Operating frequence	cy of microcontroller *	Internal : 32 kHz to 20 MHz External : 8 kHz to 5 MHz	Internal : 32 kHz to 16 MHz External : 8 kHz to 4 MHz		
Debugger / OS		SOFTUNE V3 Workbench WindowsXP/Me/2000/98/NT4.0	SOFTUNE V3 Workbench WindowsXP/Me/2000/98/NT4.0		
Simple target		Attachment (MB89T625)	No		
Memory area		 User's memory area Emulation memory area Undefined area 			
User's memory are	a	 Max 20 area Unrestricted of area size READ, WRITE : an access attribute setup 	is possible.		
	Size	64 Kbyte			
Emulation area	Mapping unit	1 byte unit, 20area			
	Access attribute	READ, WRITE, GUARD, NOGUARD			
Mirror area : It is us	ed at on-the-fly.	It is 5 area in all about copy area of user's memory area and emulation memory area.			
Execution control		 Continuous execution- The automatic change by sauce display Step execution- 1 step execution of a sub routine and a function Machine language command unit- Permission/prohibition of interrupt C language sauce line unit- Permission/prohibition of a watch dog reset function 			
Break		 Instruction execution break : 64 K point Data access break : 64 K point Sequential end break Garded access break Trace buffer full break Performance buffer full break Forced break 			
Trace capacity		 Single trace : 32 K cycles (ON/OFF of trace by the event trigger and the sequencer is possible.) Multi trace : 2 K blocks (1 block is 8 cycles before and after an event trigger.) 			
Trace data		 Address Data Status Access status : READ, WRITE, CODE Inside status of a device : reset, a hold, and data are effective/invalid. External probe data The execution level of a sequencer 			
Display form oftrace data		- Machine cycle - Instruction mnemoni	c - Sauce line		
	The number of points		8		
Event trigger con- dition setup	Trigger conditions	 The AND conditions of address, data, external probe and status. All conditions can be specified of don't care per 1 bit. 			
union setup	Sequential level	8			
	Trigger path	Max 16M time			

F²MC-8LFamily Support tools (Continued)

Emulator series Main unit		MB2140 series emulator Main unit : MB2141B		
Target microcor	ntroller	F ² MC-8L	F ² MC-8L	
On-the-fly function (Comma at the MCU operation)	and execution	Ye	es	
Execution time measurement		 Performance measurement function : 4 domains Measurement domain : event trigger condition setting domain Measurement of the minimum, the maximum, and average time is possible. It is 1µs unit (initial value) is a maximum of 70 minutes. It is 100 ns unit and is a maximum of 7 minutes. 		
Co coverage (Rate measurement of pro- gram execution complete coverage)		The range of a debugging domain setup : A maximum of 32 domain An access attribute (R/W) setup is possible.		
Host computer		Personal computer		
Host interface		- RS-232C (115 Kbps) - LAN (10BASE-T)		
Dimensions, weight	Main unit	W210 $ imes$ D297 $ imes$ H78 mm, 2.9 kg		
(A projection part and a cable part remove.)	Pod	W160 × D128 × H40 mm, 0.5 kg		
Power supply for emulator : MB2141B		AC 100-120 V and AC 200-220 V are switched automatically.		

* : The range (Max. and Min.) of Microcontroller operating voltage and operating freqency depend on each Microcontroller. See the document including Data Sheet and check the range of Microcontroller operating voltage and operating freqency.

(Continued)

(Continued)					
OTPROM microcontrollers	Packag	ge (lead pito	ch, body size)	Package code	Adaptor socket
MB89P625P-SH	SH-DIP-64	(1.778 mm,	58×17 mm)	DIP-64P-M01	ROM-64SD-28DP-8L *1
MB89P625PF	QFP-64	(1.00 mm,	14×20 mm)	FPT-64P-M06	ROM-64QF-28DP-8L *1
MB89P625PFM	LQFP-64	(0.65 mm,	12×12 mm)	FPT-64P-M09	ROM-64QF2-28DP-8L *1
MB89P627P-SH MB89P629P-SH	SH-DIP-64	(1.778 mm,	58×17 mm)	DIP-64P-M01	ROM-64SD-28DP-8L *1
MB89P627PF MB89P629PF	QFP-64	(1.00 mm,	14×20 mm)	FPT-64P-M06	ROM-64QF-28DP-8L *1
MB89W625C-ES-SH MB89W627C-ES-SH	SH-DIP-64	(1.778 mm,	56.9×18.75 mm)	DIP-64C-A06	ROM-64SD-28DP-8L* 1
MB89P637-xxxP-SH	SH-DIP-64	(1.778 mm,	58×17 mm)	DIP-64P-M01	ROM-64SD-28DP-8L *1
/IB89P637-xxxPF	QFP-64	(1.00 mm,	14× 20 mm)	FPT-64P-M06	ROM-64QF-28DP-8L *1
/IB89W637C-ES-SH	SH-DIP-64	(1.778 mm,	57×18 mm)	DIP-64C-A06	ROM-64SD-28DP-8L *1
/IB89P647PF	QFP-80	(0.80 mm,	14×20 mm)	FPT-80P-M06	ROM-80QF-28DP-8L2 *1
B89P647PFM	LQFP-80	(0.65 mm,	14×14 mm)	FPT-80P-M11	ROM-80QF2-28DP-8L *1
B89P657APF	QFP-100	(0.65 mm,	14×20 mm)	FPT-100P-M06	ROM-100QF-28DP-8L2 *1
B89P657APFV	LQFP-100	(0.50 mm,	14×14 mm)	FPT-100P-M05	ROM-100SQF-28DP-8L
389P665P-SH	SH-DIP-64	(1.778 mm,	58×17 mm)	DIP-64P-M01	ROM-64SD-28DP-8L *1
B89P665PF	QFP-64	(1.00 mm,	14×20 mm)	FPT-64P-M06	ROM-64QF-28DP-8L *1
389W665C-ES-SH	SH-DIP-64	(1.778 mm,	56.9×18.75 mm)	DIP-64C-A06	ROM-64SD-28DP-8L *1
B89P677APF	QFP-80	(0.80 mm,	14×20 mm)	FPT-80P-M06	ROM-80QF-28DP-8L2 *1
B89P677APFM	LQFP-80	(0.65 mm,	14×14 mm)	FPT-80P-M11	ROM-80QF2-28DP-8L *1
B89P689PF	QFP-100	(0.65 mm,	14×20 mm)	FPT-100P-M06	ROM-100QF-32DP-8LA *2
B89P689PFV	LQFP-100	(0.50 mm,	14×14 mm)	FPT-100P-M05	ROM-100SQF-32DP-8LA *2
389P808PF	QFP-100	(0.65 mm,	14×20 mm)	FPT-100P-M06	ROM-100QF-32DP-8LA2 *2
1889P8(18825)/8.5(PFM)-63	3 5.F0₽=6 4100	(0.60 mm,	14×24 mm)	FPT-60PF-0065	ROM-8006SQ(813@D(Đ8Ŀ8) 38.*Î(L*)]1
389P817APF	QFP-64	(1.00 mm,	14×20 mm)	FPT-64P-M06	ROM-64QF-28DP-8L*1
389P825PFM	LQFP-80	(0.65 mm,	14×14 mm)	FPT-80P-M11	ROM-80QF2-28DP-8L3*1
B89P857P-G	SH-DIP-64	(1.778 mm,	58×17 mm)	DIP-64P-M01	ROM-64SD-28DP-8L*1
B89P857PF	QFP-64	(1.00 mm,	14×20 mm)	FPT-64P-M06	ROM-64QF-28DP-8L*1
IB89W857	QFP-64	(1.00 mm,	14×20 mm)	FPT-64C-A02	ROM-64QF-28DP-8L5

Contact for details: Tokyo Japan : Sun Hayato Co. Ltd. FAX (81) 3-5396-9106 Advanced Interconnectics : http://advintcorp.com

Notes:Use a general-purpose EPROM programmer that is able to program a MBM27C256A or MBM27C1000. A gang EPROM programmer is not recommended. Also, contact Fujitsu for programming mounted devices.

- The recommended screening practice before mounting is high-temperature aging (+150°C, 48H). *1:MBM27C256A equivalent.
- Recommended EPROM programmer : UNISITE, 3900, 2900 (Data I/O FAX (81) 3-3779-2203)

1890A, 1891 (Minato Electronics FAX (81) 45-591-6451)

R4945, R4949A (Advantest FAX (81) 44-888-1387)

- R4945, R4949A (Advantest FAX (81) 44-888-1387) *2:MBM27C1000 equivalent. Recommended EPROM programmer : same as *1 *3:MODEL 1890A (Ver. 2.1) + MOS unit OU-910 (Ver. 4.07) : Minato Electronics FAX (81) 45-591-6451 AF9708 (Ver. 1.40 or higher) , AF9709 (Ver. 1.40 or higher) , AF9723 (Ver 1.50 or higher) : Ando Electric Co., Ltd. *4:MODEL 1890A + MOS unit (Ver. 4.32r) + 3V board (ML01-781) : Minato Electronics FAX (81) 45-591-6451 AF9708, AF9709/B, AF9723 : Ando Electric Co., Ltd. http://www.j-fsg.co.jp/ *5:Serial programming mode only : Yokogawa Digital Computer Co. Interface (not supported MB89P215) *6:MODEL 1890A + OU910 (Ver 4.32t1 or higher) , Conversion board : H910-1148 : Minato Electronics AF9708, AF9709/B : Ando Electric Co., Ltd. http://www.j-fsg.co.jp/

(2)IC Package Conversion Adaptors for the F²MC-8L Family

Target microcontroller	Package conversion (up $ ightarrow$ down)	IC package conversion adaptor model
MB89610 series	SH-DIP-64 \rightarrow QFP-64 (1.00 mm pitch)	64SD-64QF-8L
MB89620 series MB89630 series	SH-DIP-64 \rightarrow QFP-64 (0.65 mm pitch)	64SD-64QF2-8L
MB89530 series	SH-DIP-64 \rightarrow SQFP-64 (0.5 mm pitch)	64SD-64SQF-8L
MB89120/A series MB89130/A series MB89960/A series	QFP-48 (0.80 mm pitch) \rightarrow SQFP-48 (0.50 mm pitch)	48QF-48SQF-8L-UP 48QF-48SQF-8L-DWN
	QFP-48 (0.80 mm pitch) \rightarrow SOP-28	48QF-28SOP-8L
MB89190/A series	QFP-48 (0.80 mm pitch) \rightarrow DIP-28 (2.54 mm pitch)	48QF-28DP-8L
	QFP-48 (0.80 mm pitch)→ SHDIP-28 (1.778 mm pitch)	48QF-28SD-8L
MB89150/A series MB89160/A series MB89560A series MB89640 series MB89670/A series	QFP-80 (0.80 mm pitch) \rightarrow QFP-80 (0.65 mm pitch)	80QF-80QF2-8L-UP 80QF-80QF2-8L-DWN
MB89150/A series MB89160/A series MB89560/A series	QFP-80 (0.80 mm pitch) \rightarrow LQFP-80 (0.5 mm pitch)	80QF-80QF2-8L-UP 80QF-80SQF-8L-DWN
MB89550A series MB89570 series	LQFP-100 (0.50 mm pitch) \rightarrow TQFP-100 (0.4 mm pitch)	100SQF-100TQF-8L
MB89650A series	LQFP-100 (0.50 mm pitch) \rightarrow QFP-100 (0.65 mm pitch)	100SQF-100QF-8L
MB89863	SH-DIP-64 \rightarrow QFP-48(0.80 mm pitch)	64SD-48QF-8L
MB89910 series	SH-DIP-64 \rightarrow SH-DIP-48	64SD-48SD-8L2
MB89930 series	QFP-48 (0.8 mm pitch) \rightarrow SSOP-30 (0.65 mm pitch)	48QF-30SOP-8L

Contact for details: Tokyo Japan: Sun Hayato Co. Ltd. FAX (81) 3-5396-9106 Advanced Interconnections Corp.: http://www.advintcorp.com/

8-bit Proprietary F²MC-8L Family Support Tools

Evaluation Board for USB

It is an evaluation board corresponding to microcontroller for USB.It contributes to the rise of that the simple evaluation of operation before including in a visitor's system is possible, and development efficiency.

It is constituted by evaluation board for USB, and a main board and a daughter board. A main board is common to each microcontroller products. By changing a daughter board, debugging by ICE combined with the emulator debugger for microcontroller can be performed.

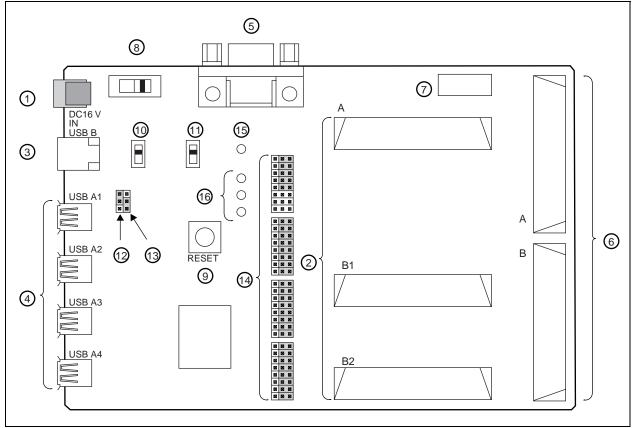


Personal computer Evaluation board for USB MB2031-01 Ш AC adapter 0 0 USB B USB host Ц 0 000 USB A1 USB device Ο USB A2 USB device 5 USB A3 USB device 5 USB A4 B2 USB device 5 А Emulator (option) microcontroller for USB В Daughter board for USB (option)

System configuration

8-bit Proprietary F²MC-8L Family Support Tools

Evaluation board configuration



- (1) Power connector
- 2 Daughter I/F connector

Part number	Target microcontroller	Package
MB2031-10	MB89P585B/BW	LQFP-64 (0.5 mm, □10 mm × 10 mm)
MB2031-11 MB89P589B		LQFP-64 (0.65 mm, □12 mm × 12 mm)
MB2031-20	MB89F334	LQFP-120 (0.4 mm, □14 mm × 14 mm)

③ USB-B connector

(4) USB-A connector

5 RS-232C connector

6 General I/F connector

 $\bar{(7)}$ IC socket for clock mounting

8 Power switch

9 Reset switch

USB transmission speed setting switch

(1) USB transmission speed control switch

2 Short plug for a Power Mode setup (selection of a self-power supply or bus power supply)

(13) Short plug for a MCU Power setup (selection of 3.3 V or 5 V)

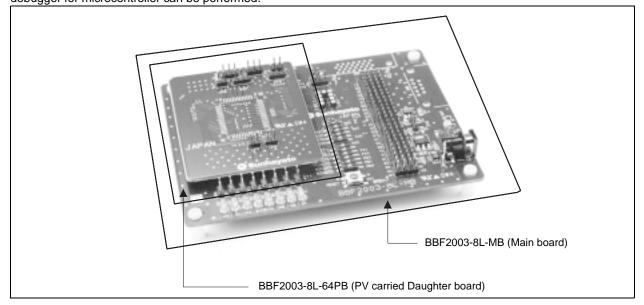
14 Short plug for a functional setup

15 MCU power LED

16 USB-LED

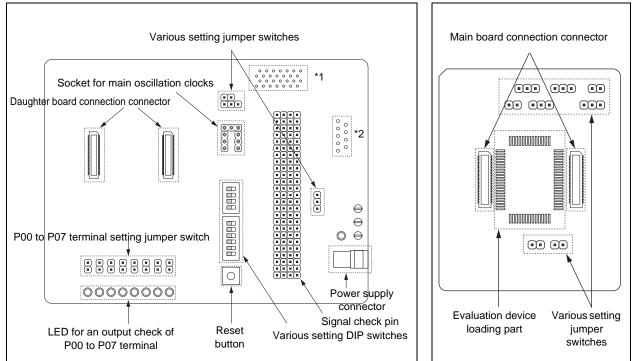
F²MC-8L Family Evaluation board (BBF2003) : Sun Hayato

It is an evaluation board corresponding to microcontroller for USB.It contributes to the rise of that the simple evaluation of operation before including in a visitor's system is possible, and development efficiency. It is constituted by evaluation board for USB, and a main board and a daughter board. A main board is common to each microcontroller products. By changing a daughter board, debugging by ICE combined with the emulator debugger for microcontroller can be performed.



Evaluation oard configuration

• Main board (BBF2003-8L-MB)



 PV carried Daughter board MQFP-64 (BBF2003-8L-64PB)

*1:Loading of the connector for serial writing (MB89F538/L) .

Contact for detailes : Yokogawa Digital Computer Corporation

*2: Loading of the RS232C(DSUB 9pin) connector (RS232C driver loading).

Product configuration

Main board

Part number	Description
BBF2003-8L-MB	 Locating signal check pin to all terminals Function of LED lightning for output port (P00 to P07) Evaluate the capability of communication between PC and microcomputer with UART (mounted DSUB 9pin) LIN transceiver (MB89210series)

• Daughter board

Part number	Description	Target microcontroller	Usage
BBF2003-8L-48PB	0.80 mm pitch	MB89210series	MB89PV210CF mounted possible
DDI 2003-02-401 D		MB89470series	MB89PV470CF mounted possible
BBF2003-8L-64PB	1.00 mm pitch	MB89530/A/Hseries	MB89PV530CF mounted possible

• Main board + daughter board

Part number	Description	Target microcontroller	Usage
BBF2003-8L-48PS	0.80 mm pitch	MB89210series	MB89PV210CF mounted possible
DDI 2003-0E-401 5		MB89470series	MB89PV470CF mounted possible
BBF2003-8L-64PS	1.00 mm pitch	MB89530/A/Hseries	MB89PV530CF mounted possible

• Production configuration

Product name	Package
MB89210series	MQFP-48(MQP-48C-P01)
MB89470series	MQFP-48(MQP-48C-P01)
MB89530/A/Hseries	MQFP-64(MQP-64C-P01)

 * : The evaluation using the LIN transceiver is possible (MB89210series) .

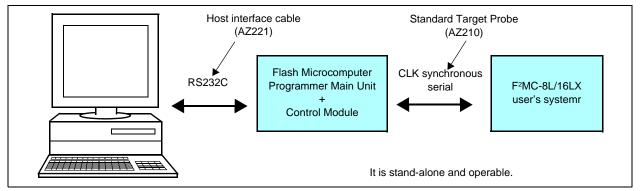
Contact for detailes : Sun Hayato Co,. td.

Serial on board programmer

The serial on board programming (Fujitsu standard) in FLASH memory of the $F^2MC-16LX$ family or OTPROM of the F^2MC-8L family is supported as the following programmer.

1. AF220/AF210/AF120/AF110 (FLASH microcontroller programmer) : Yokogawa Digital Computer

(1)System configuration



(2) Product configuration

Product name	Part number	Description
	AF220/AC4P	with Ethernet(10Base-T) Interface /100V to 220V Power supply adaptor
Flash Microcontroller Program-	AF210/AC4P	Basic Model /100V to 220V Power supply adaptor
mer Main Unit	AF120/AC4P	Single Operation Model with Ethernet Interface /100V to 220V Power supply adaptor
	AF110/AC4P	Single Operation Model /100V to 220V Power supply adaptor
Host Interface Cable	AZ221	Writer exclusive use. RS232C cable for PC/AT
Standard Target Probe	AZ210	Standard Target Probe (a) : 1 m
Control Modules	FF002 or FF004A	Controll modules for F ² MC-8L OTP microcontroller made by Fujitsu.
Remote Controller	AZ290	Remote Controller
Mamony aard	/P2	2 MB PC Card
Memory card	/P4	4 MB PC Card

Contact for detailes : Yokogawa Digital Computer Corporation

Although AF200 (Yokogawa Digital Computer) has ceased, the conventional system configuration is also possible for serial onboard writing (a standard for FUJITSU).

1	(3)	OTPROM	microcontroller for programming
	U)		

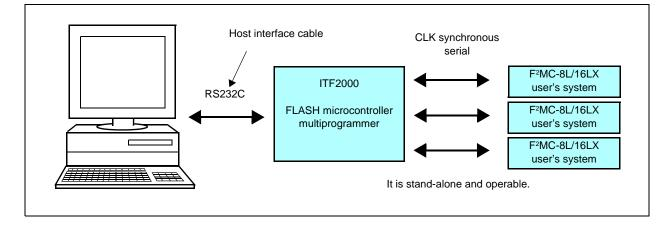
	crocontroller DM size)	Control Module	Status
MB89P215	(16 KB)	FF004A	Supported *1
MB89F538/L	(48 KB)	FF201	Supported *2
MB89P558A	(48 KB)	FF002	Supported
MB89P585B/BW	(16 KB)	FF004A	Supported *1
MB89P935B	(16 KB)	FF004A	Supported *1

*1 : In control module FF004A, AF200 (cereal programmer of an old version) is available.

*2 : Needs optional adapter AZ264 (3V conversion adaptet).

2. ITF2000 (Serial Gang programmer) : Interface

(1)System configuration



(2) Product configuration

Product	Function
ITF2000	Main unit of FLASH microcontroller multiprogrammer (with remote software)
ISP2000	Adaptor for on board programming (with main cable)
CF002(for F ² MC-8L family)	Control software
WF001/F001(for MB89P935B)	Microcontroller module

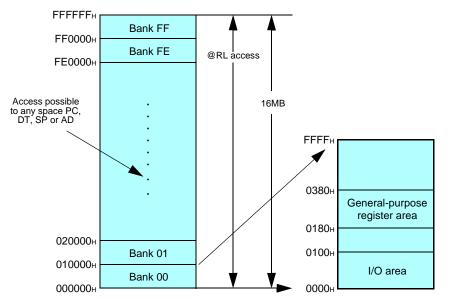
(3) Programming adaptor

Part number	Package	Programming adaptor
MB89P935B	SSOP-30	TOP2000/SSOP30TP1/P1 (single) TOP2000/SSOP30TP1/P10 (10 sets)

F²MC-16L Family Features

- Faster version of the F²MC-16 (MB90700 series) with object code compatibility and also allows low voltage operation.
- Easy programming with plenty of data types, including bit (1-bit), nibble (4-bit), byte (8-bit), word (16-bit), and long word (32-bit), and 23 types of addressing.
- Bank and linear support of 16Mbytes memory space makes easy migration from external memory sizes to singlechip systems.

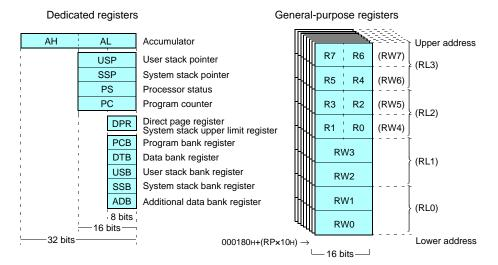
Memory space



Registers

Dedicated registers

General-purpose registers: 10×16 -bit per bank, 32 banks Max.



- Pipeline processing using 4 bytes cue (minimum instruction execution time: 62.5 ns/16 MHz)
- Powerful real time processing using 8-level hardware support priority interrupts and extended intelligent I/O service functions.
- Extended C language and real time operating system instructions (SP indirect addressing, etc.)
- Can utilize external 4 MHz oscillator to run at 16 MHz internally by using a built-in clock multiplier circuitry.
- Number of basic instructions: 340 (fully compatible with the F²MC-16/16H)

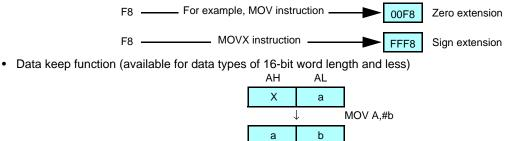
16-bit Proprietary F²MC-16L Family Addressing and Super-accumulator

Main Addressing Modes (can be used by transfer and arithmetic instructions)

- Bit addressing Direct bit: I/O area (2 Kbits) + area inside DPR page (2 Kbits) Any bit within 64 Kbytes may be specified.
 Indirect addressing @RWi, @RWi+, @RWi+disp16, @RLi+disp8, @RWj+disp8 (i = 0 to 3), (j = 0 to 7) @RW0+RW7 @RW1+RW7 @PC+disp16 @A
- Direct addressing R0 to R7, RW0 to RW7, RL0 to RL3 dir, addr16, io, addr24

Super Accumulator

- 32-bit accumulator using AH:AL (16 bits:16 bits) as a pair.
- Data precision verification function



а

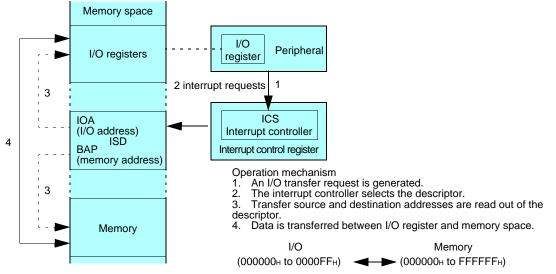
 \downarrow

a+b

ADDW A

Extended Intelligent I/O Service (El²OS)

- In addition to programing being made easier because htere is no need to execute unnecessary program transfers, higher speeds for transfer, service response and overall system controls are realized.
- Since CPU micro-instructions executs transfer functions, multi-channel systems can be realized at no extra cost.
- Since I/O transfers can be stopped when a condition is generated such as when invalid data is received, performance loss due to transferring unnecessary data can be avoided because there is no programming load.
- It is possible to specify incrementing or decrementing of buffer address and I/O register address.
- It is possible to specify the entire 00 banks I/O register addresses, the data counter can be set up to 64000.

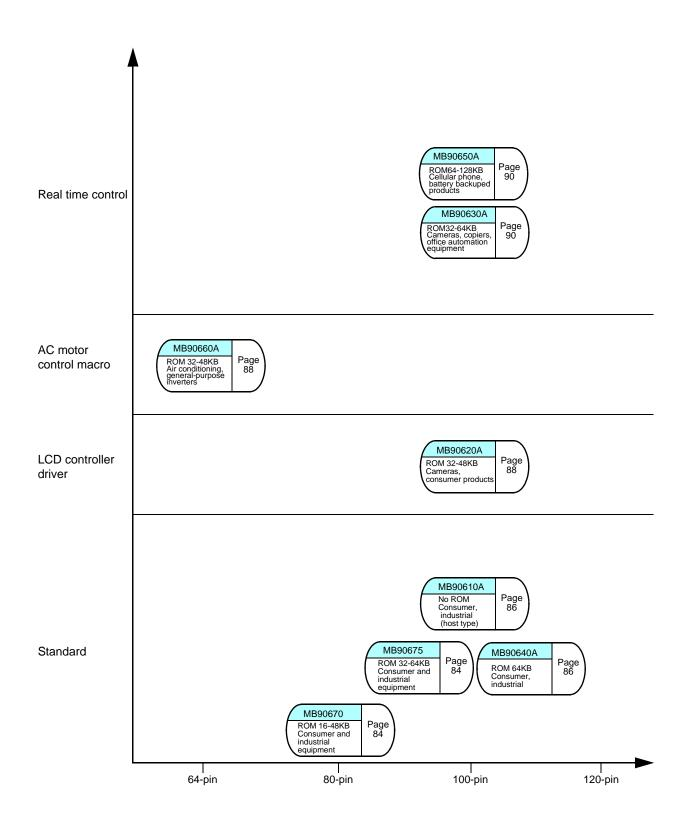


Execution speed

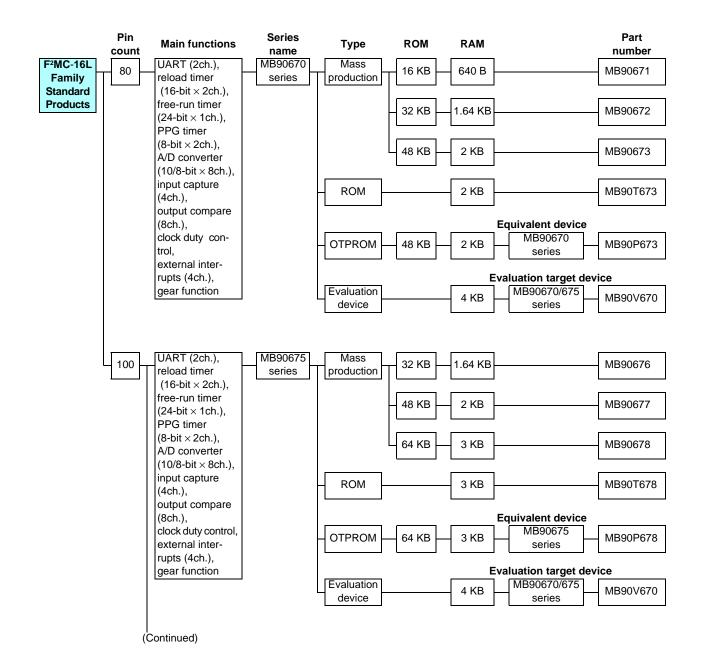
From request, to completion of transfer: 32 cycles = $2.00 \ \mu s$ (@16 MHz)

16-bit Proprietary F²MC-16L Family Product Range

F²MC-16L Family Product Range



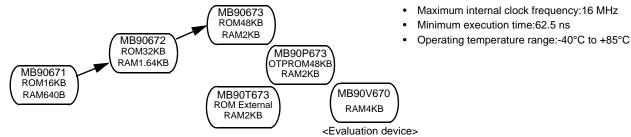
16-bit Proprietary F²MC-16L Family Standard Products



F²MC-16L Family Standard Products

MB90670 Series

For mechanical electronics control, automobile ABS control, AV equipment, high level home appliances etc.

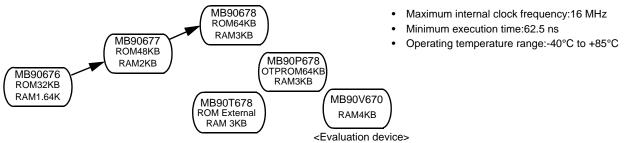


Part number	Operating	Package			Functions
Fait number	power supply voltage (V)	QFP	LQFP	PGA	Functions
MB90671		80P	80P	-	I/O ports: 65 Max. Timer/counter: 16-bit × 2ch.
MB90672		80P	80P	-	Timebase timer (WDT): 18-bit × 1ch. PPG timer: 8-bit × 2ch. (16-bit × 1ch.)
MB90673	+2.7 to +5.5	80P	80P	-	UART: 2ch.
MB90T673	+2.7 10 +5.5	80P	80P	-	Real time I/O: 24-bit input capture unit (ICU) \times 4ch. 24-bit output compare unit (OCU) \times 8ch.
MB90P673	1	80P	80P	-	Analog section:10/8-bit A/D converter × 8ch. External interrupts: 4
MB90V670		-	-	256C	Low-power consumption modes:Sleep, stop, time base timer, CPU intermittent operation mode

Packages: P - plastic, C - ceramic

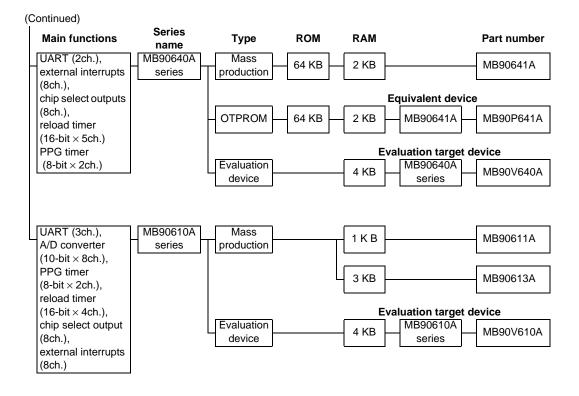
MB90675 Series

For mechanical electronics control, automobile ABS control, AV equipment, high level home appliances etc.



Part number	Operating	i uonago		9	Functions
Part number	power supply voltage (V)	QFP	LQFP	PGA	Functions
MB90676	+2.7 to +5.5	100P	100P	-	I/O ports: 84 Max. Timer/counter: 16-bit × 2ch.
MB90677		100P	100P	-	Timebase timer (WDT):18-bit × 1ch. PPG timer: 8-bit × 2ch. (16-bit × 1ch.)
MB90678		100P	100P	-	UART: 2ch. I ² C bus interface: 1ch.
MB90T678		100P	100P	-	Real time I/O: 24-bit input capture unit (ICU) × 4ch. 24-bit output compare unit (OCU) × 8ch.
MB90P678		100P	100P	-	Analog section: 10/8-bit A/D converter × 8ch. External interrupts: 4
MB90V670		-	-	256C	Low-power consumption modes:Sleep, stop,time base timer, CPU intermittent operation mode

16-bit Proprietary F²MC-16L Family Standard Products



MB90640A Series

MB90641A ROM64KB

RAM2KB

For industrial applications, OA equipment etc.

- Maximum internal clock frequency: 16 MHz
- Minimum execution time: 62.5 ns
- Operating temperature range: -40°C to +85°C



	Operating	Package			
Part number	power supply voltage (V)	QFP	LQFP	PGA	Functions
MB90641A	-	100P	100P	-	I/O ports: 83 Max. Timebase timer (WDT): 18bit × 1ch. PPG timer: 8-bit × 2ch. (16-bit × 1ch.) UART: 2ch.
MB90P641A	+4.5 to +5.5	100P	100P 100P - Reload timer: 16-bit × 5ch. External interrupts: 8ch. Chip select output pin: 8	External interrupts: 8ch. Chip select output pin: 8 External bus interface: selective between non-multiplex and	
MB90V640A		-	_	256C	multiplex Low-power consumption modes: Sleep, stop, time base timer, CPU intermittent operation mode

MB90V640A

RAM4KB

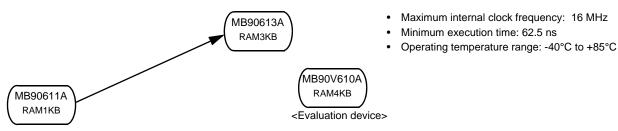
<Evaluation device>

Packages: P - plastic, C - ceramic

MB90610A Series

For industrial applications, OA equipment control, process control, etc.

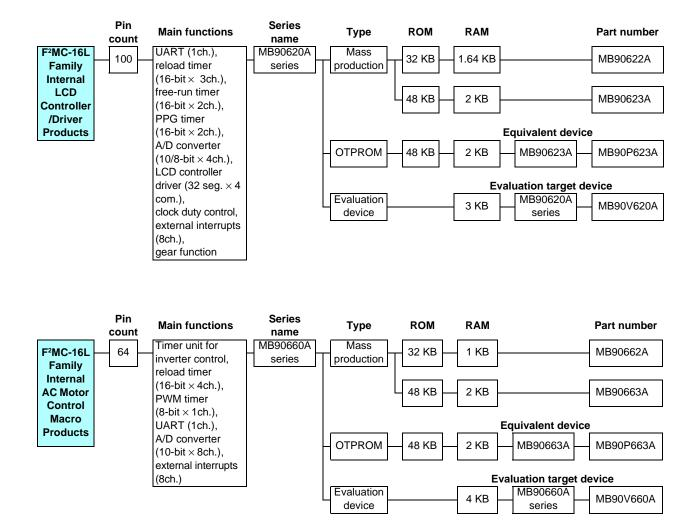
MB90P641A OTPROM64KB RAM2KB



	Operating		Package		
Part number	power supply voltage (V)	QFP	LQFP	PGA	Functions
MB90611A		100P	100P	-	I/O ports: 57 max. (8, 16-bit multiplexed mode) 41 max. (16-bit non-multiplexed mode) 49 max. (8-bit non-multiplexed mode) Timer/counter: 16-bit × 2ch. Timebase timer (WDT): 18-bit × 1ch.
MB90613A	+2.7 to +5.5	100P	100P	_	PPG timer: 8-bit × 2ch. (16-bit × 1ch.) UART: 3ch. Analog section: 10-bit A/D converter × 8ch. External interrupts: 8ch. Chip select output pin: 8
MB90V610A		_	_	256C	External bus interface: selective between non-multiplex and multiplex Low-power consumption modes:Sleep, stop, time base timer, CPU intermittent operation mode

Packages: P - plastic, C - ceramic

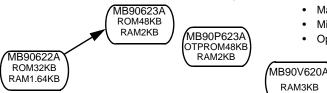
16-bit Proprietary F²MC-16L Family Internal LCD Controller/Driver Products Internal AC Motor Control Macro Products



F²MC-16L Family Internal LCD Controller/Driver Products

MB90620A Series

Internal LCD controller/driver, for AV equipment, high level home appliances, etc.



- Maximum internal clock frequency: 12 MHz (32.768 kHz)
- Minimum execution time: 83.3 ns (122.1 μs)
- Operating temperature range: -40°C to +85°C

<Evaluation device>

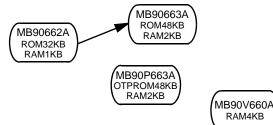
Part number	Operating		kage	Functions	
Part number	power supply voltage (V)	LQFP	PGA	Functions	
MB90622A	+4.0 to +5.5	100P	-	I/O ports: 59 Max. Timer/counter: 16-bit \times 3ch. (reload), 16-bit \times 2ch. (free-run) Timebase timer (WDT): 18-bit \times 1ch.	
MB90623A		100P	-	PPG timer: 16-bit × 2ch. UART: 1ch. SIO: 1ch.	
MB90P623A		100P	-	Analog section: 8/10-bit A/D converter × 4ch. LCD controller/driver: 128 elements, 2 to 4common, 16 to 32 segments, 16 × 8-bit LCD display RAM	
MB90V620A		-	256C	External interrupts: 8 Low-power consumption modes:Sleep, stop, CPU intermittent operation, watch, time base timer mode	

Packages: P - plastic, C - ceramic

F²MC-16L Family Internal AC Motor Control Macro Products

MB90660A Series

For industrial applications, OA equipment control, process control, etc.



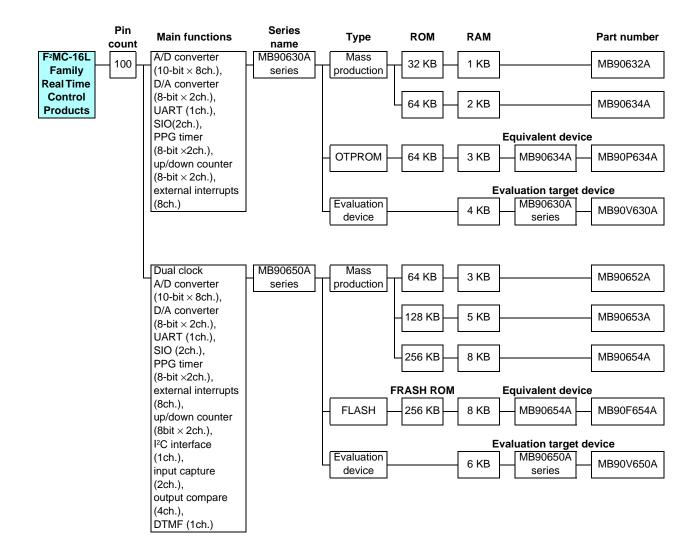
- Maximum internal clock frequency: 16 MHz
- Minimum execution time: 62.5 ns
- Operating temperature range: -40°C to +85°C

Part number	Operating	Package			Functions
Fart number	power supply voltage (V)	QFP	SDIP	PGA	Functions
MB90662A	+2.7 to +5.5	64P	64P	_	I/O ports: 51 Max. Timer/counter: 16-bit × 4ch.
MB90663A		64P	64P	-	Timebase timer (WDT):18-bit × 8ch. PWM timer: 8-bit × 1ch. UART: 1ch.
MB90P663A		64P	64P	-	Analog section: 8/10-bit A/D converter × 8ch. External interrupts: 8
MB90V660A		-	-	256C	Low-power consumption modes:Sleep, stop, CPU intermittent operation, time base timer mode

<Evaluation device>

Packages: P - plastic, C - ceramic

16-bit Proprietary F²MC-16L Family Real Time Control Products



F²MC-16L Real Time Control Products

MB90630A Series

For consumer products, etc.



- Maximum internal clock frequency: 16 MHz
- Minimum execution time: 62.5 ns
- Operating temperature range: -40°C to +85°C

<Evaluation device>

	Operating	Package			
	power supply voltage (V)	LQFP	QFP	PGA	Functions
MB90632A	+2.7 to +5.5	100P	100P	_	I/O ports: 82 Max. Timebase timer (WDT): 18-bit × 1 ch. PPG timer: 8-bit × 2ch. (16-bit × 1 ch.)
MB90634A		100P	100P	_	UART: 2 ch. SIO: 2 ch. Real time I/O: 16-bit input capture unit (ICU) × 2 ch. 16-bit output compare unit (OCU) × 4 ch.
MB90P634A		100P	100P	-	16-bit free running timer × 1 ch. Analog section: 10-bit A/D converter × 8 ch. 8-bit D/A converter × 2 ch.
MB90V630A		_	-	256C	Encoder macro: 8-bit up/down counter × 2 ch. (16-bit × 1 ch.) External interrupts: 8 Low-power consumption modes:Sleep, stop, time base timer mode

Packages: P - plastic, C - ceramic

MB90650A Series

For cellular phones, battery backuped products, etc.



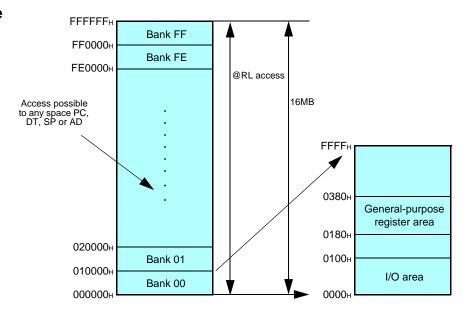
	Operating		Package		
Part number	power supply voltage (V)	QFP	LQFP	PGA	Functions
MB90652A		100P	100P	_	I/O ports: 79 Max. Dual clock Timebase timer (WDT): 18-bit × 1 ch.
MB90653A	+2.2 to +3.6	100P	100P	-	PPG timer: 8-bit × 2 ch. (16-bit × 1 ch.) UART: 1 ch. I ² C interface: 1 ch. SIO: 2 ch.
MB90654A		100P	100P	-	Real time I/O: 16-bit input capture unit (ICU) \times 2 ch. 16-bit output compare unit (OCU). \times 4 ch. Analog section: 10-bit A/D converter \times 8 ch.
MB90F654A	+2.4 to +3.6	100P	100P	-	8-bit D/A converter× 2 ch. Encoder macro: 8-bit up/down counter × 2 ch. (16-bit × 1 ch.) DTMF: 1 ch. External interrupts: 8
MB90V650A	+2.7 to +3.6	_	-	256C	When a dual power supply is used, a part of I/O is 5V pin. Low-power consumption modes:Sleep, stop, watch, CPU intermittent operation, time base timer mode

Packages: P - plastic, C - ceramic

F²MC-16LX Family Features

- F²MC-16LX family is a high-performance 16-bit microcomputer having the upward compatibility with the F²MC-16L family.
- Supporting 16-Mbyte memory space.

Memory space

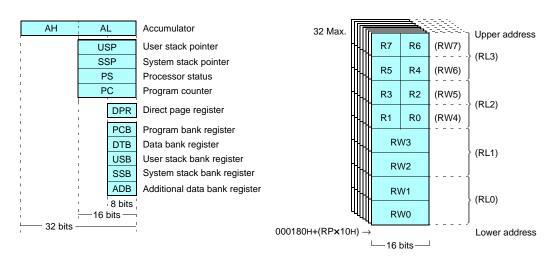


Registers

Dedicated registers General-purpose registers: 10×16 -bit per bank, 32 banks Max.

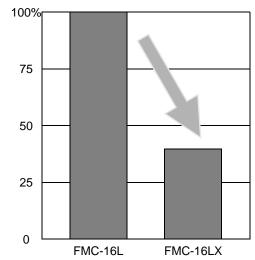
Dedicated registers

General-purpose registers

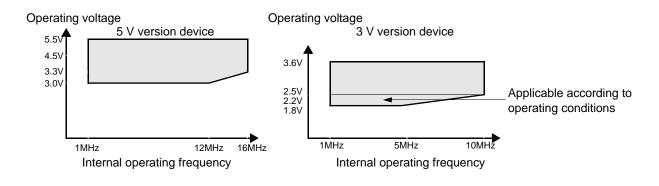


- Clock multiplier circuit (×1/2, ×2, ×3, and ×4) to protect your surrounding environment Reducing the radiation interference
- High-speed operation using the inexpensive low-speed oscillator (external 4 MHz; internal 16 MHz max.)
 Power management capabilities to contribute to the conservation of energy: STOP, SLEEP, subclock, hardware standby
- AL 2 layers 0.5 µm (reducing the chip footprint)
- Low-voltage, low-power voltage dissipation Supporting large memory (up to 256 Kbytes for ROM; up to 10 Kbytes for RAM)
- · Power dissipation reduced by 60 % as compared to the earlier product (5 V compatible product)

• Reduced power dissipation (5 V compatible products)



- Noise protection Adoptation of multiplier circuit Circuit optimization Built-in noise filters for all pins
- Bus control Bus sizing function: 8-bit or 16-bit bus width selectable Software switching between non-multibus and multibus (device) Supporting 8 ch. chip select (device)
- Built-in extended intelligent I/O service function (simple DMA function)
- Program patch processing function Avoiding bugs by applying patches on a masked ROM
- Addition of signed multiplication and division instruction
- High-speed interrupt transition High-speed transition achieved at the time of multiple interrupts Expansion achieved to low-voltage and high-speed operation 5.0 V: Minimum machine clock of 62.5 ns/16 MHz 2.2 V: Minimum machine clock of 100 ns/10 MHz



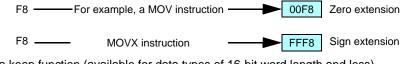
16-bit Proprietary F²MC-16LX Family Addressing, Super-accumulator, and Fields for Product Expanision

Main Addressing Modes (Can be used by transfer and arithmetic instructions)

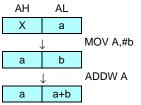
- Bit addressing
 Direct bit: I/O area (2Kbits) + area inside DPR page (2Kbits)
 Any bit within 64 Kbytes may be specified.
- Indirect addressing @RWi, @RWi+, @RWi+disp16, @RLi+disp8, @RWj+disp8 (i = 0 to 3), (j = 0 to 7) @RW0+RW7 @RW1+RW7 @PC+disp16 @A
- Direct addressing R0 to R7, RW0 to RW7, RL0 to RL3 dir, addr16, io

Super Accumulator

- 32-bit accumulator using AH:AL (16 bits:16 bits) as a pair.
- Data precision verification function



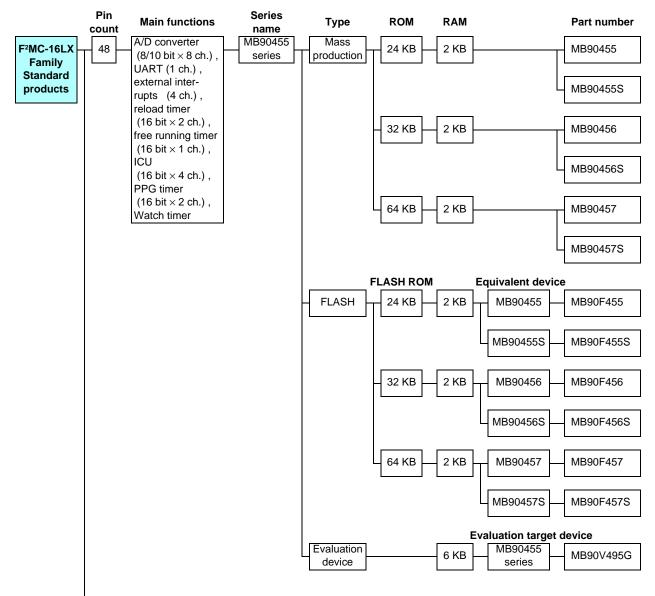
• Data keep function (available for data types of 16-bit word length and less)



Fields for Product Expansion

- Applicable to the following fields: • Digital AV system \rightarrow
 - (Serial communication enhancement, large size)
 - Mobile equipment system→ (Low-power dissipation)
 - (Signal processing enhancement)
 - File-related system→
 Network system→
- (Telecommunication macro enhancement)

16-bit Proprietary F²MC-16LX Family Standard Products

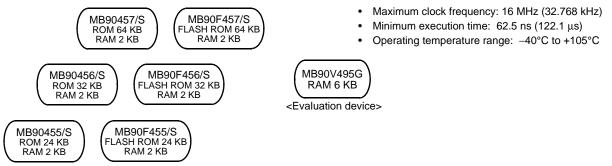


(Continued)

F²MC-16LX Family Standard Products

MB90455 Series

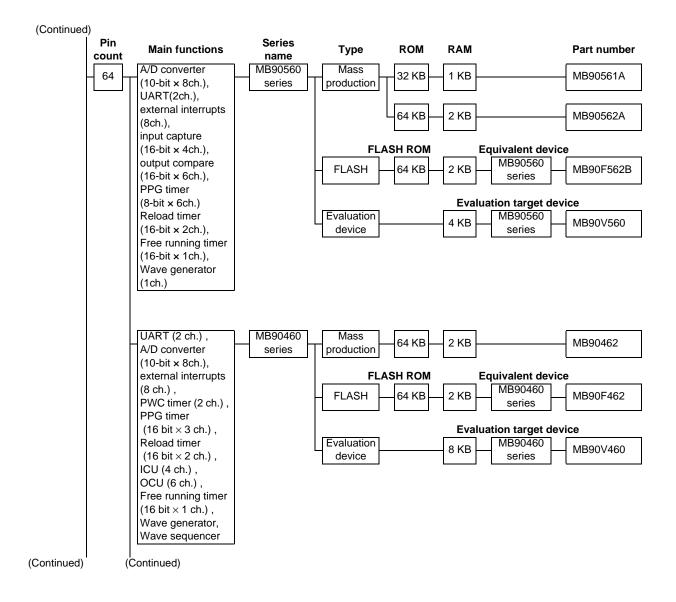
For AV equipment, high level home appliances, industrial applications, etc.



Part number	Operating power supply	Pacl	kage	Functions
	voltage (V)	LQFP	PGA	
MB90455		48P	-	
MB90455S		48P	-	
MB90456		48P	-	I/O ports : 36 Max. (For clock one system)
MB90456S		48P	-	34 Max. (For clock two systems) Timebase timer (WDT): 18-bit × 1 ch.
MB90457		48P	1	Watch timer, PPG timer : 16-bit × 2 ch. (8-bit × 4 ch.)
MB90457S		48P	1	A/D converter: 8/10-bit × 8 ch. Real time I/O: 16-bit input capture unit (ICU) × 4 ch.
MB90F455	+3.5 to +5.5	48P	1	16-bit free-run timer × 1 ch.
MB90F455S		48P	-	For clock one system : MB90455S/456S/457S/F455S/F456S/F457S
MB90F456		48P	-	For clock two systems : MB90455/456/457/F455/F456/F457V495G External interrupts : 4 ch.
MB90F456S		48P	1	Low-power consumption modes:Sleep, stop, time base timer, CPU intermittent operation , sub, watch
MB90F457		48P	-	mode
MB90F457S		48P	-	
MB90V495G		-	256C	

Packages: P - plastic, C - ceramic

16-bit Proprietary F²MC-16LX Family Standard Products



F²MC-16LX Family Internal AC/DC Motor Control Macro Products

MB90560 Series

For inverter control, etc.



- Maximum internal clock frequency: 16 MHz
- Minimum execution time: 62.5 ns

•

MB90V560

<Evaluation device>

Operating temperature range: -40°C to +85°C

F²MC-16LX Family

Part number	Operating power supply voltage (V)		Pack	age		Functions
Fart number		QFP	LQFP	SH-DIP	PGA	Functions
MB90561A	12 0 to 15 5	64P (14 × 20 mm)	64P (12 × 12 mm)	64P	_	I/O ports: 51 Max. Timebase timer (WDT): 18-bit x 1ch. UART: 2ch.
MB90562A	+3.0 to +5.5	64P (14 × 20 mm)	64P (12 × 12 mm)	64P	_	Analog section: 10-bit A/D converter × 8ch. Real time I/O: 16-bit input capture unit (ICU) × 4ch. 16-bit output compare unit (OCU) × 6ch
MB90F562B	+4.5 to +5.5	64P (14 × 20 mm)	64P (12 × 12 mm)	64P	-	16-bit free running timer × 1ch. PPG timer: 8-bit × 6ch. (16-bit × 3ch.) Reload timer: 16bit × 2ch. Wave generator: 1 ch.
MB90V560	+3.0 to +5.5	-	_	_	256C	External interrupts: 8 ch. Low-power consumption modes:Sleep, stop, time base timer, CPU intermittent operation mode

Packages: P - plastic, C - ceramic

MB90460 Series

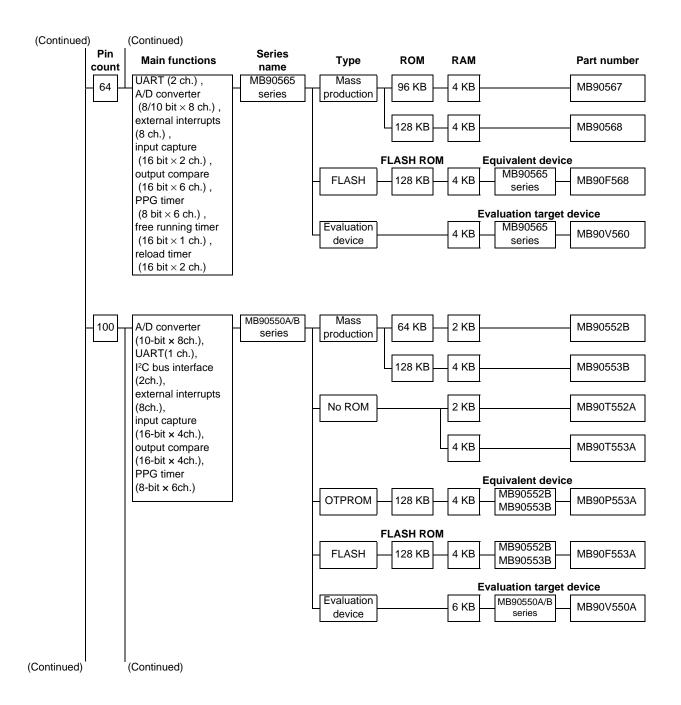
For inverter control, etc.



	Operating power supply voltage (V)		Pack	kage		
Part number		QFP	LQFP	SH-DIP	PGA	Functions
MB90462		64P (14 × 20 mm)	64P (12 × 12 mm)	64P	_	I/O ports: 51 Max. Timebase timer (WDT): 18-bit × 1ch. Analog section: 10-bit A/D converter × 8ch. UART: 2 ch. PWC timer: 2 ch.
MB90F462	+4.5 to +5.5	64P (14 × 20 mm)	64P (12 × 12 mm)	64P	_	Real time I/O: 16-bit input capture unit (ICU) \times 4 ch. 16-bit output compare unit (OCU) \times 6 ch. 16-bit free running timer \times 1 ch. PPG timer: 16 bit \times 3 ch. Reload timer: 16 bit \times 2 ch. Wave generator
MB90V460		_	_	_	256C	Wave sequencer External interrupts: 8 ch. Low-power consumption modes:Sleep, stop, CPU intermittent operation mode, time base timer mode

Packages: P - plastic, C - ceramic

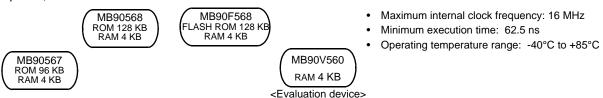
16-bit Proprietary F²MC-16LX Family Standard Products



F²MC-16LX Family Standard Products

MB90565 Series

For phone, etc.

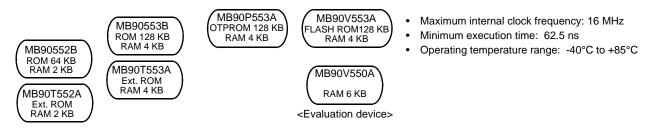


	Operating		ackage		
Part number	power supply voltage (V)	QFP	LQFP	PGA	Functions
MB90567		64P (14 × 20 mm)	64P (12 × 12 mm)	-	I/O ports: 51 Max. Timebase timer (WDT): 18-bit × 1ch. Reload timer: 16-bit × 2 ch.
MB90568	+2.7 to +3.6	64P (14 × 20 mm)	64P (12 × 12 mm)	-	PPG timer: 8-bit × 6ch. (16-bit × 3ch.) Analog section: 8/10-bit A/D converter × 8ch. Real time I/O: 16-bit input capture unit (ICU) × 4ch. 16-bit output compare unit (OCU) × 4ch.
MB90F568		64P (14 × 20 mm)	64P (12 × 12 mm)	-	16-bit free running timer × 1 ch. UART: 2ch. External interrupts: 8
MB90V560	+3.0 to +5.5	_	_	256C	Low-power consumption modes: Sleep, hardwarestandby, time base timer mode, CPU intermittent operation

Packages: P - plastic, C - ceramic

MB90550A/550B Series

For AV equipment, high level home appliances, industrial applications, etc.

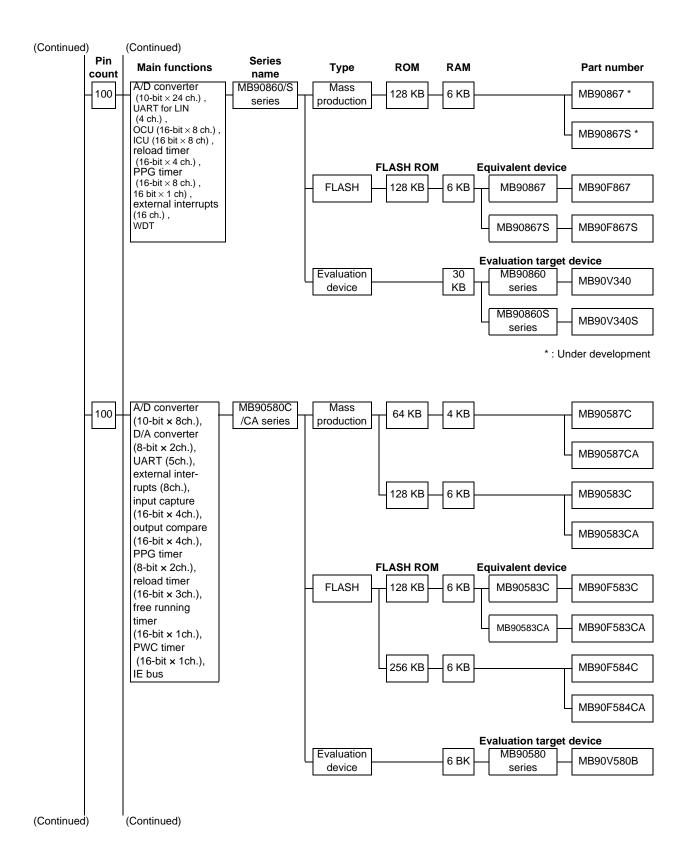


	Operating power supply voltage (V)	Package			
Part number		QFP	LQFP	PGA	Functions
MB90552B		100P	100P	-	I/O ports: 83 Max. Timebase timer (WDT): 18-bit × 1 ch.
MB90T552A	+3.5 to +5.5	100P	100P	-	UART: 1 ch.
MB90553B		100P	100P	-	l ² C bus interface: 2 ch. Analog section: 10-bit A/D converter × 8 ch.
MB90T553A		100P	100P	-	Real time I/O: 16-bit input capture unit (ICU) × 4 ch. 16-bit output compare unit (OCU) × 4 ch.
MB90P553A	+4.5 to +5.5	100P	100P	-	16-bit free running timer \times 1 ch. PPG timer: 8-bit \times 6 ch. (16-bit \times 3 ch.)
MB90F553A		100P	100P	-	Reload timer : 16-bit × 2 ch. External interrupts: 8
MB90V550A	Ī	-	-	256C	Low-power consumption modes: Sleep,time base timer, stop, CPU intermittent operation



F²MC-16LX Family

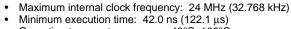
16-bit Proprietary F²MC-16LX Family Standard Products



MB90860/860S Series

For Digtal home appliances, AV equipment, etc.





Operating temperature range: -40°C+105°C

	Operating power supply voltage (V)	Package			
Part number		LQFP	QFP	Functions	
⊚MB90867		100P	100P	I/O ports: 82 Max. (MB90867S/F867S : 1-clock sysytem) 80 Max. (MB90867/F867 : 2-clock system) Timebase timer (WDT): 18-bit × 1 ch.	
⊚MB90867S	- +3.5 to +5.5	100P	100P	PPG timer: 8-bit × 16 ch. (16-bit × 8 ch.) Analog section:10-bit A/D converter × 24 ch. Real time I/O: 16-bit input capture unit (ICU) × 8 ch.	
MB90F867		100P	100P	16-bit output compare unit (OCU) × 8 ch. 16-bit free running timer × 2 ch. UART for LIN : 4 ch. Reload timer :116 bit × 4 ch	
MB90F867S		100P	100P	External interrupts: 16 ch. Low-power consumption modes:Sleep, stop, watch, sub, time base timer, CPU intermittent operation mode	

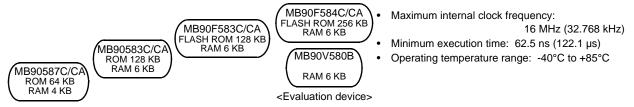
<Evaluation device>

Packages: P - plastic

⊚: Under development

MB90580C/580CA Series

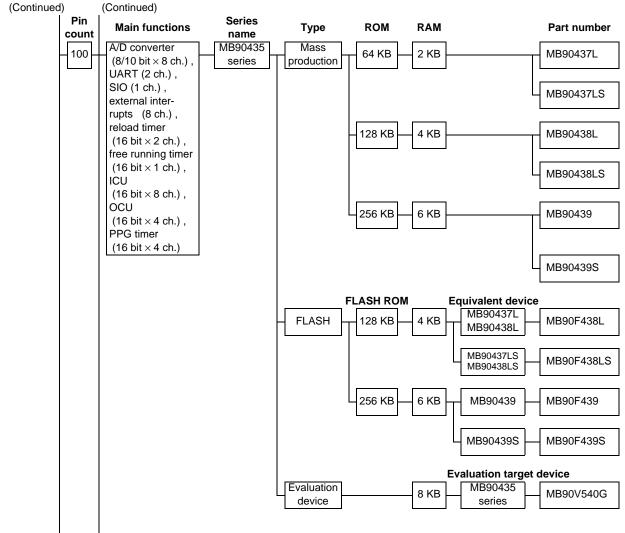
For car audio, etc.



	Operating	Package			F
Part number	power supply voltage (V)	QFP	LQFP	PGA	Functions
MB90583C		100P	100P	-	I/O ports: 77 Max. Timebase timer (WDT): 18-bit x 1 ch.
MB90583CA	+3.0 to +5.5	100P	100P	-	UART: 5 ch. Analog section: 10-bit A/D converter × 8 ch.
MB90587C		100P	100P	-	Real time I/O: 16-bit input capture unit (ICU) × 4 ch.
MB90587CA		100P	100P	-	16-bit output compare unit (OCU) × 2 ch. 16-bit free running timer × 1 ch.
MB90F583C	+4.5 to +5.5	100P	100P	-	PPG timer: 8-bit x 2ch. (16-bit x 1 ch.) PWC timer: 16-bit x 1 ch.
MB90F583CA		100P	100P	-	Reload timer:16-bit x 3 ch.
MB90F584C		100P	100P	-	IE bus (MB90583C/CA, MB90F583C/CA, MB90V580B) For clock two systems : MB90583C/587C/F583C/F584C/V580B
MB90F584CA		100P	100P	-	For clock one system : MB90583CA/587CA/F583CA/F584CA/ V580B
MB90V580B	+3.0 to +5.5	_	_	256C	External interrupts: 8 Low-power consumption modes: Sleep, stop, watch, sub, time base timer, CPU intermittent operation mode

Packages: P - plastic, C - ceramic

16-bit Proprietary F²MC-16LX Family Standard Products

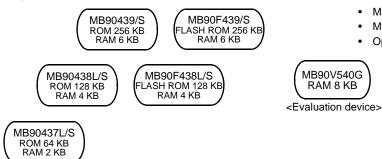


(Continued)

(Continued)

MB90435 Series

For Digtal home appliances,AV equipment, etc.



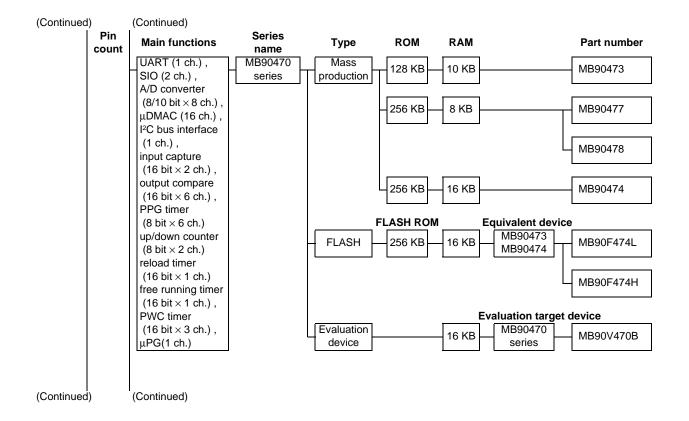
- Maximum clock frequency: 16 MHz (32.768 kHz)
- Minimum execution time: 62.5 ns (122.1 µs)
- Operating temperature range: -40°C to +105°C

F²MC-16LX Family

Part number	Operating power supply	Package			Functions
i alt namber	voltage (V)	LQFP	QFP	PGA	
MB90437L *2		100P	100P	-	
MB90437LS *1	+3.5 to +5.5	100P	100P	Ι	I/O ports: 80 Max.
MB90438L *2	+0.0 10 +0.0	100P	100P		Timebase timer (WDT): 18-bit × 1 ch. 8/16 bit PPG timer : 4 ch.
MB90438LS *1		100P	100P	1	SIO : 1 ch A/D converter: 8/10-bit × 8 ch.
MB90439 *2	+4.5 to +5.5	100P	100P	-	Real time I/O: 16-bit input capture unit (ICU) × 8 ch. 16-bit output compare (OCU) × 4 ch.
MB90439S ¹	14.01010.0	100P	100P	-	16-bit free-run timer × 1 ch. UART : 2 ch.
MB90F438L *2	+3.5 to +5.5	100P	100P	-	Reload timer : 16-bit × 2 ch. For clock one system : MB90437LS/438LS/439S/F438LS/F439S
MB90F438LS *1	+3.5 10 +3.5	100P	100P	-	For clock two systems : MB90437L/438L/439/F438L/F439/V540G External interrupts : 8 ch.
MB90F439 *2		100P	100P	_	Low-power consumption modes:Sleep, stop, time base timer, CPU intermittent operation, sub, watch mode
MB90F439S *1	+4.5 to +5.5	100P	100P	-	watch mode
MB90V540G *2		-	_	256C	

Packages: P - plastic, C - ceramic

16-bit Proprietary F²MC-16LX Family Standard Products



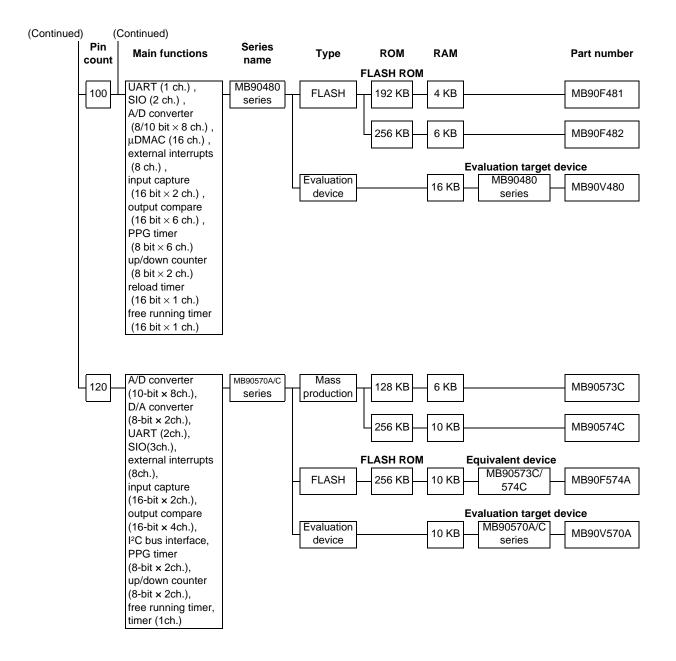
MB90470 Series

t bigb k al h ۸۱/ ::

For AV equipment, high level home appliances, industrial applications, etc.									
MB90473 ROM 128KB RAM 10KB MB90477 ROM 256KB RAM 8KB	MB90474 ROM 256KB RAM 16KB MB90478 ROM 256KB RAM 8KB		(FL	/B90F47 ASH ROM RAM 16 MB90V4 RAM 16 valuation	 M256KB 20 MHz(32.768 kHz) Minimum execution time: 50 ns(122.1 μs) Operating temperature range: -40°C to +85°C 				
Part number	Operating power supply	l	Package	e	Functions				
Farthumber	voltage (V)	QFP	LQFP	PGA					
MB90473		100P	100P	-	I/O ports: 84 Max. Timebase timer (WDT): 18 bit × 1 ch. Up/down counter: 8 bit × 2 ch. (16bit × 1 ch.)				
MB90477	+1.8 to +3.6	100P	100P	_	PPG timer: 8 bit \times 6 ch. (16bit \times 3 ch.)				
MB90474	11.0 10 10.0	100P	100P	-	Analog section: 8/10bit A / D converter × 8 ch. I ² C bus interface :1 ch. (Excluding MB90478) Real time I/O : 16-bit input capture unit (ICU) × 2 ch				
MB90478		100P	100P	-	16-bit output compare unit (OCU) × 6 ch 16-bit free running timer × 1 ch. UART: 1 ch.				
MB90F474L *1	+2.4 to +3.6	100P	100P	-	Reload timer: 16 bit \times 1 ch. PWC timer: 16 bit \times 3 ch. μ DMAC : 16 ch.(Request for DTP input \times 8 ch.,				
MB90F474H *2		100P	100P	-	maximum clock frequency : 16 MHz) μPG: 1 ch. External interrupts: 8				
MB90V470B	+3.0 to +3.6	_	_	256C	When a dual power supply is used, a part of I/O is 5V pin. Low-power consumption modes:Sleep,stop(hardware),watch, sub, CPU intermittent operation, time base timer mode				

Packages: P - plastic, C - ceramic *1 : Low voltage type (maximum clock frequency : 12MHz, Vcc = 2.5V to 3.6V) *2 : High speed type (maximum clock frequency : 20MHz, Vcc = 3.13V to 3.6V)

16-bit Proprietary F²MC-16LX Family Standard Products



MB90480 Series

For AV equipment, high level home appliances, industrial applications, etc.

	Operating		Package	Ð	
Part number	power supply voltage (V)	QFP	LQFP	PGA	Functions
MB90F481	+2.7 to +3.6	100P	100P	-	I/O ports: 84 Max. Timebase timer (WDT): 18 bit \times 1 ch. Up/down counter: 8 bit \times 2 ch. (16bit \times 1 ch.) PPG timer: 8 bit \times 6 ch. (16bit \times 3 ch.) SIO: 2 ch.
MB90F482		100P	100P	_	Analog section: 8/10bit A / D converter × 8 ch. Real time I/O : 16-bit input capture unit (ICU) × 2 ch 16-bit output compare unit (OCU) × 6 ch 16-bit free running timer × 1 ch. UART: 1 ch. Reload timer: 16 bit × 1 ch.
MB90V480	+2.7 to +3.6	_	-	299C	uDMAC : 16 ch. External interrupts: 8 ch. Low-power consumption modes:Sleep,stop(hardware),watch, sub, CPU intermittent opera- tion, time base timer mode

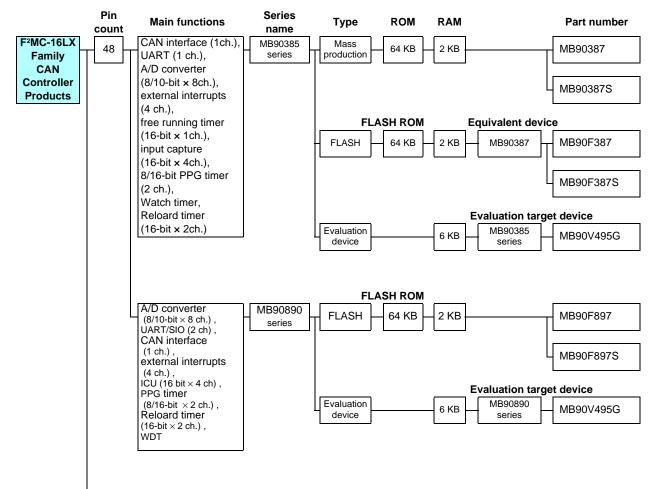
Packages: P - plastic, C - ceramic

MB90570A/570C Series

For car audio

Deut wurdt en	Operating power supply voltage (V)	F	Package		Eurotione
Part number		QFP	LQFP	PGA	Functions
MB90573C		120P (16 × 16 mm)	120P	-	
	+3.0 to +5.5				

Packages: P - plastic, C - ceramic



(Continued)

F²MC-16LX Family CAN Controller Products

MB90385 Series

For car bodies control, etc.

MB90387/S ROM 64 KB

RAM 2 KB



- Maximum clock frequency: 16 MHz (32.768 kHz)
- Minimum execution time: 62.5 ns (122.1 µs) ٠
- Operating temperature range: -40°C to +105°C

F²MC-16LX Family

Part number	Operating power supply	Pacl	kage	Functions
	voltage (V)	LQFP	PGA	
MB90387		48P	-	I/O ports: 36 Max. (MB90387S/F387S) 34 Max. (MB90387/F387/V495G) CAN interface:1ch.
MB90387S		48P	-	Timebase timer (WDT): 18-bit × 1 ch. Watch timer PPG timer : 16-bit × 2 ch. (8-bit × 4 ch.) A/D converter: 8/10-bit × 8 ch. Real time I/O: 16-bit input capture unit (ICU) × 4 ch. 16-bit free-run timer × 1 ch.
MB90F387	+3.5 to +5.5	48P	-	
MB90F387S		48P	_	UART : 1 ch. Reload timer : 16-bit × 2 ch. For clock one system : MB90387S/F387S
MB90V495G		-	256C	For clock two systems : MB90387/F387/V495G External interrupts : 4ch. Low-power consumption modes:Sleep, stop, sub, watch, time base timer, CPU intermittent operation mode

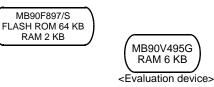
Packages: P - plastic, C - ceramic

MB90890 Series

Built-in dual operation FLASH memory

MB90F897/S

RAM 2 KB

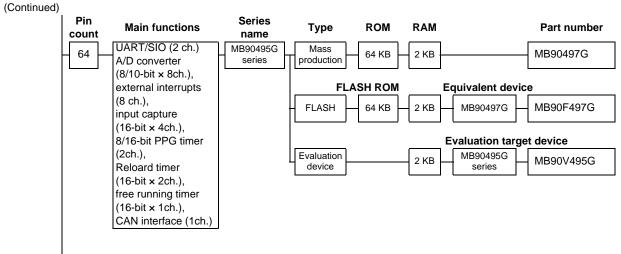


Maximum clock frequency: 16 MHz(32.768 kHz) ٠

- Minimum execution time: 62.5 ns(122.1 µs)
- Operating temperature range: -40 °C to +105 °C

	Operating	Pac	kage	
Part number	power supply voltage (V)	LQFP	PGA	Functions
MB90F897	+3.5 to +5.5	48P	_	I/O ports : 34 Max. (MB90F897 : 2-clock system) , 36 Max. (MB90F897S : 1-clock system) CAN interface : 1ch. Timebase timer (WDT): 18-bit × 1 ch.
MB90F897S	+3.3 10 +3.3	48P	_	Watch timer PPG timer : 16-bit × 2 ch. (8-bit × 4 ch.) A/D converter: 8/10-bit × 8 ch. Real time I/O: 16-bit input capture unit (ICU) × 4 ch. UART : 2 ch.
MB90V495G	+4.5 to +5.5	_	256C	Reload timer : 16-bit × 2 ch. External interrupts : 4ch. Low-power consumption modes:Sleep, stop, sub, watch, time base timer, CPU intermittent operation mode

Packages: P - plastic, C - ceramic



(Continued)

MB90495G Series

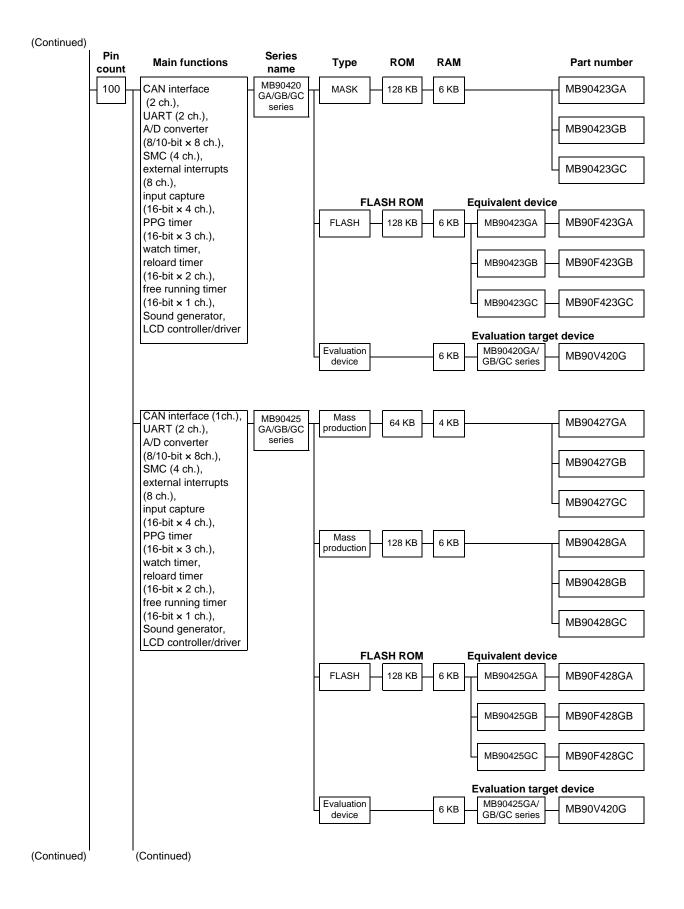
For car bodies control, etc.



Part number	Part number Operating power supply		Package	e	Functions
Farthumber	voltage (V)	QFP	LQFP	PGA	
MB90497G		64P	64P	_	I/O ports : 49 Max. Timebase timer (WDT) : 18-bit × 1 ch. PPG timer : 16-bit × 2 ch. (8-bit × 4 ch.) UART/SIO : 1ch.
MB90F497G	+4.5 to +5.5	64P	64P	_	Analog section : 8/10-bit A/D converter × 8 ch. Real time I/O : 16-bit input capture unit (ICU) × 4 ch. 16-bit free-run timer × 1 ch. Reload timer : 16-bit × 2 ch.
MB90V495G		_	_	256C	CAN interface : 1 ch. Watch timer External interrupt: 8ch. Low-power consumption modes:Sleep, stop, sub, watch, CPU inter- mittent operation, time base timer mode

Packages: P - plastic, C - ceramic

SMC: Stepper motor controller



MB90420GA/420GB/420GC Series

Automotive Aplications, etc.



	Operating	I	Package		
Part number	power supply voltage (V)	QFP	LQFP	PGA	Functions
MB90423GA		100P	100P	_	I/O ports : 58 Max. CAN interface : 2ch. Timebase timer (WDT): 18-bit × 1 ch.
MB90423GB		100P	100P	-	Watch timer, Sound generator PPG timer : (16-bit × 3 ch.) Analog section : 8/10-bit A/D converter × 8 ch. Real time I/O: 16-bit input capture unit (ICU) × 4 ch. 16-bit free-run timer × 1 ch. UART : 2 ch., Reload timer : 16-bit × 2 ch. Stepper motor controller : 4 ch. LCD controller/driver: 96 elements, 2 to 4 common,
MB90423GC		100P	100P	_	
MB90F423GA	+4.5 to +5.5	100P	100P	_	
MB90F423GB		100P	100P	_	12 to 24 segments, 16 × 8-bit LCD display RAM For clock one system : MB90423GA/F423GA
MB90F423GC		100P	100P	_	For clock two systems : MB90423GB/GC/F423GB/GC/V420G External interrupts : 8ch. Low-voltage detection reset (MB90423GA/GB/F423GA/GB)
MB90V420G		_	-	256C	Low-power consumption modes:Sleep, stop, sub, watch, time base timer, CPU intermittent operation mode

Packages: P - plastic, C - ceramic

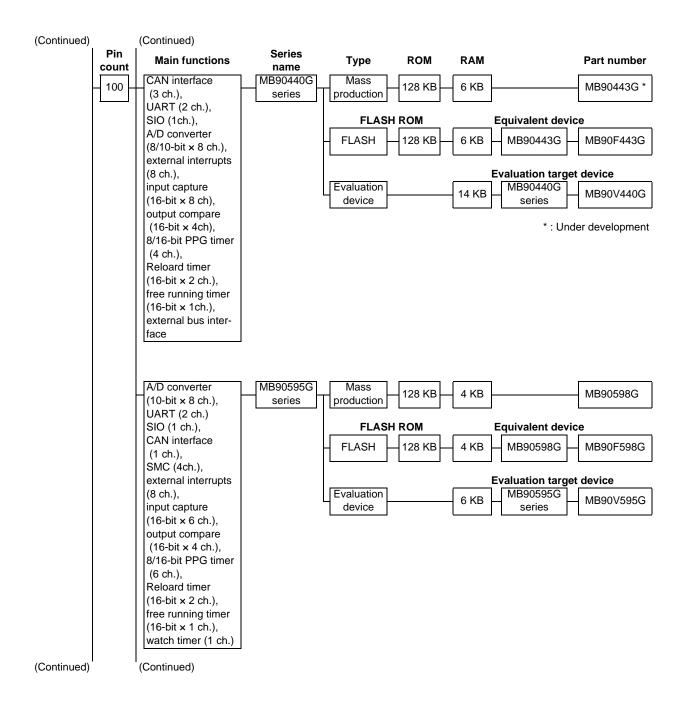
MB90425GA/425GB/425GC Series

Automotive Aplications, etc.



	Operating	• •		е	
Part number	power supply voltage (V)	QFP	LQFP	PGA	Functions
MB90427GA		100P	100P	_	I/O ports: 58 Max. CAN interface : 1ch. (2ch. : MB90V420)
MB90427GB		100P	100P	_	Timebase timer (WDT): 18-bit × 1ch. Watch timer (main clock)
MB90427GC		100P	100P	_	Sound generator PPG timer : 16-bit × 3 ch. Analog section : 8/10-bit A/D converter × 8ch.
MB90428GA		100P	100P	-	Real time I/O: 16-bit input capture unit (ICU) × 4 ch. 16-bit free-run timer × 1ch.
MB90428GB		100P	100P	_	UART : 2 ch. Reload timer : 16-bit × 2 ch.
MB90428GC	+4.5 to +5.5	100P	100P	_	Stepper motor controller : 4 ch. LCD controller/driver: 96 elements, 2 to 4 common,
MB90F428GA		100P	100P	_	12 to 24 segments, 16 × 8-bit LCD display RAM For clock one system : MB90427GA/428GA/F428GA
MB90F428GB		100P	100P	_	For clock two systems : MB90427GB/GC/428GB/GC /F428GB/GC//420G
MB90F428GC		100P	100P	_	External interrupts : 8 ch. Low-voltage detection reset
MB90V420G		_	_	256C	(MB90427GA/GB/428GA/GB/F428GA/GB) Low-power consumption modes:Sleep, stop, sub, watch, time base timer, CPU intermittent operation mode

Packages: P - plastic, C - ceramic



MB90440G Series

For gateway, etc.



Maximum clock frequency: 16 MHz (32.768 kHz)
Minimum execution time: 62.5 ns (125 μs)

Operating temperature range: -40°C to +105°C

	Operating power supply voltage (V)	Package			
Part number		QFP	PGA	Functions	
⊚MB90443G		100P	_	I/O ports: 81 CAN interface: 3 ch. Timebase timer (WDT): 18-bit × 1 ch. 8/16-bit PPG timer: 4 ch. Analog section: 8/10-bit A/D converter × 8 ch.	
MB90F443G	+4.5 to +5.5	100P	_	Real time I/O:16-bit input capture unit (ICU) × 8 ch. 16-bit output compare unit (ICU) × 4 ch. 16-bit free-run timer × 1 ch. UART: 2 ch. SIO: 1 ch. Reload timer: 16-bit × 2 ch. External interrupts: 8 ch. external bus interface Low-power consumption modes: Sleep, stop, sub, watch, CPU inte mittent operation, time base timer mode	
MB90V440G		_	256C		

<Evaluation device>

Packages: P - plastic, C - ceramic

©: Under development

MB90595G Series

For dashboard, car audio, etc.

MB90598G

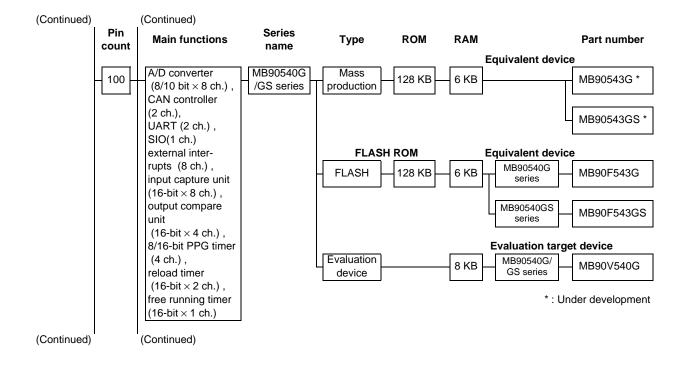
ROM 128KB RAM 4 KB



	Operating	Pac	kage				
Part number	power supply voltage (V)	QFP	PGA	Functions			
MB90598G		100P	_	I/O ports: 78 Timebase timer (WDT): 18-bit × 1 ch. UART: 2 ch. Analog section:10-bit A/D converter × 8ch. Real time I/O:16-bit input capture unit (ICU) × 4 ch.			
MB90F598G	+4.5 to +5.5	100P	_	16-bit output compare unit (OCU) × 4 ch. 16-bit free-run timer × 1 ch. 8/16-bit PPG timer: 6 ch. SIO: 1 ch. Reload timer: 16-bit × 2 ch.			
MB90V595G		_	256C	CAN interface: 1 ch. SMC: 4 ch. External interrupts: 8 ch. Low-power consumption modes: Sleep, stop, time base timer, CPU intermittent operation mode			

Packages: P - plastic, C - ceramic

SMC: Stepper motor controller



MB90540G/540GS Series

For dashboard, car audio, etc.

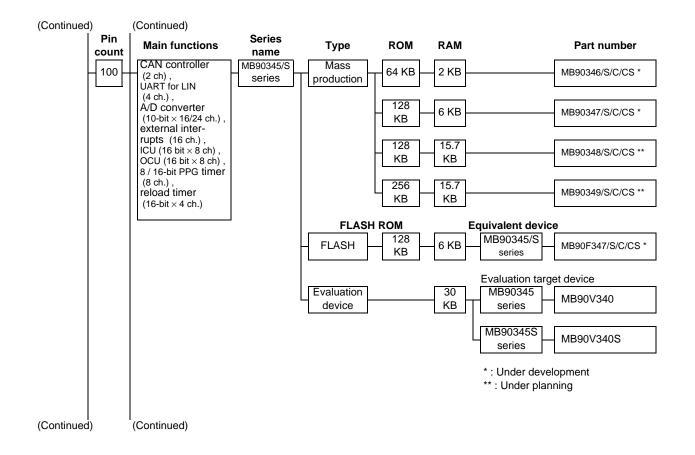


- Maximum internal clock frequency: 16 MHz (32.768 kHz)
- Minimum execution time: 62.5 ns (122.1 µs)
- Operating temperature range: -40°C to +105°C

Part number	Operating power supply		Package		Functions
i art namber	voltage (V)	QFP	LQFP	PGA	i unotiono
⊚MB90543G	+3.5 to +5.5	100P	100P	Ι	I/O ports : 81 Max. Timebase timer (WDT) : 18-bit × 1 ch. CAN controller : 2 ch.
MB90F543G	+4.5 to +5.5	100P	100P	-	8/16-bit PPG timer : 4 ch. SIO : 1 ch. Analog section : 8/10-bit A/D converter × 8 ch.
⊚MB90543GS	+3.5 to +5.5	100P	100P	-	Real time I/O : 16-bit input capture unit (ICU) × 8 ch. 16-bit output compare unit (OCU) × 4 ch. 16-bit free running timer × 1 ch.
MB90F543GS		100P 100P	Ι	UART : 2 ch. Reload timer : 16-bit × 2 ch. For clock one system : MB90543GS/F543GS For clock two systems : MB90543G/F543G/V540G	
MB90V540G	+4.5 to +5.5	_	_	256C	External interrupts : 8 ch. Low-power consumption modes : Sleep, stop, sub, CPU intermit- tent operation, watch, time base timer mode

Packages: P - plastic, C - ceramic

⊚: Under development



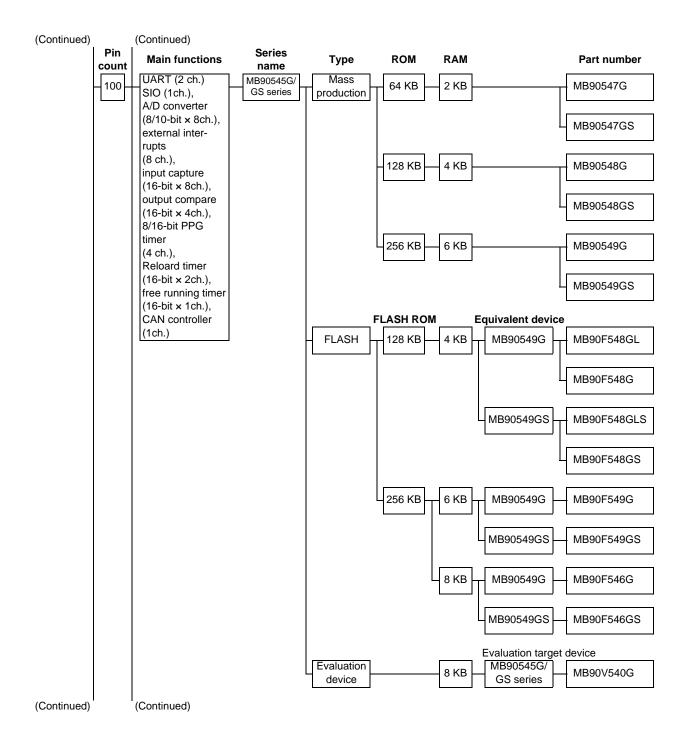
MB90345/345S Series For car air-conditioner, etc.

	946/S/C/CS м 64 кв М 2 кв	(1 MB9034 ROM	7/S/C/C 128 KB 1 6 KB	OM 128k 16 KB	
Part number	Operating power supply	F	Packag	е	Functions
artnumber	voltage (V)	LQFP	QFP	PGA	T unctions
<u> </u>		100P	100P	_	
MB90346C		100P	100P	_	
MB90346CS		100P	100P	_	I/O ports : 80 (MB90346/346C/347/347C/F347/F347C/348/348C/
MB90347		100P	100P	_	349/349C/V340 : 2-clock system)
MB90347S		100P	100P	_	82 (MB90346S/346CS/347S/347CS/F347S/F347CS/ 348S/348CS/349S/349CS/V340S : 1-clock system)
MB90347C		100P 1	100P	_	Timebase timer (WDT): 18-bit x 1 ch.
MB90347CS		100P	100P	-	CAN controller : 1 ch. (MB90V340/340S : 3 ch.) 8/16-bit PPG timer : 16 bit × 8 ch. (16 bit × 16 ch.)
MB90F347	-	100P	100P	_	Analog section : $8/10$ -bit A/D converter \times 16 ch.
MB90F347S		100P	100P	_	(MB90346/346S/347/347S/F347/F347S/348/
MB90F347C	+3.5 to +5.5	100P	100P	-	348S/349/349S) 8/10-bit A/D converter × 24 ch.
MB90F347CS	1	100P	100P	-	(MB90346C/346CS/347C/347CS/F347C/F347CS/
MB90348	1	100P	100P	_	348C/348CS/349C/349CS/V340/V340S)Real time I/O :16-bit input capture unit (ICU) × 8 ch.
MB90348S		100P	100P	_	16-bit output compare unit (OCU) × 8 ch.
MB90348C	-	100P	100P	_	UART for LIN × 4 ch. (MB90\/340/\/340S : 5 ch.) Reload timer : 16 bit × 4 ch.
MB90348CS		100P	100P	_	I ² C bus interface : 2 ch. (MB90346C/346CS/347C/347CS/348C/
MB90349		100P	100P	_	348CS/349C/349CS/V340/V340S)
MB90349S		100P ⁻			External interrupts : 16 ch. Low-power consumption modes : Sleep, stop, sub, CPU intermittent
MB90349C	100P 100P -				Low-power consumption modes : Sleep, stop, sub, CPU intermittent operation, watch, time base timer mode
MB90349CS		100P	100P	-	
MB90V340	+4.5 to +5.5	_	-	299C	
MB90V340S	1 4.0 10 10.0		-	299C	

Packages: P - plastic

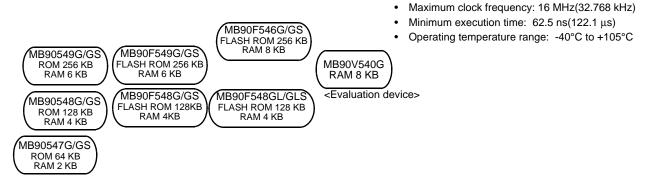
: Under development

: Under planning



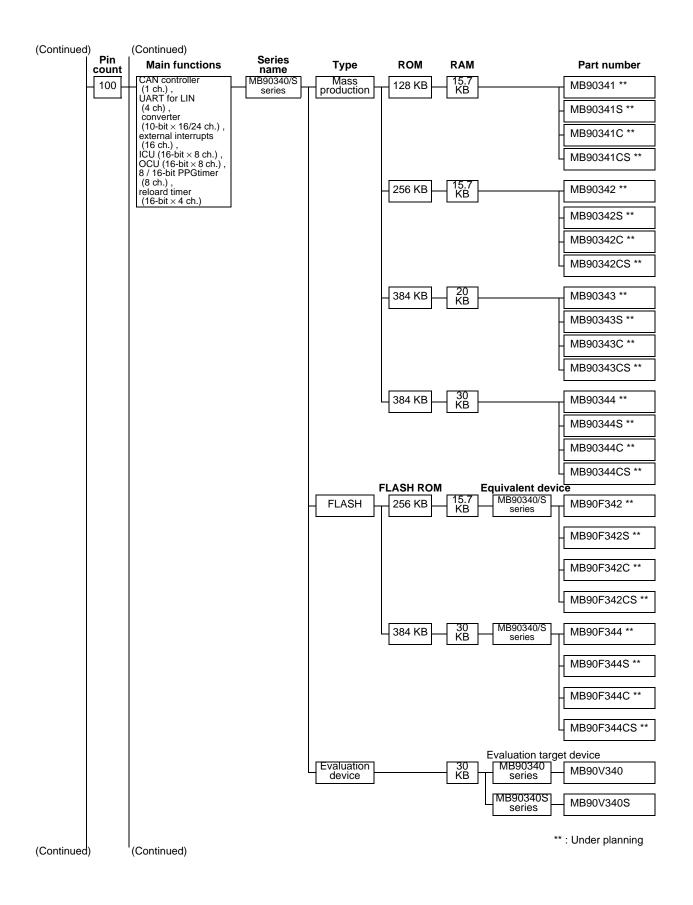
MB90545G/545GS Series

For dashboard, car audio, etc.



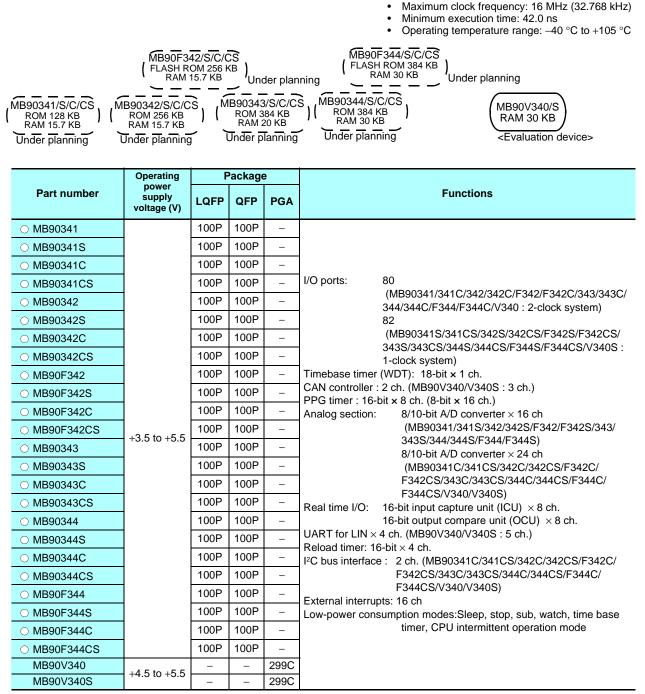
Part number	Operating power supply	F	Packag	е	Functions
i art number	voltage (V)	QFP	LQFP	PGA	
MB90547G		100P	100P	-	
MB90547GS	+3.5 to +5.5	100P	100P	-	
MB90548G	+3.5 10 +5.5	100P	100P	-	I/O ports: 80 Max. Timebase timer (WDT): 18-bit × 1 ch.
MB90548GS		100P	100P	-	CAN controller : 1 ch.
MB90549G		100P	100P	-	8/16-bit PPG timer : 4 ch. SIO : 1ch.
MB90549GS		100P	100P	—	Analog section : 8/10-bit A/D converter × 8 ch. Real time I/O: 16-bit input capture unit (ICU) × 8 ch.
MB90F546G	+4.5 to +5.5	100P	100P	-	16-bit output compare unit (ÓCU) × 4 ch. 16-bit free-run timer × 1 ch.
MB90F546GS	+4.5 10 +5.5	100P	100P	-	UART : 2 ch.
MB90F548G		100P	100P	-	Reload timer : 16-bit × 2 ch. For clock one system : MB90549GS/F546GS/F548GS/F548GLS/
MB90F548GS		100P	100P	-	547GS/548GS/F549GS For clock two systems : MB90549G/F546G/F548G/F548GL/F549G/
MB90F548GL	+3.5 to +5.5	100P	100P	-	547G/548G/V540G External interrupts : 8 ch.
MB90F548GLS	+5.5 10 +5.5	100P	100P	-	Low-power consumption modes: Sleep, stop, sub, CPU intermittent operation, watch, time base timer
MB90F549G		100P	100P	-	mode
MB90F549GS	+4.5 to +5.5	100P	100P	_	
MB90V540G		_	-	256C	

Packages: P - plastic, C - ceramic



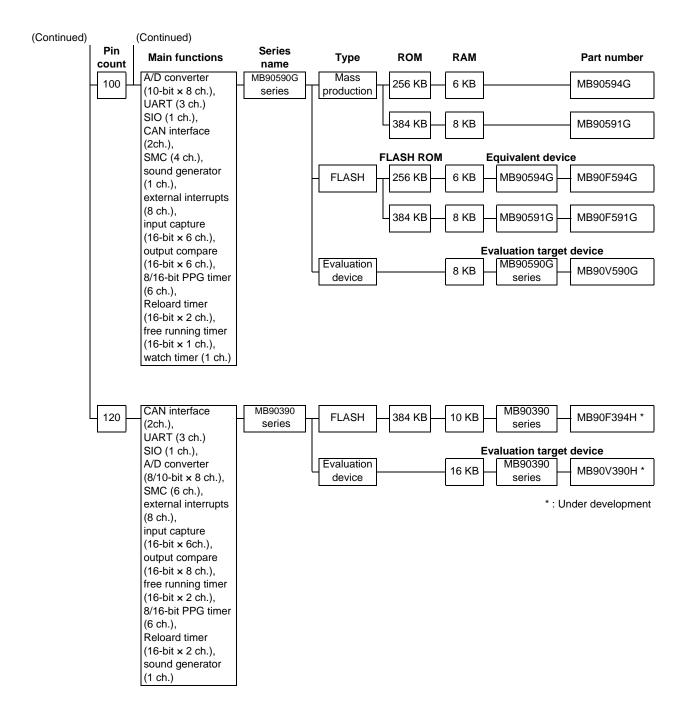
MB90340/340S Series

For car audio, etc.



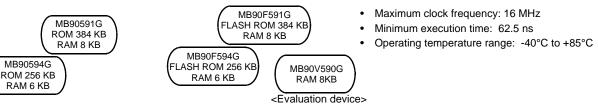
Packages: P - plastic

○: Under planning



MB90590G Series

For dashboard, etc.



Part number	Operating power supply	Pac	kage	Functions
	voltage (V)	QFP	PGA	i diotorio
MB90591G	+4.75 to +5.25	100P	_	I/O ports: 78 MAX. Timebase timer (WDT): 18-bit × 1 ch. UART: 3ch.
MB90594G	+4.5 to +5.5	100P	_	Analog section:10-bit A/D converter × 8 ch. Real time I/O:16-bit input capture unit (ICU) × 6 ch. 16-bit output compare unit (OCU) × 6 ch. 16-bit free-run timer × 1 ch.
MB90F591G	+4.75 to +5.25	100P	-	8/16-bit PPG timer : 6 ch. SIO: 1 ch. Reload timer: 16-bit × 2 ch.
MB90F594G	+4.5 to +5.5	100P	_	CAN interface: 2 ch. SMC: 4ch Sound generator: 1 ch. Watch timer: 1 ch.
MB90V590G	T4.0 10 T0.0	_	256C	External interrupts: 8 ch. Low-power consumption modes: Sleep, stop, time base timer, CPU intermittent operation mode

Packages: P - plastic, C - ceramic SMC: Stepper motor controller

MB90390 Series

For dashboard, etc.



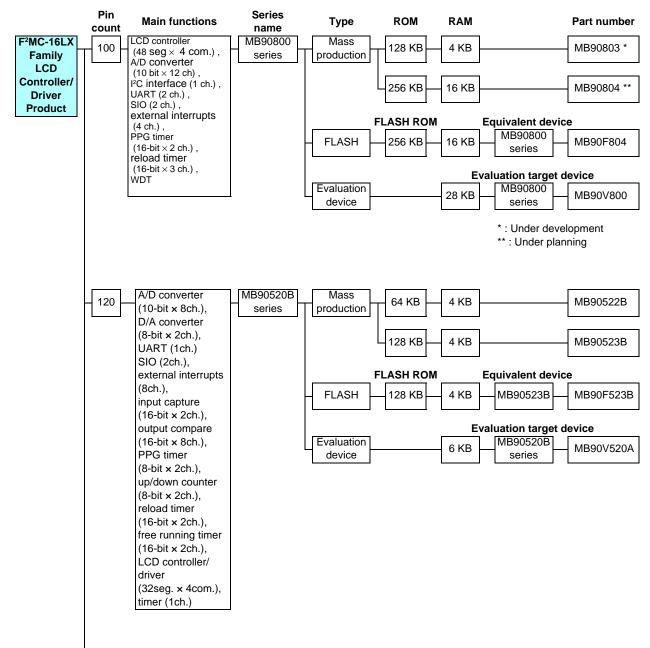
<Evaluation device> Under development

- Maximum clock frequency: 20 MHz
- Minimum execution time: 50 ns
- Operating temperature range: -40°C to +85°C

Part number	Operating power supply	Package		Functions	
i un number	voltage (V)	QFP	PGA		
⊚MB90F394	+3.5 to +5.5	120P	_	I/O ports: 96 MAX. CAN interface: 2 ch. Timebase timer (WDT): 18-bit × 1 ch. Real time watch timer: 1 ch. Sound generator: 1 ch. 8/16-bit PPG timer : 6 ch. Analog section: 8/10-bit A/D converter × 8 ch. Real time I/O:16-bit input capture unit (ICU) × 6 ch.	
⊚MB90V390	+4.5 to +5.5	_	299C	16-bit output compare unit (OCU) × 8 ch. 16-bit free-run timer × 2 ch. UART: 3 ch. Reload timer: 16-bit × 2 ch. SIO: 1 ch. SMC: 6 ch. External interrupts: 8 ch. Low-power consumption modes: Sleep, stop, time base timer, CPU intermittent operation mode	

Packages: P - plastic, C - ceramic SMC: Stepper motor controller

 $\odot : Under \ development$



(Continued)

F²MC-16LX Family LCD Controller/Driver Products

MB90800 Series

For home audio, electric power meter, compact camera, phone, etc.



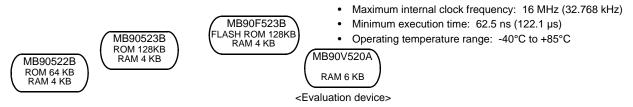
Part number	Operating power supply	Pac	kage	Functions
	voltage (V)	QFP	PGA	i unonono
⊚MB90803		100P	-	I/O ports: 70 Max. (sub clock : 68 Max.) Timebase timer (WDT) : 18-bit × 1 ch. UART : 2 ch. I²C bus interfacex 1 ch.
OMB90804	+3.0 to +3.6	100P	-	Analog section: 10-bit A/D converter x 12 ch. Real time I/O: 16-bit input capture unit (ICU) x 2 ch. 16-bit output compare unit (OCU) x 2 ch. 16-bit free running timer x 1 ch. PPG timer: 16-bit x 2 ch.
MB90F804	+3.0 10 +3.6	100P	-	SIO : 2 ch. Reload timer:16-bit × 3 ch. LCD controller: 192 elements, 2 to 4 common, 12 to 48 segments,
MB90V800		_	299C	24 × 8-bit LCD display RAM External interrupts: 4ch. Low-power consumption modes:Sleep, stop, watch, time base timer, sub, CPU intermittent operation mode

Packages : P - plastic

◎: Under development, ○: Under planning

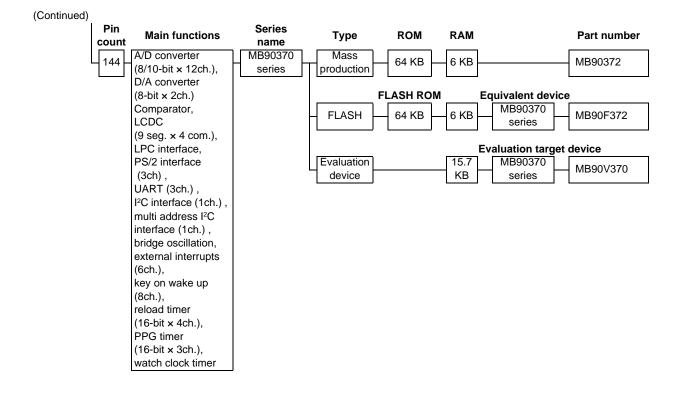
MB90520B Series

For cameras



	Operating		Package	•	
Part number	power supply voltage (V)	QFP	LQFP	PGA	Functions
MB90522B		120P	120P	_	I/O ports: 85 Max. Timebase timer (WDT): 18-bit x 1 ch. UART: 1ch. Analog section: 10-bit A/D converter x 8 ch. 8-bit D/A converter x 2ch.
MB90523B	+3.0 to +5.5	120P	120P	_	Real time I/O: 16-bit input capture unit (ICU) × 2 ch. 16-bit output compare unit (OCU) × 8 ch. 16-bit free running timer × 2 ch. Up/down counter: 8-bit × 2ch. (16-bit × 1 ch.)
MB90F523B		120P	120P	_	PPG timer: 8-bit × 2ch. (16-bit × 1 ch.) SIO: 2 ch. Reload timer:16-bit × 2 ch. LCD controller/driver: 128 elements, 2 to 4 common, 8 to 32 segments,
MB90V520A		_	-	256C	16 × 8-bit LCD display RAM Timer: 1 ch. External interrupts: 8 Low-power consumption modes:Sleep, stop, watch, time base timer, sub,CPU intermittent operation mode

Packages : P - plastic, C - ceramic



MB90370 Series

For Notebook personul computer





Maximum internal clock frequency: 16 MHz (32.768 kHz)

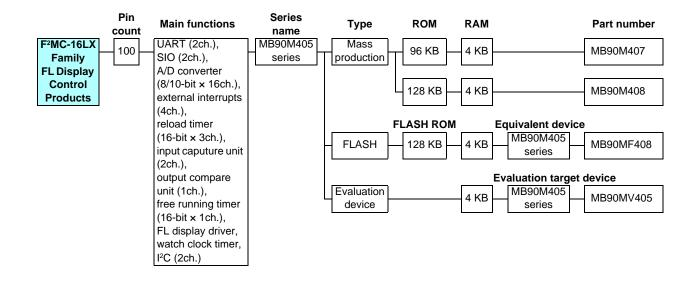
- Minimum execution time: 62.5 ns (122.1 µs)
- Operating temperature range: -40°C to +85°C

MB90V370 RAM 15.7KB

<Evaluation device>

	Operating	Pac	kage		
Part number	power supply voltage (V)	LQFP	PGA	Functions	
MB90372		144P	_	I/O ports: 120 Max. LPC interface PS/2 interface I ² C bus interface: 1ch. Multi address I ² C bus interface: 1ch. bridge oscillation	
MB90F372	+3.0 to +3.6	144P	_	LCD controller/driver: 9 segments × 4 common Watch clock timer PPG timer: 16-bit × 3ch. Reload timer:16-bit × 4ch. Analog section: 8/10-bit A/D converter × 8ch. 8-bit D/A converter × 2ch.	
MB90V370		_	256C	UART: 3ch. External interrupts: 4ch. Key on wake up: 8ch. Timebase timer (WDT): 18-bit × 1ch. Low-power consumption modes:Sleep, stop, time base timer, CPU intermittent operation, sub, watch, mode	

Packages : P - plastic, C - ceramic



F²MC-16LX Family FL (Fluorescent) Display Controller Products

MB90M405 Series

FL display panel control



- Maximum internal clock frequency: 16.8 MHz
- Minimum execution time: 59.5 ns
- Operating temperature range: -40°C to +85°C

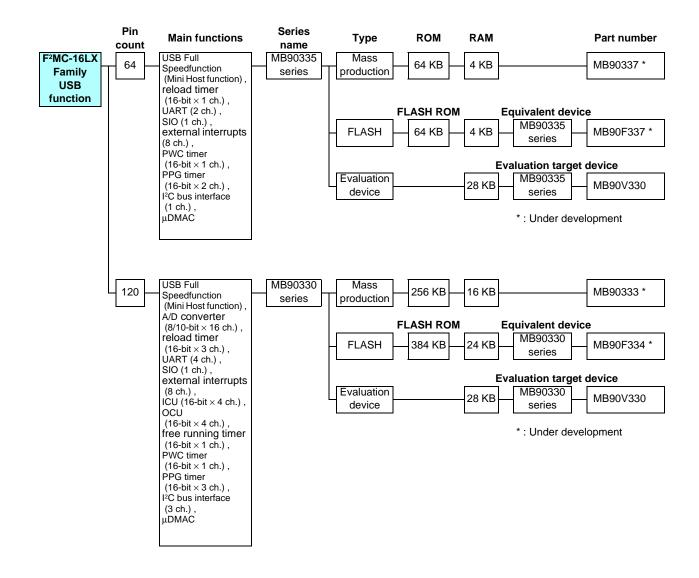
MB90MV405

F²MC-16F Family

	Operating	Package		
Part number	power supply voltage (V)	QFP	PGA	Functions
MB90M407	+3.0 to +3.6	100P	-	I/O ports: 26 Max. Timebase timer (WDT): 18-bit × 1 ch. UART: 2 ch. Analog section: 8/10-bit A/D converter × 16 ch.
MB90M408	+3.0 to +3.6	100P	_	Real time I/O: 16-bit input capture unit (ICU) × 2 ch. 16-bit output compare unit (OCU) × 1 ch. 16-bit free running timer × 1 ch.
MB90MF408	+3.0 to +3.6	100P	_	SIO: 2 ch. I ² C interface: 1 ch. FL display driver controller Reload timer: 16-bit × 3 ch.
MB90MV405	+3.0 to +3.6	_	256C	Watch clock timer External interrupts: 4 Low-power consumption modes: Sleep, stop, time base timer, CPU intermittent operation mode

Packages : P - plastic, C - ceramic

16-bit Proprietary F²MC-16LX Family USB function Products



F²MC-16LX Family USB function

MB90335 Series

USB Full Speed fundtion (Mini Host function)

MB90337 ROM 64KB

MB90F337 FLASH ROM 64KB RAM 4KB Under development Under development

٠ MB90V330 • RAM 28KB Evaluation device

Maximum internal clock frequency: 24 MHz Minimum execution time: 41.6 ns

Operating temperature range: -40 °C to +85 °C (USB function : 0 °C to +70 °C)

	Operating	Packag	е	
Part number	power supply voltage (V)	LQFP (0.65 mm pitch)	PGA	Functions
⊚MB90337		64P	-	II/O ports: 45 Max. USB Full Speed function : Mini Host function (Hub not supported) Endpoint : 6 Max. μDMAC : 16 ch. Timebase timer (WDT): 18-bit × 1ch.
⊚MB90F337	+3.0 to +3.6	64P	_	PWC timer : 16-bit \times 1 ch. PPG timer : 8-bit \times 4 ch. (16-bit \times 2 ch.) Reload timer: 16-bit \times 2 ch. UART : 2 ch.
MB90V330		-	299C	SIO : 1 ch. I ² C bus interface : 1 ch. External interrupts: 8 Low-power consumption modes:Sleep, stop, CPU intermittent operation, time base timer, mode

Packages : P - plastic, C - ceramic

©: Under development

MB90330 Series

USB Full Speed fundtion (Mini Host function)

(MB90333 (ROM 256KB RAM 16KB) Under development	MB90F334 (FLASH ROM 384KB) RAM 24KB Under development	(MB90V330 RAM 28KB Evaluation device	 Maximu Minimu Operat (USBfu
--	--	--	---

- num internal clock frequency: 24 MHz (32.768 kHz)
- num execution time: 41.6 ns (122.1 µs)
- ating temperature range: -40 °C to +85 °C Ifunction : 0 °C to +70 °C)

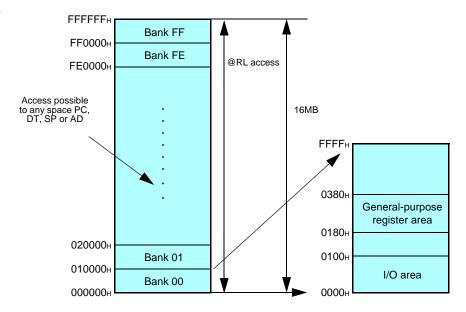
	Operating		Package		
Part number	power supply voltage (V)	LQFP (0.4 mm pitch)	LQFP (0.5 mm pitch)	PGA	Functions
⊙ MB90333		120P	120P	_	I/O ports: 94 Max. USB Full Speed function : Mini Host function (Hub not supported) Endpoint : 6 Max. μDMAC : 16 ch. Analog section:8/10-bit × 16 ch. Timebase timer (WDT): 18-bit × 1ch.
⊚ MB90F334	+3.0 to +3.6	120P	120P	_	Real time I/O: 16-bit input capture unit (ICU) × 4 ch. 16-bit output compare unit (OCU) × 4 ch. 16-bit free running timer × 1 ch. PWC timer : 16-bit × 1 ch. PPG timer : 8-bit × 6 ch. (16-bit × 3 ch.) Reload timer: 16-bit × 3 ch.
MB90V330		_	_	299C	UART : 4 ch. SIO : 1 ch. I ² C bus interface : 3 ch. External interrupts: 8 ch. Watch timer Low-power consumption modes:Sleep, stop, watch, sub,CPU intermittent operation, time base timer mode

Packages : P - plastic, C - ceramic

F²MC-16F Family Features

- About 3 times faster version of the F²MC-16 (MB90700 series) with object code upward compatibility
- · Various extended instructions including signed division
- Easy programming with plenty of data types, bit (1 bit), nibble (4 bits), byte (8 bits), word (16 bits), and long word (32-bit), and 25 different addressing
- Bank and linear support of 16Mbytes large memory space makes migration From external large memory space to single chip systems easy

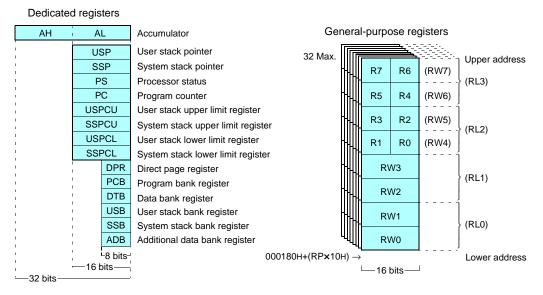
Memory space



Registers

Dedicated registers

General-purpose registers: 8 × 16-bit per bank, 32 banks Max.



- Pipeline processing using 8-byte cue (minimum instruction execution time: 62.5ns/16MHz)
- Function for checking stack area in real time.
- Powerful real time processing using 8-level hardware support priority interrupts and extended intelligent I/O service functions.
- Enhanced C language and real time operating system instructions (in SP indirect addressing, RETIQ, etc.)
- Number of basic instructions: 412

16-bit Proprietary F²MC-16F Family Addressing and Super-accumulator

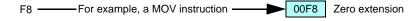
Main Addressing Modes (Can be used by transfer and arithmetic)

- Bit addressing
 Direct bit: I/O area (2Kbits) + area inside DPR page (2Kbits)
 Any bit within 64Kbytes may be specified.
- Indirect addressing

 @RWi, @RWi+, @RWi+disp16, @RLi+disp8, @RWj+disp8 (i = 0 to 3), (j = 0 to 7)
 @RW0+RW7
 @RW1+RW7
 @PC+disp16
 @A
 @SP+disp8
- Direct addressing R0 to R7, RW0 to RW7, RL0 to RL3 dir, addr16, io, addr24

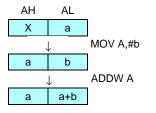
Super Accumulator

- 32-bit accumulator using AH:AL (16 bits:16 bits) as a pair.
- Data precision verification function



F8 ____ MOVX instruction ____ FFF8

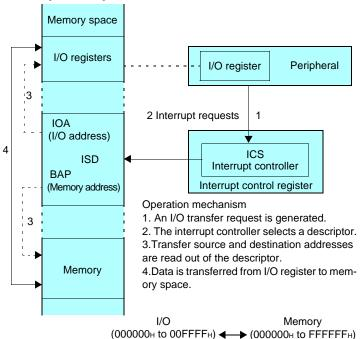
• Data keep function (available for data types of 16-bit word length and less)



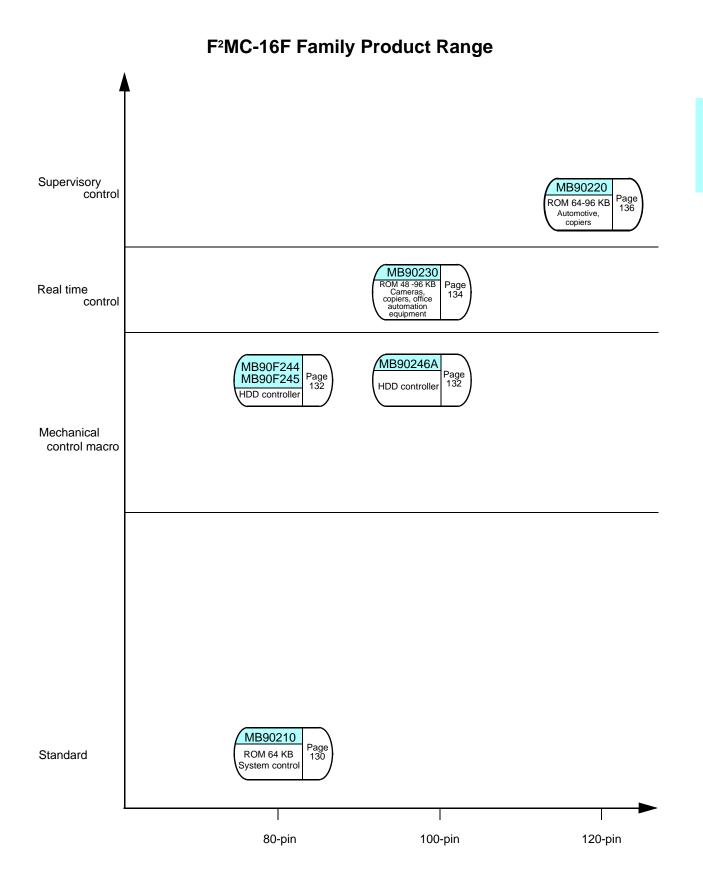
Sign extension

Extended Intelligent I/O Service (EI²OS)

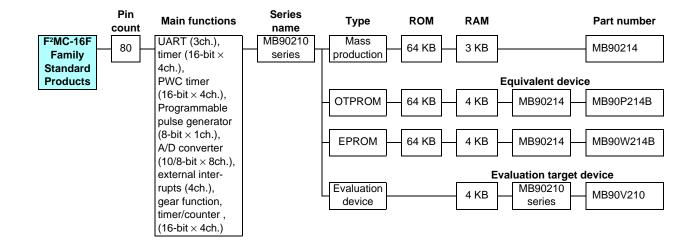
- In addition to programming being made easier, because there in no need to execute unnecessary program transfers higher speeds for transfer service response and overall system control are realized.
- •Since CPU micro-instructions execute transfer functions, multi-channel systems can be realized at no extra cost.
- •Since I/O transfers can be stopped when a condition is generated such as when invalid data is received, performance loss due to transfering unnecessary data can be avoided because there is no programming load.
- It is possible to specify incrementing or decrementing of buffer addresses and I/O register addresses can be specified.
- •It is possible to specify the entire 00 bank as I/O register addresses.
- •It is possible to specify the data counter to count up to 64K.
- Execution speed
 - From request to completion of transfer: $28 \text{ cycles} = 1.75 \mu s (@16 \text{ MHz})$



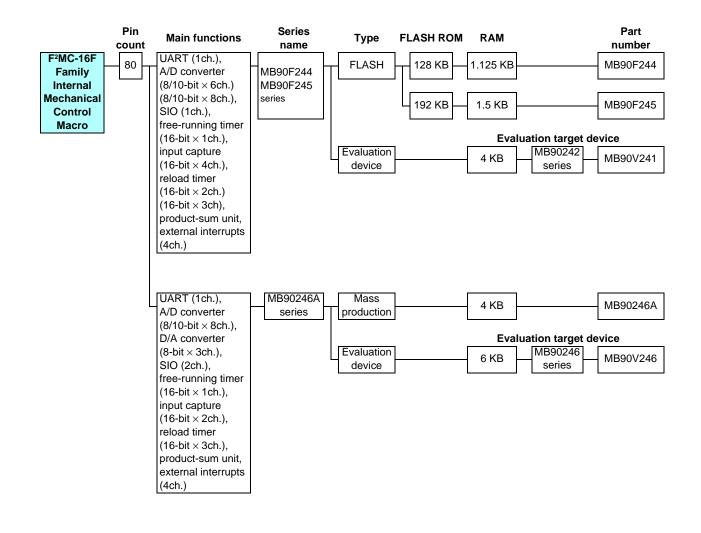
16-bit Proprietary F²MC-16F Family Product Range



16-bit Proprietary F²MC-16F Family Standard Products



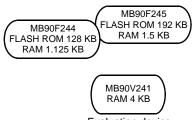
16-bit Proprietary F²MC-16F Family Internal Mechanical Control Macro



F²MC-16F Family Internal Mechanical Control Macro

MB90F244, MB90F245 Series

For HDD controller



- <Evaluation device>
- Maximum clock frequency MB90V241: 32 MHz MB90F244: 50MHz MB90F245: 64MHz
- Minimum execution time MB90V241: 62.5 ns MB90F244: 40ns MB90F245: 31.25ns
- Operating temperature range: MB90F244/F245: 0°C to +70°C

	Operating	Package			
Part number	Imber power supply voltage (V) LQFP TQF		TQFP	PGA	Functions
MB90F244	+3.3 ±0.3 +5 ±0.5	_	80P	-	I/O ports: 63 Max. (MB90F244) 58 Max. (MB90F245) Timebase timer (WDT): 18-bit × 1ch. UART: 1ch.
MB90F245	+3.3 ±0.3	-	80P	-	SIO: 1ch. Real time I/O: 16-bit input capture (ICU) × 4ch. 16-bit free-run timer × 1ch. Reload timer: 16-bit × 2ch.(MB90F245) 16-bit × 3ch (MB90F244/V241)
MB90V241	+5 ±10%	-	-	256C	Analog section: 8/10-bit A/D converter × 6ch.(MB90V241), 8ch. (MB90F244/F245) External interrupts: 4 Low-power consumption modes: Sleep, stop

Packages: P - plastic, C - ceramic

MB90246A Series

For HDD controller

MB90246A

RAM 4 KB



Maximum clock frequency: 16 MHz

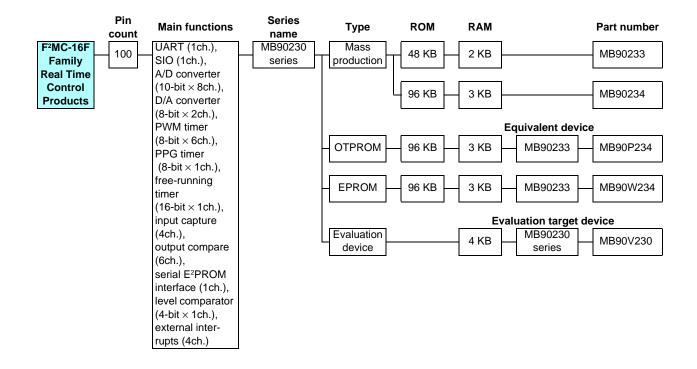
- Minimum execution time: 62.5 ns
- Operating temperature range: -30°C to +70°C

<Evaluation device>

	Operating	Package			
Part number	power supply voltage (V)	LQFP	PGA	Functions	
MB90246A	+5 +10%	100P	_	I/O ports: 57 Max. Timebase timer (WDT): 18-bit × 1ch. UART: 1ch. SIO: 2ch. Real time I/O:16-bit input capture (ICU) × 2ch. 16-bit free running timer × 1ch.	
MB90V246	+5 ±10%	_	256C	Reload timer: 16-bit × 3ch. Analog section:8/10-bit A/D converter × 8ch. 8-bit D/A converter × 3ch. Product-sum unit External interrupts: 4 Low-power consumption modes: Sleep, stop	

Packages: P - plastic, C - ceramic

16-bit Proprietary F²MC-16F Family Real Time Control Products

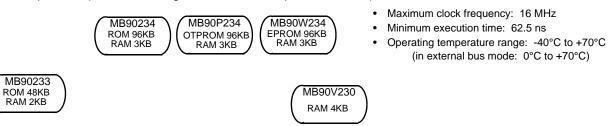


16-bit Proprietary F²MC-16F Family Real Time Control Products

F²MC-16F Family Real Time Control Products

MB90230 Series

Standard products (extended analog, camera control, copier control, etc.)

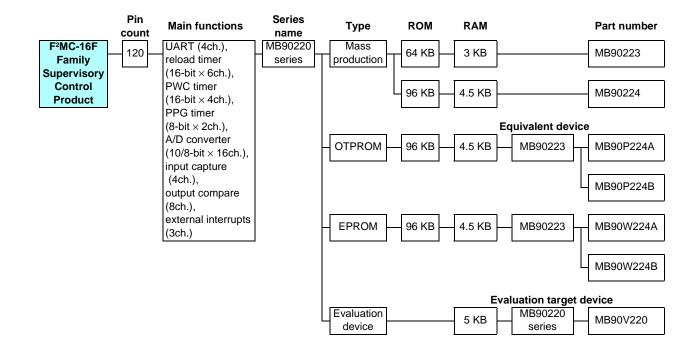


<Evaluation device>

	Operating	Pac	kage	
Part number	power supply voltage (V)	LQFP	PGA	Functions
MB90233		100P	_	I/O ports: 84 Max. Timebase timer (WDT): 18-bit × 1ch. PWM timer: 8-bit × 6ch. PPG timer: 8-bit × 1ch.
MB90234		100P	_	UART: 1ch. SIO: 1ch. Serial E ² PROM interface: 1ch.
MB90P234	+5 ±5%	100P	_	Communications prescaler: 1ch. Real time I/O: 16-bit timer × 1ch. input capture unit (ICU) × 4ch. output compare unit (OCU) × 6ch.
MB90W234		100C	_	Analog section: 10/8-bit A/D converter × 8ch. 8-bit D/A converter × 2ch. level comparator × 1ch.(with internal 4-bit D/A converter)
MB90V230		_	256C	External interrupts: 4 Low-power consumption modes: Gear function, sleep, stop started by hardware/software

Packages: P - plastic, C - ceramic

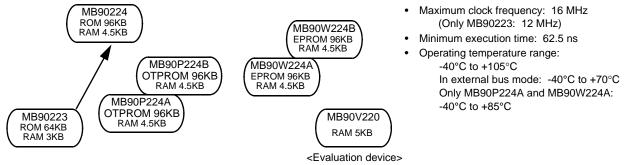
16-bit Proprietary F²MC-16F Family Supervisory Control Products



F²MC-16F Family Supervisory Control Products

MB90220 Series

For mechanical electronics control



	Operating	Pacl	kage	
Part number	power supply voltage (V)	QFP	PGA	Functions
MB90223		120P	_	I/O ports: 102 Max.
MB90224		120P	_	Timer/counter: 16-bit × 6ch. Timebase timer (WDT): 18-bit × 1ch. PPG timer: 16-bit × 2ch.
MB90P224A		120P	_	PWC timer: 16-bit × 4ch. UART: 4ch.
MB90P224B	+5 ±10%	120P	-	Real time I/O: 24-bit timer × 1ch. input capture unit (ICU) × 4ch.
MB90W224A		120C	-	output compare unit (OCU) × 8ch. Analog section: 10-bit A/D converter × 16ch.
MB90W224B		120C	_	Programming-protected RAM: 512 bytes External interrupts: 8 Low-power consumption modes: Gear function, sleep, stop started
MB90V220		-	256C	by hardware/software

Packages: P - plastic, C - ceramic

Development Environment Features

(1) Enhancement of development efficiency

- Provides integrated total environment SOFTUNE V3 Workbench (Manager + Debugger)
 SOFTUNE V3 Workbench (Manager + Debugger) integrates programming language and debugging tools to improve the efficiency of the code-compile-debug cycle.
- High programming efficiency C compiler support
 SOFTUNE C checker and C analyzer support
 Structured assembly language support
- High programming development efficiency Provides real time OS (SOFTUNE REALOS/907) Provides C library Support C language and assembly source debugging function
- Easy operation by multi windows
 SOFTUNE V3 Workbench (manager + debugger)
 SOFTUNE C checker
 SOFTUNE C analyzer
 SOFTUNE V3 REALOS/907 configurator

(2) Efficient system development tools

- Provides real time debugging using real target board
 Evaluation tool + SOFTUNE V3 Workbench emulator debugger
- Provides software debugging without target board SOFTUNE V3 Workbench simulator debugger

(3) Total development environment

- Personal computer (IBM-PC)
- ICE tool (MB2140A series)

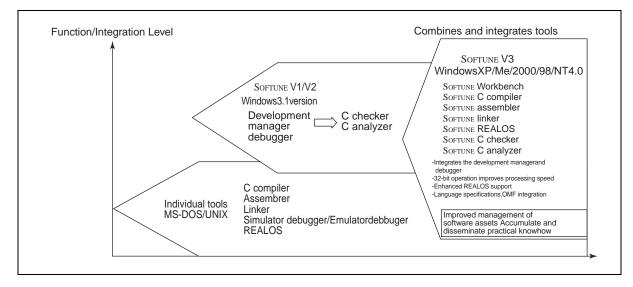
(4) Conformity with standards

Improves versatility and portability of software resource

- C language: conforms to ANSI standard
- C library: conforms to ANSI standard
- Real time OS: conforms to µITRON specification

SOFTUNE V3

1. The SOFTUNE Integrated Development Environment



2. SOFTUNE V3 Structure and Features

Workbench Integrated project manager and debugger modules

Errors can be corrected on the fly, as they are discovered, and the resulting code can be debugged on the spot.

A variety of tools to support C-language coding

"C Checker" confirms code operation and "C Analyzer" analyzes the code's structure.

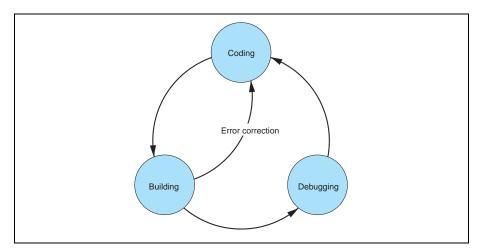
Includes such tools as Configurator and Analyzer to facilitate the use of REALOS, which conforms to the μ ITRON specifications(Analyzer:under development).

(1) Removing the Annoying Settings which are Part of Program Development

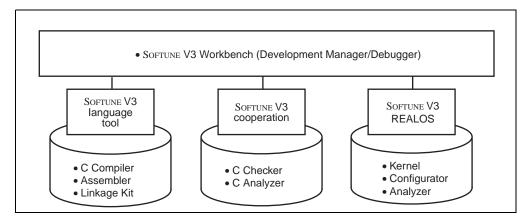
Developing programs for different systems requires the programmer to edit source code, perform actual builds and confirm program operation (debug). Finally, the programmer returns to the editing process to incorporate necessary changes, as indicated by debugging results.

SOFTUNE V3 is an integrated developing environment which is designed to perform such repetitive processes smoothly and efficiently. It is the third generation of SOFTUNE, which has evolved to meet various needs of our customers.

(2) Program Flow



(3) Structure of SOFTUNE V3

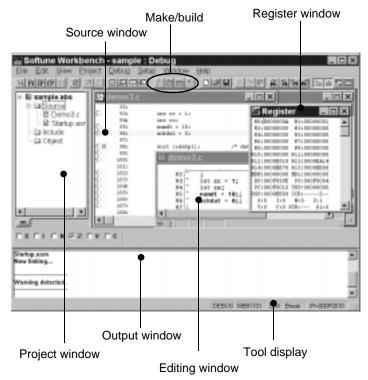


(4) Environment with SOFTUNE V3

The Efficient and Easy-to-Use Integrated Developing Environment

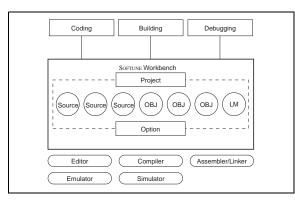
Program development requires repeated editing, make/build, and debugging operations. Performing these functions smoothly and effectively contributes to improved efficiency.

The SOFTUNE V3 integrated developing system is designed to meet program developers' numerous demands, while ensuring ease of use.



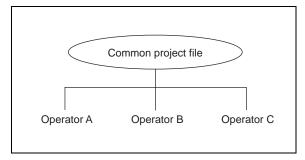
3. Manager Functions

Software programming proceeds according to the "project file," which contains all the information needed for program development.



(1) Effective Project Usage

Whether working alone on several projects simultaneously or developing a project as a group, project files can be used to create a simple developing environment.



(2) Extremely Easy to Use

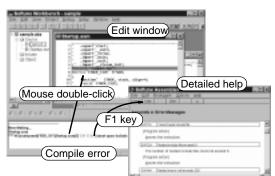
Built-in Editor

The built-in editor comes complete with many useful functions, such as visual keyword emphasis and auto-indent.

- Error Jump and On-line Help
 Errors that occur during builds are displayed in the output window at the bottom of the screen.
 To make a "Tag-jump" Double-click Mouse.Once on the error press "F1 key" for a more detailed error display.
- Cooperation with Commercially Available Editors
 To meet developers' requests to use editors to which
 they are accustomed, SOFTUNE can be configured to use
 the following commercially available
 editors:(Codewright32, TextPAD32 and others)

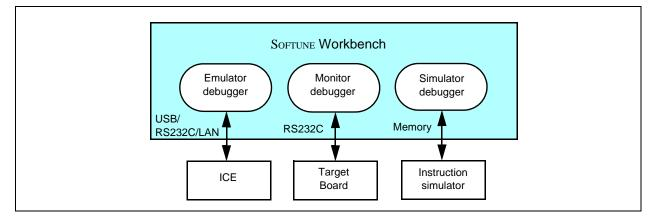
(3) Customizable Environment

When sharing files, cooperation with source generation management tools is assured, and file type conversion tools are called up, so that each person can operate in his or her own customized developing environment.



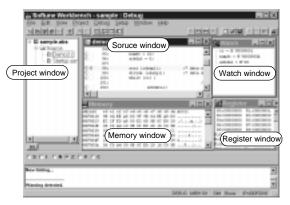
4. Debugger Function

SOFTUNE Workbench supports three debuggers that are needed at various stages of development. The appropriate debugger environment can be selected to match the situation.



(1) Easy-to see Screen Information

The user can freely change the screen layout by selecting the necessary windows. In addition, the displayed information can be selected to provide only the infomation that is necessary.



(2) Simple Environment Setting

• Debugging Environment: Setup Wizard

The setup wizard supports the selection of communication lines with emulation pods and boards, as well as window settings.

• MCU Operating Environment

The so-called "CPU information file," which contains the information required to support all MCUs, is provided as standard. Necessary information such as I/O port locations, ROM/RAM capacity and initial addresses can be set automatically.

• Saving and Restoring the Debugging Environment

Previous debugging environment specifications, such as window locations, breakpoint settings, and memory mapping information, are saved, so that these settings are restored the next time the program is initiated.

5. Cooperation

In cooperation with SOFTUNE Workbench, the following SOFTUNE components help improve the quality of C-language programming, which greatly increases reviewing and documentation efficiency.

1) SOFTUNE C Checker

Designed to meet the following requests from beginners through advanced users:

- Eliminate all coding mistakes.
- Review programs quickly and efficiently.
- Enable even C-language beginners to create quality code.
- Maximize coding skills.
- Use software assets on Fujitsu CPUs.

The SOFTUNE C Checker checks code for maintainability, methods of expanding specifications and transportability; indicates areas where quality and performance could be improved; and reports these results to the user. The user can then review the C-language code.

(1) Outline

Recent software for embedded microcontrollers has been developed in the C language. However, it is difficult to understand messages output from a compiler unless the language specifications are well known. This development support tool checks C-source programs to display and print advice for better quality and performance. It also has a facility for selecting necessary advice carefully.

(2) Features

- · Outputs advice suitable for objectives: Portability, coding error, performance, porting to Fujitsu CPU
- · Allows customization to a programmer level.
- · Works with C compilers for Fujitsu microcontrollers.
- Provides easy operation and simple display over a GUI.

(3) Advising Function

The following pieces of advice are given. "Reason of check", "Example of program", "Suggestion of correction", and "One-point advice" are displayed and explained for each check item.

Portability

This tool makes a close check on the items "processing-definded operation" and "undefined operation" which can be a problem in portability in the ANSI standard.

It also gives an explanation of the operation of C compilers (Fcc911, Fcc907 and Fcc896) for Fujitsu microcontrollers.

For example, the tool gives the user proper advice on many problems (such as a data type acceptable to a structure, code, and its arrangement at the time of porting).

Coding error

This tool indicates the items which are not wrong in the language specifications but may cause an error and the items which are logically inconsistent.

For example, the equivalent expression "if (a==0)" in the if statement is likely to be typed as the assignment expression "if (a=0)" by mistake. Most compilers cannot detect such an error.

Performance

This tool indicates the items which generally provide better performance and the items which are essential and effective for the FR family and F^2MC-16 family.

Stress is especially, put on the detection of object size reduction which can be a problem in software for embedded microcontrollers.

For example, if a function return value is a structure of the double type, an area is reserved for the return value and an object to be transferred to the area is output.

This tool advises the user to transfer the function return value by a pointer and largely reduce the objects size. Porting to Fujitsu CPU's

This tool advises the user what to consider in porting exsting software from other makers' CPU to Fujitsu CPU in the FR family and F²MC-16 family.

For example, in porting software resources created for the F^2MC-16 family to the FR family, this tool advises the user to delete the expansion specifications (__far, __near, and __direct etc.) inherent to the F^2MC-16 family.


· Indicated messages output

Terrine Contrator Temperature Andrea I Vieta Andrea I Vieta Andrea I Vieta Andrea I Vieta Andrea I Vieta	Filini	
Caller to Acaly - Diffection Contract Version Memory - Diffection	1070480	

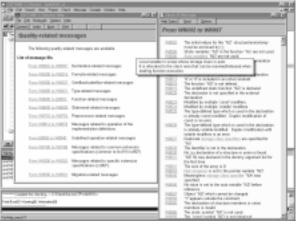
• Coding error indicated and advice displayed



• Advice for porting to Fujitsu C compilers displayed



Quality-related massages listed



2) SOFTUNE C Analyzer

Designed to meet the following user situations:

- One wishes to examine a program's structure or processing, but the programmer is absent or documentation is unavailable.
- During program development, one wishes to create a structural program while taking into account structure and processing.
- One wishes to examine the range of effects caused by program modification.
- One wishes to create a program's internal documentation.
- One wishes to explore the possibilities of a more efficient program.

The structure and usage of data in a C-language source program are displayed visually, and the internal data structure, functional tree, stack usage and other infomation can be acquired and stored in a file.

(1) Outline

Recent software (ROM) for embedded microcontrollers is increasingly extending its development scale. This situation is created from development by many programmers, diversion of exsting resources, and use of package programs.

This development support tool statically analyzes the C-source program to visually display and print the function-tofunction structure, reference data, and statistical data. This tool creates data necessary for design and maintenance, as well as having a feature peculiar to C compilers for Fujitsu microcontrollers (a feature of calculating the maximum amount of stacks used), considering its embedded feature.

(2) Features

- Displays and prints the function-to-function structure, reference data, and statistical data.
- Supports the embedded capability of C compilers for Fujitsu microcontrollers.
- Provides easy operation and simple display over a GUI.

(3) Explanation of Features

The following data is enabled for development, maintenance, and higher porting efficiency.

Graphic flow

This feature diplays the "call" function in the block structure way. It also allows the display of the entire function and calls from any function and the retrieval of functions.

Logic flow

This feature visually displays the internal structure of the C-source program. For example, it shapes the control structure of **for** and **switch** statements and structure declarations. A jump feature for retrieval by functions, variable, tag, and macro names is also provided.

• Displaying statistical data

This feature displays the complexity and line count of a programs every function, the source of destination function name, and the count of appearances of *if*, *for* and *asm* statements, etc.

Displaying argument data

This feature displays data about the function-called file name and line number, the return value of the declared function, and the type of argument. It also checks the adjustability of dummy arguments with actual arguments.

- Displaying cross-reference data This feature displays functions, variables, tag and macro declarations in its function and its line number.
- Displaying global data

This feature displays the function using global variables. It also detects unused global variables.

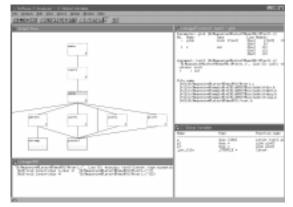
- Program checking This feature checks and displays the adjustability of dummy arguments with actual arguments.
- · Calculating the maximum amount of stacks used

This feature calculates and displays the amount of stacks used in the entire function, as well as in any function. This calculation is made on the basis of the output of C compilers (Fcc911s, Fcc907s and Fcc896s) for Fujitsu microcontrollers (FR family, F²MC-16 family and F²MC-8L family).

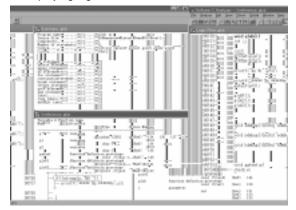
· Displaying graphic flow



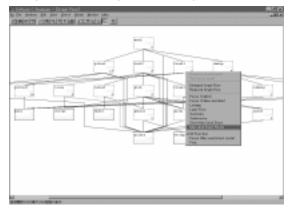
• Displaying logic flow (focus), argument and global data



• Displaying logic flow, statistical and cross-reference data



• Displays stack use volume (green numbers) and largest stack configuration (orange numbers)

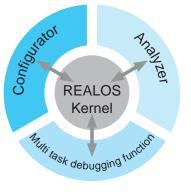


6. µITRON-Compliant Real Time OS for F²MC-16L/16LX/16F Family(SOFTUNE REALOS/907)

(1) Overview

REALOS/907 is the real time OS for the F²MC-16L/16LX/16F family of Fujitsu proprietary 16-bit MCUs, conforming to the μ ITRON 2.01 specifications.

- Features
 - Preatures µITRON 2.01 compliant System design customized for 16-bit MCUs for control purposes In-line expansion of system call functions High-speed interrupt processing Providing a sample program Support for REALOS configurator Support for multi task debugger function Support for REALOS analyzer



• REALOS/907 specifications

Name	Description
Target CPU	F ² MC-16L/16LX/16F family
Maximum number of task	255
Maximum number of priority levels	16
Scheduling method	Priority-base, event-driven type
Number of system calls	46
Complying specifications	µITRON 2.01 specifications
Kernel coding	Assembly language
Application coding	C and assembly languages
Kernel size	About 0.8 KB (resident) to about 5.9 KB (maximum configuration)

(2) Configuration

Kernel

The kernel of the real time OS provides its basic functions. It is an event-driven, multitasking real time OS. The functions to be used by application programs can be selected as system calls.

System calls

Function Instruction		Description	
	sta_tsk	Start task	
	ext_tsk	Exit local task successfully	
	ter_tsk	Terminate remote task forcibly	
Task management functions	chg_pri	Change task priority	
-	rot_rdq	Rotate task ready queue	
	get_tid	Get local task ID	
	tsk_sts	Reference for task status	
	sus_tsk	Move the task to the suspended state	
	rsm_tsk	Resume the task in the suspended state	
	frsm_tsk	Forcibly resume the task in the suspended state	
Task-supplied synchronization functions	slp_tsk	Move the task into the wait state	
	wai_tsk	Move the task into the wait state for a given time	
	wup_tsk	Wake up the task in the wait state	
	can_wup	Cancel the wakeup request of the task	
	set_flg	Set a single-bit event flag	
	set_flg	Set a single-word event flag	
	clr_flg	Clear a single-bit event flag	
	clr_flg	Clear a single-word event flag	
	wai_flg	Wait for a single-bit event flag (no clear)	
	wai_flg	Wait for a single-word event flag	
	cwai_flg	Wait for a single-bit event flag (clear)	
	pol_flg	Poll a single-bit event flag (no clear)	
	pol_flg	Poll a single-word event flag	
Synchronization/transmission functions	cpol_flg	Poll a single-bit event flag (clear)	
	flg_sts	Reference event flag status	
	sig_sem	Signal operation to the semaphore (V instruction)	
	wai_sem	Wait operation to the semaphore (P instruction)	
	preq_sem	Poll and request the semaphore resources	
	sem_sts	Reference the semaphore status	
	snd_msg	Send data to the mailbox	
	rcv_msg	Wait for the receive from the mailbox	
	prcv_msg	Poll and receive message from the mailbox	
	mbx_sts	Reference the mailbox status	
	ret_int	Return from interrupt handler	
Internet meneration of the other	 ret_wup	Return to the interrupt processing for task wakeup	
Interrupt management function	chg_ilv	Change the interrupt level	
	ilv_sts	Reference the interrupt level status	
	get_blk	Wait for the receiving of the fixed length memory block	
Management	pget_blk	Poll and get fixed length memory block	
Memory pool management functions	rel_blk	Release the fixed length memory block	
	mpl_sts	Reference the memory pool status	
	set_tim	Set system clock	
	get_tim	Reference system clock	
	def_cyc	Define cyclic handler	
Time menone the stime	act_cyc	Activate/control cyclic handler	
Time management functions	cyh_sts	Reference cyclic handler status	
	def_alm	Define alarm handler	
	alh_sts	Reference alarm handler status	
	ret_tmr	Return from timer handler	
System management function	get_ver	Get version number	
	J		

(3) REALOS Configurator

The configurator helps when setting conditions for creating the REALOS kernel, Necessary settings are made according to the display on the configurator screen, simplifying kernel configuration.

(4) Multitask Debugging Function

The following debugging functions are supported, which are necessary for configuring a system using REALOS.

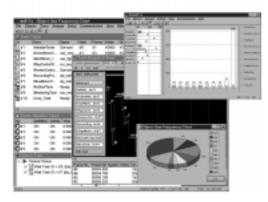
- · Displaying object conditions
- Issuing a system call
- Track trace function
- Breaking a system call
- Breaking a task dispatch

	n Menn Sena Sena Wenter Men Al- Englistisci	871
ind Factor		3
		In his Horse

(5) REALOS Analyzer

The performance of the system by which REALOS is built in and the state transition of the tasks are analyzed and displayed to Graphically.

- Task transition flow, transition tree
- Task status, stack monitor
- Analyzed o fexecution time
- Object or cue list



SOFTUNE V3 Support Software Product List

	Software		Part number *1		Remarks
PackProducts	Softune V3 Professional Pack	SP3607Z008-P01	_	_	Softune V3 workbench Softune V3 C compiler Softune V3 assembler pack Softune V3 analyzer set Softune V3 checker
	SOFTUNE V3 workbench	SP3607W008-P01	_	_	Integrated Manager and debugger functions
	SOFTUNE V3 C compiler	SP3607C008-P01	SP2707C018	SP3607C008-P01	ANSI standard conforming
ts	SOFTUNE V3 assembler pack	SP3607K008-P01	SP2707K018	SP3607K008-P01	Object format converter Assembler, linker, librarian,
Individual Products	Softune V3 analyzer	SP3691X008-P01	—	—	For the FR, F ² MC-16, and F ² MC-8L
idual F	SOFTUNE V3 C checker	SP3691Y008-P01	—	—	For the FR, F ² MC-16, and F ² MC-8L
Indiv	Real time OS SOFTUNE V3 REALOS/907 basic	SP3607M008BA	_	_	Kernel (source code provided) Configurator, analyzer
	Real time OS SOFTUNE V3 REALOS/907 evaluation	SP3607M008EV	_	_	Kernel (no source code) Configurator, analyzer For evaluation
Co (IC	mpatible emulator hardware E)	MB2140 series - MB2141A/B - MB2145-506/507 MB2147 series - MB2147-01 - MB2147-10/20	_	_	_
ers *2	Operating machine	FMV and similar IBM compatibles	Workstation SunSPARC	Workstation HP90000/7000	_
Personal computers *2	Operating OS *4	WindowsXP WindowsMe Windows2000 Windows98 WindowsNT4.0	Solaris2.5 or higher	HP-UX10.0 or higher	_
Ре	Media		CD-ROM *3		

*1: The product code suffix (Pxx) indicates the number of licenses. Licensing of each product is available in a number of forms(3,5or10copies).

*2: Pentium or higher CPU recommended. 64MB or more memory recommended.200MB of a disk capacity is required. The part number is an ordered number of the newest version.

*3: An electronic manual (PDF format) is provided with each product (Japanese and English). Printed manuals are sold separately.

*4: Operating OS corresponds to Japanese and English.

F²MC-16L/16LX/16F Family Evaluation Tools (MB2141B)

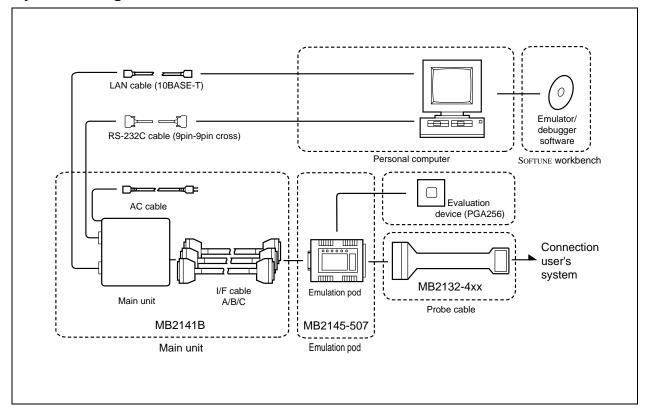
Features

- Microcontroller operating voltage : +2.7V to +5.5V The range (Max. and Min.) of Microcontroller operating voltage and operating freqency depend on each Microcontroller. See the document including Data Sheet and check the range of Microcontroller operating voltage and operating freqency.
- Supports debugging of source level (assembly and C languages, a mixed indication)
- Simplified graphic interface operation execution using pull-down menu and buttons
- On-The-Fly function (commands can be run during microcontroller execution)
- Powerful real time trace function
- Displays source codes, variables, register, memory and trace on multi windows
- Event trigger allows a wide range of conditions to be specified (× 8)
- Sequential control in 8 conditions and 8 levels

Performance measurement function(measurement of execution speed between two points, iteration count measurement)

- Co coverage measurement function (program execution coverage rate measurement)
- Host I/F (standard accessories) : RS-232C (115 Kbps) , LAN (10BASE-T)

System configuration



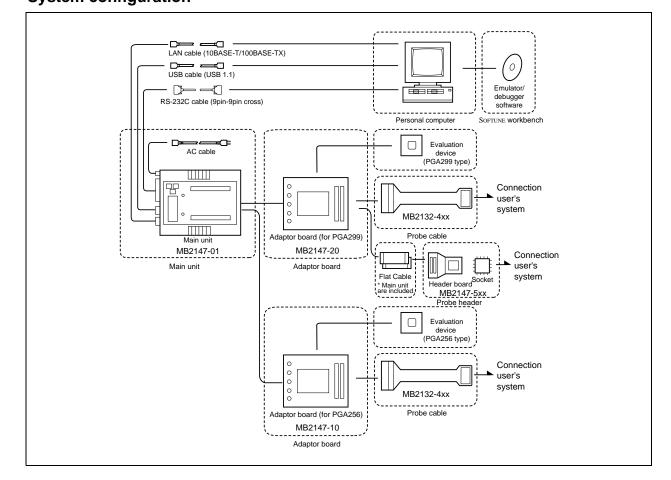
System Overview



F²MC-16L/16LX/16F Family Evaluation Tools (MB2147-01 High speed version)

Features

- Microcontroller operating frequency : max 25 MHz
- Microcontroller operating voltage : +2.7V to +5.5V The range (Max. and Min.) of Microcontroller operating voltage and operating freqency depend on each Microcontroller. See the document including Data Sheet and check the range of Microcontroller operating voltage and operating freqency.
- Emulation memory : 1 M \times 4 area
- Supports debugging of source level (assembly and C languages, a mixed indication)
- Simplified graphic interface operation execution using pulldown menu and buttons
- On-The-Fly function (commands can be run during microcontroller execution)
- Powerful real time trace function
- · Displays source codes, variables, register, memory and trace on multi windows
- Event trigger allows a wide range of conditions to be specified (code \times 8 / data \times 8)
- Sequential control in 4 conditions and 3 levels
- Co coverage measurement function (program execution coverage rate measurement)
- Host I/F (standard accessories) : RS-232C (max 115 Kbps) , LAN (10BASE-T, 100BASE-TX) , USB 1.1



System configuration

System Overview



	Name	Part	Remarks	Cable		
Main unit		MB2141B	Same for all F ² MC-16L/16LX/16F family. (evaluation device : PGA256) Power supply voltage : AC100V or AC200V Host I/F : RS-232C, LAN (10BASE-T) Dimensions : 210mm (width) \times 297mm (depth) \times 77mm (height) Weight : 2.9 kg Includes : manual, AC cable \times 1, I/F cable \times 3			
Emulation pod *4		MB2145-507	For the F ² MC-16L/16LX/16F family. (evaluation device : PGA256) Dimensions : 158mm (width) × 126mm (depth) × 38mm (height) Weight : 0.5 kg Includes : manual			
Adap	otor for MB90M405	MB2145-910	For MB90M405 series.			
High speed version main unit		MB2147-01	Same for all F ² MC-16L/16LX family. (evaluation device : PGA256, PGA299) Power supply voltage : AC100V or AC200V Host I/F : RS-232C, LAN (10BASE-T, 100BASE-TX) , USB 1.1 Dimensions : W150 \times D210 \times H46 mm Weight : 1.0 kg Includes : manual, AC cable \times 1, flat cable(10/20cm) \times 2			
Adaptor board (evaluation device : for PGA256)		MB2147-10	For F ² MC-16L/16LX family (evaluation device : for PGA256) Dimensions : W110 \times D199 \times H20 mm Weight : 0.2 kg			
High speed version adaptor board (evaluation device : for PGA299)		MB2147-20	For F ² MC-16LXfamily high speed type (evaluation device : for PGA299) For MB90340/390/480/800 series Dimensions : W110 \times D199 \times H20 mm Weight : 0.2 kg Includes : manual			
υ	For LQFP-48 0.5mm pitch □7 × 17 mm	MB2132-466	For MB90385 series. Package code:FPT-48P-M26 Includes : - NQPACK048SD , HQPACK048SD * ³ NQPACK048SD enables ICE probe cable connection and mounted IC evaluation. - manual	HQPACK0048SD NQPACK048SD		
Probe cable		MB2132-433	For MB90660A series. Package code:DIP-64P-M01 Includes : manual	-		
	For SH-DIP-64	MB2132-434	For MB90460/560 series. Package code:DIP-64P-M01 Includes : manual	(Continued)		

(Continued)

	Name	Part	Remarks	Cable
	For LQFP-64	MB2132-433	For MB90660A series. Package code:FPT-64P-M09 Conversion adapter (64SD-64QF2- 8L) is separately required.* ² Made by Sun Hayato Co. Ltd. Includes : manual	64SD-64QF2-8L
Probe cable	0.65mm pitch	MB2132-461	For MB90460/495/560/565 series. Package code:FPT-64P-M09 Includes : - NQPACK064SB, HQPACK064SB140 * ³ NQPACK064SB enables ICE probe cable connection and mounted IC evaluation. - manual	HQPACK064SB140 NQPACK064SB
	For LQFP-64 0.65 mm pitch □12 × 12 mm	MB2132-493	For MB90330/MB90335series. Package code:FPT-64P-M09 Includes : - NQPACK064SB, HQPACK064SB140 * ³ NQPACK064SB enables ICE probe cable connection and mounted IC evaluation. - manual	HQPACK064SB140 NQPACK064SB
	For QFP-64 1.0mm pitch □14 × 20mm	MB2132-434	For MB90460/495G/560/565 series. Package code:FPT-64P-M06 Conversion adapter (64SD-64QF-8L) is separately required. * ² Made by Sun Hayato Co. Ltd. Includes : manual	64SD-64QF-8L
	For QFP-80 0.8mm pitch □14 × 20mm	MB2132-454	For MB90670 series. Package code:FPT-80P-M06 IC149-080-012-S5 is separately required. *1 Made by Yamaichi Electronics Inc. Includes : manual	QFP-80, IC149-080-012-S5
	For LQFP-80 0.5mm pitch □12 × 12mm	MB2132-444	For MB90670 series. Package code:FPT-80P-M05 TQPACK080SD and TQSOCKET080SDG are separately required. * ³ Made by Tokyo Eletech Ltd. Includes : manual	TQSOCKET080SDG TQPACK080SD

(Continued)

	Name	Part number	Remarks	Cable
	For QFP-100	MB2132-457	For MB902xx/4xx/5xx/6xx series. Package code:FPT-100P-M06 IC149-100-□14-S5 is separately required. *1 Support power supply one system . Not support power supply two sys- tems. Made by Yamaichi Electronics Inc. Includes : manual	QFP-100, IC149-100-□14-S5
	0.65mm pitch □14 × 20mm	MB2147-582 (under development)	For MB90340/800 series. Package code:FPT-100P-M06 Includes : - NQPACK100RB, HQPACK100RB 179 * ³ NQPACK100RB enables ICE probe cable connection and mounted IC evaluation. - manual	HQPACK100RB179
Probe cable		MB2147-581	For MB90340 series. Package code:FPT-100P-M05 Includes : - NQPACK100SD, HQPACK100SD *3 NQPACK100SD enables ICE probe cable connection and mounted IC evaluation. - manual	HQPACK100SD
Probe	For LQFP-100 0.5mm pitch □14 × 14mm	MB2132-496	For MB902xx/4xx/5xx/6xx series. Package code:FPT-100P-M05 Includes : - NQPACK100SD, HQPACK100SD *3 NQPACK100SD enables ICE probe cable connection and mounted IC evaluation. - manual	HQPACK100SD NQPACK100SD
		MB2132-457	For MB902xx/4xx/5xx/6xx series. Package code:FPT-100P-M05 Conversion adapter (100QF- 100SQF-16F) is separately required.* ² Made by Sun Hayato Co. Ltd. Support power supply one system . Not support power supply two sys- tems. Includes : manual	LQFP-100, 100QF-100SQF-16F
	For QFP-120 0.8mm pitch □28 × 28mm	MB2132-458	For MB90220/260 series. Package code:FPT-120P-M03 IC149-120K-13449-B0 is separately required. ^{*1} Made by Yamaichi Electronics Inc. Includes : manual	QFP-120, IC149-120K-13449-B0 (Continued)

(Continued)

(Continued)

	Name	Part number	Remarks	Cable
cable	For LQFP-120 0.4 mm pitch □14 × 14 mm	MB2132-491	For MB90330 series. Package code:FPT-120P-M05 Includes : - NQPACK120SE, HQPACK120SE * ³ NQPACK120SE enables ICE probe cable connection and mounted IC evaluation. - manual	HQPACK120SE NQPACK120SE
Probe cable	For LQFP-144 0.4mm pitch □16 × 16mm	MB2132-471	For MB90370 series. Package code:FPT-144P-M12 Includes : - NQPACK144SE, HQPACK144SE * ³ NQPACK144SE enables ICE probe cable connection and mounted IC evaluation. - manual	HQPACK144SE NQPACK144SE

For QFP-80 (lead pitch: 0.8 mm, body size: 14 × 20 mm): IC149-080-012-S5 For QFP-100 (lead pitch: 0.65 mm, body size: 14 × 20 mm): IC149-100-∐14-S5

(\square = "0": No positioning post, \square = "1": positioning post provided)

pin tips) of

For QFP-120 (lead pitch: 0.8 mm, body size: 28 × 28 mm): IC149-120K-13449-□

			$(\Box = "0": No positioning post, \Box = "1": positioning post provided)$
Conta	ct for details:		
	•USA:		Yamaichi Electronics Inc. TEL(408)4520797
	 Europe 	Denmark:	Elmatok A.S. TEL(65)351446
	•	England:	Radiatron Components Ltd. TEL(01)8911221
		•	AB Connector Ltd. TEL(0604)712000
		Finland:	Dualtek Oy TEL(80)8019911
		France:	Manudax-France TEL(1)4342-2050
		Germany:	Macrotran AG TEL(089)4208148
		-	Glyn GmbH TEL(49)61278077
			Connector Service GmbH TEL(089)429277
		Italy:	Eurosab International s.r.I TEL(02)93169781
		Spain:	S.A Generalde Imporciones Electronicas TEL(1)416-92-61
		Sweden:	Bexab Electronics TEL(08)7680560
		Switzerland:	SIcovend AG TEL(01)8303161
	•Asia	Singapore:	Yamco Electronics Pte Ltd. TEL(336)6522
		Korea:	Asia Yamaichi Electronics, Inc. TEL(02)482-7263
		Taiwan:	Sing Way Co. TEL(02)718-5971
			Joung Lai Trading Co. Ltd. TEL(02)754-1022
			pter from Sun Hayato Co. Ltd.
Conve	ersion adapter for	LQFP-100: QFP-1	00 (0.65 mm, 14 × 20 mm) → LQFP-100 (0.5 mm, 14 × 14 mm,
			product no. 100QF-100SQF-16F)
			-64 \rightarrow LQFP-64 (0.65 mm, 12 x 12 mm, product no. 64SD-64QF2-8L)
Conve	ersion adapter for	QFP-64 (lead pitch	: 1.0 mm): SH-DIP-64→ QFP-64 (1.0 mm, 14 × 20 mm,
			product no. 64SD-64QF-8L)
			ato Co. Ltd. FAX(81)3-5396-9106
		es TQ-pack or NQ-p	
Note:			board pattern design because the position of the board connector part (the flat section at the
		differs from the mas	s production product package (the NQ-pack pins are shifted a few millimeters inwards).
Conta	ct for details:		
	•USA:		Daimaru New York Co. TEL(212)575-0820/0821
			OESS Co. Head Office TEL(201)288-4422
			OESS Co. Los Angeles Office TEL(714)220-1878
			OESS Co. San Jose Office TEL(408)441-1855
	•Europe	Germany:	OESS GmbH TEL(06106)75013
	•Asia	Hong Kong:	Daimaru Kogyo, Ltd. Hong Kong Office TEL(852)8939457/8939108
		Singapore:	Daimaru Kogyo, Ltd. Singapore Office TEL(65)2251636
	Taluxa Elatad		

Osaka office TEL(81)6-244-6675 *4:Fujitsu has stopped manufacturing the conventional emulation pod MB2145-506 and developed the MB2145-507 as succeeding version in it's place. The emulation memory for the MB2145-507 has been enhanced to 3.5 Mbytes (64 Kbytes × 56 banks) from the conventional MB2145-506 (448 Kbytes: 64 Kbytes × 7 banks).


The MB2145-507 allows the emulation memory, which enables high-speed emulation of internal ROM to be expanded up to 512 KB(64 KB × 8 bank). The conventional MB2145-506 only allowed up to 256 Kbytes (64 Kbytes × 4 banks) for high-speed emulation.

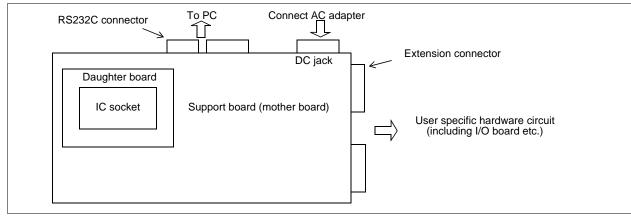
TEL(81)3-5295-1661

Tokyo Eletech Co. Ltd.

Support Board for the F²MC-16LX Family

- Evaluation of the F²MC-16LX Family can be performed in both single chip and external bus modes using the MB2141B emulator/debugger.
- User specific hardware circuits can be incorporated via the connectors on the support board.
- The configuration when used with the MB2141B emulator/debugger is: MB2141B + MB2145-507 + Evaluation device(MB90V550A) +
 - MB2132-457 + support boad
- Support board for connection





Compatible MCU	Support board(mother board)	Daughter board	Hardware configuration
F ² MC-16LX family MB90550A	MB2176-01E (AC adapter is not attached)	MB2176-10	FLASH memory SRAM LED RS-232C connector I/O connector

• Specifications of support board (mother board)

ltem	Description	Remarks	
MCU	F ² MC-16LX family MB90550A	-	
	Flash memory : 1MB	256 K × 16 × 2	
Memory	SRAM : 256KB	128 K × 8 × 2	
	EEPROM : 1024 bits	1 K × 1 × 1	
	96-pin DIN connector × 2	For connection to daughter board	
Connector	D-SUB 25 pins × 2	External UART × 1, UART for internal MCU × 1	
	96-pin half pitch × 2	For extension bus	
	Rotary switch × 12	For memory bank select	
Switch	8-bit DIP switch × 2	For functional switching	
Switch	Push switch × 2	For Reset/external interrupt	
	Slide switch x 1	For turning on power	
Buzzer	Separate excitation type × 1	Connect to reload timer output	
LED	Status display Orange x 1, Red x 1, Green x 1	Settable for enable/disable for green/red LEDs	
Land	Signal line monitor land	Available for each signal line	
Power supply	Supplied by AC adapter	Generated for +5V, +3V, being on-board regulated	

MB2000 : CAN FLASH EVALUATION BOARD

The Flash/CAN100 board was developed, in order to allow a fast software design start for customers wishing to use Fujitsu Flash and / or CAN MCUs in the 100-pin QFP package. Since Fujitsu in-circuit emulators require a target system that provides Vcc and Gnd, as well as an oscillation circuit, that enables customers to start development or evaluation work straight away without having to wait for their own target hardware.

Features

- 100-pin socket adaptor for device or emulator connection
- On-board regulator allows for a 7-14V unstabilised external DC power supply
- 5V and 3.7V internal power supply available for emulator
- Two high-speed CAN drivers
- RS232 interface
- · All MCU pins brought out twice to external connectors
- Optional sub-clock
- RST, HST push-button
- 8 test LEDs
- External reset via RS232

The Flash/CAN100 is supplied with the MB90F598 single-CAN and 128 KByte flash microcontroller. It is capable of supporting all of the following device types:

- MB90540 = MB90V540, MB90F543, MB90543
- MB90545 = MB90V540, MB90F549, MB90F548, MB90548
- MB90550A = MB90V550A, MB90F553A, MB90553A
- MB90580 = MB90V580, MB90F583B, MB90583B
- MB90590 = MB90V590, MB90F594A, MB90594, MB90F591, MB90591
- MB90595 = MB90V595, MB90F598, MB90598

The order code for the kit is FLASH-CAN2-100P-M06 and it is delivered with:

- The Flash/CAN100 board itself
- Two 50-pin socket connectors
- Power supply connector
- MB90F598 128kB Flash microcontrollers
- 11 Jumpers
- 1 socket adapter cover
- English documentation

F²MC-16L/16LX/16F Family Adaptors

• Programming adaptors for one-time PROM microcontrollers and EPROM microcontrollers

OTPROM/FLASH microcontrollers	Package (le	eadpitch, body size) (mm)	Package code	Adaptor socket
MB90P214BPF	QFP-80	(0.80 mm, \Box 14 $ imes$ 20 mm)	FPT-80P-M06	ROM-80QF-32DP-16F *1
MB90W214BZF	QFP-80	(0.80mm, \Box 14 × 20 mm)	FPT-80C-C02	ROM-80QF-32DP-16F *1
MB90P224APF	QFP-120	(0.80 mm, \Box 28 \times 28 mm)	FPT-120P-M03	ROM-120QF-32DP-16F *1
MB90W224BZF	QFP-120	(0.80 mm, \Box 28 \times 28 mm)	FPT-120C-C02	ROM-120QF-32DP-16F *1
MB90P234PF	QFP-100	(0.65 mm, □14 × 20 mm)	FPT-100P-M06	ROM-100QF-32DP-FMC16F *1
MB90P234PFV	LQFP-100	(0.50 mm, □14 × 14 mm)	FPT-100P-M05	ROM-100SQF-32DP-FMC16F *1
MB90W234CF *2	QFP-100	(0.65 mm, □14 × 20 mm)	FPT-100C-A02	ROM-100QF-32DP-FMC16F *1
MB90W234ZFV	LQFP-100	(0.50 mm, □14 × 14 mm)	FPT-100C-C01	ROM-100SQF-32DP-FMC16F *1
MB90F243	LQFP-80	(0.50 mm, □12 × 12 mm)	FPT-80P-M05	FLASH-80SQFP-32DP-16L *4
MB90F245	TQFP-80	(0.50 mm, □12 × 12 mm)	FPT-80P-M15	FLASH-603QFF-32DF-16L
MB90P263PF	QFP-120	(0.80 mm, □28 × 28 mm)	FPT-120P-M03	ROM-120QF-32DP-16F
MB90P263PFV	QFP-120	(0.50 mm, \Box 20 $ imes$ 20 mm)	FPT-120P-M13	ROM-120QF/CAR-32DP-16F
MB90W263ZF *2	QFP-120	(0.80 mm, □28 × 28 mm)	FPT-120C-C02	ROM-120QF-32DP-16F
MB90P553APF	QFP-100	(0.65 mm, \Box 14 $ imes$ 20 mm)	FPT-100P-M06	ROM-100QF-32DP-16L *1
MB90P623APFV	LQFP-100	(0.50 mm, \Box 14 $ imes$ 14 mm)	FPT-100P-M05	ROM-100SQF-32DP-16L *1
MB90P634APF	QFP-100	(0.65 mm, \Box 14 $ imes$ 20 mm)	FPT-100P-M06	ROM-100QF-32DP-16L *1
MB90P634APFV	LQFP-100	(0.50 mm, □14 × 14 mm)	FPT-100P-M05	ROM-100SQF-32DP-16L *1
MB90P641APF	QFP-100	(0.65 mm, \Box 14 $ imes$ 20 mm)	FPT-100P-M06	ROM-100QF-32DP-FMC16F *1
MB90P641APFV	LQFP-100	(0.50 mm, \Box 14 $ imes$ 14 mm)	FPT-100P-M05	ROM-100SQF-32DP-FMC16F *1
MB90P653APF	QFP-100	(0.65 mm, \Box 14 $ imes$ 20 mm)	FPT-100P-M06	ROM-100QF-32DP-16L *1
MB90P653APFV	LQFP-100	(0.50 mm, \Box 14 $ imes$ 14 mm)	FPT-100P-M05	ROM-100SQF-32DP-16L *1
MB90P663AP-SH	SH-DIP-64	(1.778 mm, □58 × 17 mm)	DIP-64P-M01	ROM-64SD-32DP-16L *1
MB90P663APFM	LQFP-64	(0.65 mm, \Box 12 $ imes$ 12 mm)	FPT-64P-M09	ROM-64QF-32DP-16L *1
MB90P673PF	QFP-80	(0.80 mm, \Box 14 $ imes$ 20 mm)	FPT-80P-M06	ROM-80QF-32DP-16L *1
MB90P673PFV	LQFP-80	(0.50 mm, \Box 12 $ imes$ 12 mm)	FPT-80P-M05	ROM-80SQF-32DP-16L *1
MB90P678PF	QFP-100	(0.65 mm, \Box 14 $ imes$ 20 mm)	FPT-100P-M06	ROM-100QF-32DP-16L *1
MB90P678PFV	LQFP-100	(0.50 mm, \Box 14 $ imes$ 14 mm)	FPT-100P-M05	ROM-100SQF-32DP-16L *1
MB90W678ZF *2	QFP-100	(0.65 mm, \Box 14 $ imes$ 20 mm)	FPT-100C-A02	ROM-100QF-32DP-16L *1
MB90W678ZFV *2	LQFP-100	(0.50 mm, □14 × 14 mm)	FPT-100C-C01	ROM-100SQF-32DP-16L *1

*1:Use a general-purpose EPROM programmer that is able to program a MBM27C1000.

The above adaptor sockets can be purchased from Sun Hayato Co. Ltd.

Contact for details : Tokyo Japan: Sun Hayato Co. Ltd. FAX (81)3-5396-9106

*2:Under planning

*3:Under development

*4:Recommended EPROM programmer : model 1890A + OU910 (Ver 4.32B)

Contact for details : MINATO ELECTRONICS INC. FAX (81)45-591-6451)

Notes:

A signal-socket ROM programmer is recommended. Also, contact Fujitsu for programming mounted devices.

Take care to avoid bending the leads when programming QFP packages.

The recommended screening practice before mounting is high temperature aging (+150°C, 48H).

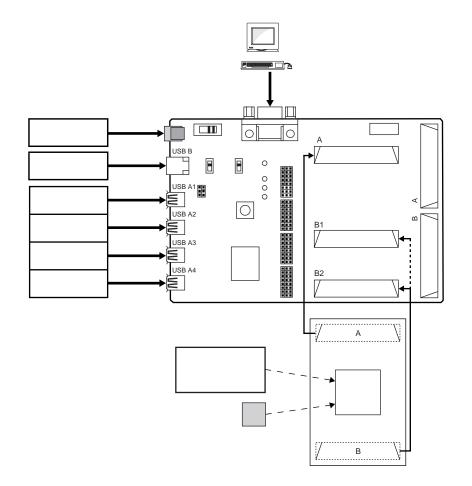
Evaluation Board for USB

It is an evaluation board corresponding to microcontroller for USB.It contributes to the rise of that the simple evaluation of operation before including in a visitor's system is possible, and development efficiency.

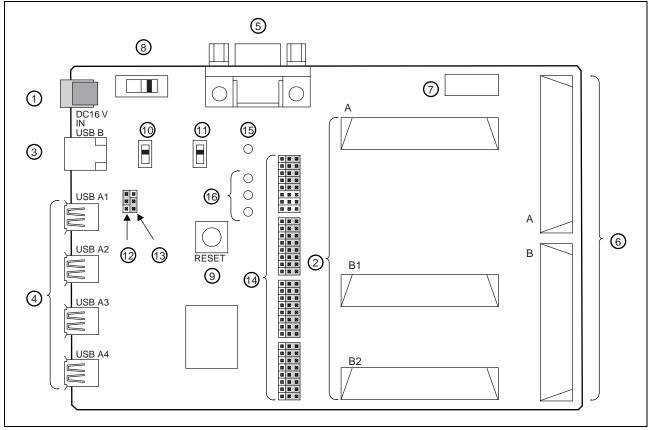
It is constituted by evaluation board for USB, and a main board and a daughter board. A main board is common to each microcontroller products. By changing a daughter board, debugging by ICE combined with the emulator debugger for microcontroller can be performed.



System configuration



Evaluation board configuration



- (1) Power connector
- 2 Daughter I/F connector

Part number	Target microcontroller	Package
MB2031-10	MB89P585B/BW	LQFP-64 (0.5 mm, □10 mm × 10 mm)
MB2031-11	MB89P589B	LQFP-64 (0.65 mm, □12 mm × 12 mm)
MB2031-20	MB89F334	LQFP-120 (0.4 mm, □14 mm × 14 mm)

③ USB-B connector

(4) USB-A connector

5 RS-232C connector

6 General I/F connector

 $\overline{(7)}$ IC socket for clock mounting

8 Power switch

9 Reset switch

10 USB transmission speed setting switch

(1) USB transmission speed control switch

2 Short plug for a Power Mode setup (selection of a self-power supply or bus power supply)

(13) Short plug for a MCU Power setup (selection of 3.3 V or 5 V)

(1) Short plug for a functional setup


15 MCU power LED

16 USB-LED

F²MC-16LX Family Evaluation Board (BBF2001) : Sun Hayato

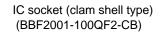
This is an evaluation board made by Sunhayato corp. in correspondence with Fujitsu F²MC-16LX families. It can be used to verify the operating status of F²MC-16LX families before they are actually embedded into a customer's system. As a consequence, development efficiency is accelerated.

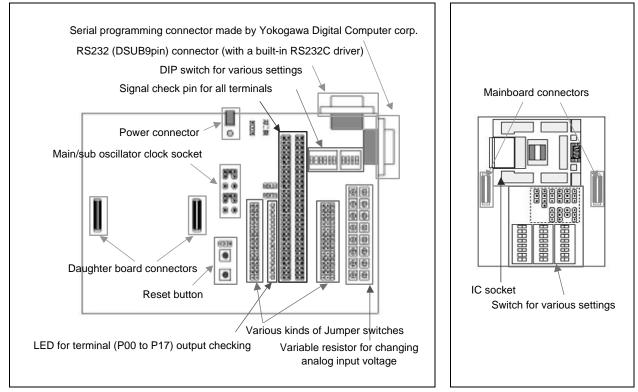
This board consists of a mainboard and a daughterboard. By changing the daughterboard, it can be used for debugging with the (ICE) tool combined with the emulator debugger, evaluating a microcomputer with built-in flash memory and a serial programming. The board is adaptable to various series by changing the daughterboard, while the mainboard is common to each part.



• Evaluation board configuration

Main board (BBF2001-MB01)





• Product configuration

Main board

Part number	Description
BBF2001-MB01	 Locating signal check pin to all terminals Capability of changing input voltage to analog input terminal (by variable resistor) Function of LED lightning for output port (P00 to P17) Evaluate the capability of communication between PC and microcomputer with UART (mounted DSUB 9pin) Can be use the serial programmer made by FUJITSU Can be use the serial programmer made by Yokogawa Digital Computer corp. Can be use the main board for FR60Lite

Daughter board

Part number	Description	Target microcontroller	Usage	
BBF2001-48CL2-NB *1	NQPACK type (0.50 mm pitch, \Box 7 mm × 7 mm)	MB90385series MB90455series MB90890series		
BBF2001-64QF2-NB *2	NQPACK type (0.65mm pitch, ⊡12 mm × 12 mm)	MB90560series MB90565series MB90460series MB90495series		
BBF2001-100QF2-NB	NQPACK type (0.65mm pitch, ⊡14mm × 20mm)	MB90540series MB90545series MB90550Aseries MB90580Cseries MB90590Gseries MB90595Gseries MB90405series MB90420Gseries MB90425Gseries MB90470series MB90650Aseries MB90435series	Evaluation board connectable with (ICE) tool.	
BBF2001-100CL2-NB *1	NQPACK type (0.65mm pitch, ⊡14mm × 20mm)	MB90340series MB90865series MB90800series		
BBF2001-120TQF2-NB	NQPACK type (0.40mm pitch, \Box 14mm × 14mm)	MB90520Aseries MB90570series		
BBF2001-48CL2-CB *1	IC socket (clam shell type) (0.50mm pitch, ⊡7mm × 7mm)	MB90385series MB90455series MB90890series		
BBF2001-64QF2-CB *2	IC socket (clam shell type) (0.65mm pitch, □12mm × 12mm)	MB90560series MB90565series MB90460series MB90495series		
BBF2001-100QF2-CB	IC socket (clam shell type) (0.65mm pitch, ⊡14mm × 20mm)	MB90540series MB90545series MB90550Aseries MB90580Cseries MB90590Gseries MB90595Gseries MB90405series MB90420Gseries MB90425Gseries MB90470series MB90650Aseries MB90435series	Board for writing and evaluating a microcontroller with a built-in flash memory.	
BBF2001-100CL2-CB	IC socket (clam shell type) (0.65 mm pitch, ⊡14 mm × 20 mm)	MB90340series MB90865series MB90800series		
BBF2001-120TQF2-CB	IC socket (clam shell type) (0.40mm pitch, □14mm × 14mm)	MB90520Aseries MB90570series		

*1 : Includes CAN transceiver and LIN transceiver

*2 : Includes CAN transceiver

Main board + Daughter board

Part number	Description	Target microcontroller	Usage	
BBF2001-48CL2-NS *1	Main board + NQPACK type (0.50mm pitch, □7mm × 7mm)	MB90385series MB90455series MB90890series		
BBF2001-64CAN2-NS *2	Main board + NQPACK type (0.65mm pitch, □12mm × 12mm)	MB90560series MB90565series MB90460series MB90495series		
BBF2001-100QF2-NS	Main board + NQPACK type (0.65mm pitch, ⊡14mm × 20mm)	MB90540series MB90545series MB90550Aseries MB90580Cseries MB90590Gseries MB90595Gseries MB904405series MB90420Gseries MB90425Gseries MB90470series MB90650Aseries MB90435series	Evaluation board connectable with ICE) tool.	
BBF2001-100CL2-NSc	Main board + NQPACK type (0.65 mm pitch, □14 mm × 20 mm)	MB90340series MB90865series MB90800series		
BBF2001-120TQF2-NS	Main board + NQPACK type (0.40mm pitch, □14mm × 14mm)	MB90520Aseries MB90570series		
BBF2001-48CL2-CS *1	Main board + IC socket (clam shell type) (0.50mm pitch, □7mm × 7mm)	MB90385series MB90455series MB90890series		
BBF2001-64CAN2-CS *2	Main board + IC socket (clam shell type) (0.65mm pitch, ⊡12mm × 12mm)	MB90560series MB90565series MB90460series MB90495series		
BBF2001-100QF2-CS	Main board + IC socket (clam shell type) (0.65mm pitch, ⊟14mm × 20mm)	MB90540series MB90545series MB90550Aseries MB90580Cseries MB90590Gseries MB90595Gseries MB904405series MB90420Gseries MB90425Gseries MB90470series MB90650Aseries MB90435series	Board for writing and evaluating a microcomputer with a built-in flash memory.	
BBF2001-100CL2-CS *1	Main board + IC socket (clam shell type) (0.65 mm pitch, \Box 14 mm × 20 mm)	MB90340series MB90865series MB90800series		
BBF2001-120TQF2-CS	Main board + IC socket (clam shell type) (0.40mm pitch, □14mm × 14mm) cludes CAN transceiver and LIN transceiver.	MB90520Aseries MB90570series		


*1 : The doughter board includes CAN transceiver and LIN transceiver .

*2 : The doughter board includes CAN transceiver .

Target microcontroller

Series name		Package (leadpitch, body size) (mm)
MB90340 series	QFP-100	(0.65 mm pitch, □14 mm × 20 mm)
MB90385 series *1	LQFP-48	(0.5 mm pitch, \Box 7 mm × 7 mm)
MB90M405 series	QFP-100	(0.65 mm pitch, □14 mm × 20 mm)
MB90420G/425G series	QFP-100	(0.65 mm pitch, \Box 14 mm \times 20 mm)
MB90435 series	QFP-100	(0.65 mm pitch, □14 mm × 20 mm)
MB90455 series *1	LQFP-48	(0.5 mm pitch, \Box 7 mm × 7 mm)
MB90460 series	LQFP-64	(0.65 mm pitch, \Box 12 mm × 12 mm)
MB90470 series	QFP-100	(0.65 mm pitch, \Box 14 mm $ imes$ 20 mm)
MB90495G series *2	LQFP-64	(0.65 mm pitch, \Box 12 mm × 12 mm)
MB90520A series	LQFP-120	(0.40 mm pitch, □14 mm × 14 mm)
MB90540/545 series	QFP-100	(0.65 mm pitch, \Box 14 mm $ imes$ 20 mm)
MB90550A series	QFP-100	(0.65 mm pitch, □14 mm × 20 mm)
MB90560/565 series	LQFP-64	(0.65 mm pitch, \Box 12 mm $ imes$ 12 mm)
MB90570 series	LQFP-120	(0.40 mm pitch, \Box 14 mm $ imes$ 14 mm)
MB90580C/CA series	QFP-100	(0.65 mm pitch, \Box 14 mm $ imes$ 20 mm)
MB90590/G series	QFP-100	(0.65 mm pitch, \Box 14 mm $ imes$ 20 mm)
MB90595G series	QFP-100	(0.65 mm pitch, \Box 14 mm $ imes$ 20 mm)
MB90650A series	QFP-100	(0.65 mm pitch, \Box 14 mm $ imes$ 20 mm)
MB90800 series	QFP-100	(0.65 mm pitch, □14 mm × 20 mm)
MB90865series	QFP-100	(0.65 mm pitch, □14 mm × 20 mm)
MB90890 series	LQFP-48	(0.5 mm pitch, \Box 7 mm × 7 mm)

*1 : The doughter board for MB90495G series includes CAN transceiver.
*2 : The doughter board for MB90385 series, MB90455 series, MB90890 series includes CAN transceiver and LIN transceiver. Contact for details: Sun Hayato Co., Ltd.



• FLASH microcontroller for programming

FLASH microcontroller (FLASH memory size)		Control Module *1	Status	
MB90F347/S	(128KB)	FF201	Supported	
MB90F387/S	(64KB)	FF201	Supported	
MB90F394H	(384KB)	FF201	Supported	
MB90MF408	(128KB)	FF201	Supported *2	
MB90F428G/GA	(128KB)	FF201	Supported	
MB90F438L/LS	(128KB)	FF201	Supported	
MB90F439/S	(256KB)	FF201	Supported	
MB90F443G	(128KB)	FF201	Supported	
MB90F455/S	(24KB)	FF201	Supported	
MB90F456/S	(32KB)	FF201	Supported	
MB90F457/S	(64KB)	FF201	Supported	
MB90F462	(64KB)	FF201	Supported	
MB90F474L/H	(256KB)	FF201	Supported *2	
MB90F481	(192KB)	FF201	Supported *2	
MB90F482	(256KB)	FF201	Supported *2	
MB90F497G	(64KB)	FF201	Supported	
MB90F523/A	(128KB)	FF201	Supported	
MB90F523B	(128KB)	FF201	Supported	
MB90F543G (S) /F548G (S) /F548GL (S)	(128KB)	FF201	Supported	
MB90F549G (S) /F546G (S)	(256KB)	FF201	Supported	
MB90F553A	(128KB)	FF201	Supported	
MB90F562B	(64KB)	FF201	Supported	
MB90F568	(128KB)	FF201	Supported *2	
MB90F574A	(256KB)	FF201	Supported	
MB90F583C/CA	(128KB)	FF201	Supported	
MB90F584C/CA	(256KB)	FF201	Supported	
MB90F591G	(384KB)	FF201	Supported	
MB90F594G	(256KB)	FF201	Supported	
MB90F598G	(128KB)	FF201	Supported	
MB90F654A	(256KB)	FF201	Supported *2	
MB90F804	(256KB)	FF201	Supported *2	
MB90F867/S	(128KB)	FF201	Supported	
MB90F897	(64KB)	FF201	Supported	

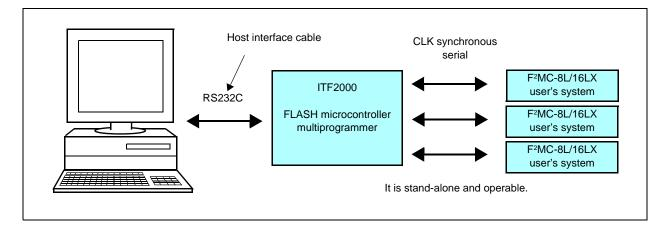
*1 : In control module FF201, AF200 (cereal programmer of an old version) is available.

*2 : Needs optional adapter AZ264 (3V Conversion Adapter).

16-bit Proprietary F²MC-16L/16LX/16F Family Support Tools

ITF2000 (Serial Gang programmer) : Interface

• System configuration



• Product configuration

Product	Function	
ITF2000	Main unit of FLASH microcontroller multiprogrammer (with remote software)	
ISP2000	Adaptor for on board programming (with main cable)	
CF001(for F ² MC-16LX family)	Control software	
WF001/F001(for MB90P553A)	Microcontroller module	

Programming adaptor

Part number Package		Programming adaptor	
MB90F553A	QFP-100	TOP2000/QFP100TP1/P1 (single) TOP2000/QFP100TP1/P10 (10 sets)	
MB901 333A	LQFP-100	TOP2000/LQFP100TP1/P1 (single) TOP2000/LQFP100TP1/P10 (10 sets)	

Parallel programmer for FLASH microcontroller

The parallel programmer in FLASH memory of the F2MC-16L/LX family is supported as the following programmer.

Ando Electric Co., Ltd.

• Flash Programmer

AF9708 (Ver 1.78 or more), AF9709 (Ver 1.78 or more) : 3 Vproducts, 5 V-products.

Gang programmer

AF9723 (Ver 1.81 or more) : 3 V-products , 5 Vproducts



AF9709



MINATO ELECTRONICS INC.

• Universal Programmer MODEL 1890A + OU910 (Ver. 4.32b or more)



Notes :

This programmer ended in September, 2000. It is a schedule of correspondence with MODEL1881 (The current state uncorresponds) for the future. Please confirm to MINATO ELECTRONICS INC. when you buy. MODEL1890A is scheduled to be done in the future to support.

Gang Programmer

MODEL 1893 (Ver. 1.10L or more) , MODEL 1931 (Ver 1.10L or more) MODEL 1930 + SU3000LX (Ver. 4.10L or more)

MODEL 1893



MODEL1940 (Ver. 1.32C or more)



16-bit Proprietary F²MC-16L/16LX/16F Family Support Tools

Data I/O Corporation

• Universal Programmer OPTIMA, Dual-Package

NOTREA

OPTIMA



Dual-Package



• Gang Programmer

OCTAL, QUAD

Adaptor socket for Flash Microcomputer

5 V-products

	Package		Ando Electric Co., Ltd.		ECTRONICS C.	Data I/O Corporation
Flash Microcontrollers	(leadpitch, body size) (mm)	Package code	AF9708 AF9709 AF9723	MODEL 1890A MODEL 1930 MODEL 1931 MODEL 1893	MODEL 1940	OPTIMA Dual-Packge OCTAL QUAD
MB90F347PF MB90F347SPF	QFP-100 (0.65 mm, □14 × 20 mm)	FPT-100P-M06	TEF110- 328F12AP-2	Not supported	Not supported	Not supported
MB90F347PFV MB90F347SPFV	LQFP-100 (0.5 mm, □14 × 14 mm)	FPT-100P-M05	TEF110- 328F13AP-2	Not supported	Not supported	Not supported
MB90F387 MB90F387S MB90F456 MB90F456S MB90F457 MB90F457S	LQFP-48 (0.5 mm, ⊡7 × 7 mm)	FPT-48P-M26	TEF110- 387F15AP-2	_	_	_
MB90F428GPF MB90F428GAPF	QFP-100 (0.65 mm, □14 × 20 mm)	FPT-100P-M06	TEF110- 553F01AP-2	MF00-989	MF05-989	S5023
MB90F428GPFV MB90F428GAPFV	LQFP-100 (0.5 mm, □14 × 14 mm)	FPT-100P-M05	TEF110- 580F03AP-2	MF00-709	MF05-709	Not supported
MB90F443GPF	QFP-100 (0.65 mm, □14 × 20 mm)	FPT-100P-M06	TEF110- 553F01AP-2	MF00-989	MF05-989	S5023
MB90F462P	SH-DIP-64	DIP-64P-M01	TEF110- 562F05AP-2	MF13-787	Under planning	
MB90F462PF	QFP-64 (1.0 mm, □14 × 20 mm)	FPT-64P-M06	TEF110- 562F06AP-2	MF13-785	Under planning	Not supported
MB90F462PFM	QFP-64 (0.65 mm, □12 × 12 mm)	FPT-64P-M09	TEF110- 562F07AP-2	MF13-786	Under planning	
MB90F497GPF	QFP-64 (1.0 mm, □14 × 20 mm)	FPT-64P-M06	TEF110- 562F06AP-2	MF13-785A	MF05-785A	Not
MB90F497GPFM	QFP-64 (0.65 mm, □12 × 12 mm)	FPT-64P-M09	TEF110- 562F07AP-2	MF13-786A	MF05-786A	supported
MB90F523BPFV	QFP-120 (0.5 mm, □20 × 20 mm)	FPT-120P-M13	TEF110- 574F02AP-2	MF00-23A	MF05-23A	S5024
MB90F523BPFF	LQFP-120 (0.4 mm, □14 × 14 mm)	FPT-120P-M05	TEF110- 523F08AP-2	MF00-22A	MF05-22A	Not supported
MB90F438LPF MB90F438LSPF MB90F439PF MB90F543GPF MB90F543GPF MB90F546GPF MB90F546GPF MB90F546GPF MB90F548GPF MB90F548GLPF MB90F548GLPF MB90F549GPF MB90F549GPF	(0.4 mm, ⊥14 × 14 mm) MB90F438LPF MB90F438LSPF MB90F439PF MB90F5436PF MB90F5436SPF MB90F5466SPF MB90F5486SPF MB90F5486SPF <tr< td=""><td>TEF110- 553F01AP-2</td><td>MF00-989</td><td>MF05-989</td><td>S5023</td></tr<>		TEF110- 553F01AP-2	MF00-989	MF05-989	S5023

16-bit Proprietary F²MC-16L/16LX/16F Family Support Tools

(Continued)

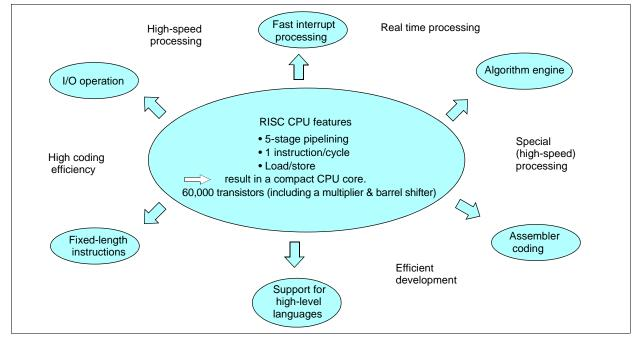
Flash	Package	Package	Ando Electric Co., Ltd.	MINATO ELE		Data I/O Corporation
Microcontrollers	(leadpitch, body size) (mm)	code	AF9708 AF9709 AF9723	MODEL 1890A MODEL 1930 MODEL 1931 MODEL 1893	MODEL 1940	OPTIMA Dual-Packge OCTAL QUAD
MB90F438LPF MB90F438LSPF MB90F439PF MB90F543GPFV MB90F543GSPFV MB90F546GPFV MB90F546GSPFV MB90F548GSPFV MB90F548GLPFV MB90F548GLSPF V MB90F549GPFV MB90F549GSPFV	438LSPF 439PF 439SPF 543GPFV 543GSPFV 546GPFV 546GSPFV 548GPFV 548GSPFV 548GSPFV 548GSPFV 548GSPFV 548GSPFV 548GSPFV 548GSPFV 548GSPFV 548GSPFV		TEF110- 580F03AP-2	MF00-709	Under planning	Not supported
MB90F553APF	QFP-100 (0.65 mm, ⊡14 × 20 mm)	FPT-100P-M06	TEF110- 553F01AP-2	MF00-989	MF05-989	S5023
MB90F553APFV	LQFP-100 (0.5 mm, □14 × 14 mm)	FPT-100P-M05	TEF110- 580F03AP-2	MF00-709	MF05-709	Not supported
MB90F562BP	SH-DIP-64	DIP-64P-M01	TEF110- 562F05AP-2	MF13-787	MF05-787	
MB90F562BPF	QFP-64 (1.0 mm, ⊡14 × 20 mm)	FPT-64P-M06	TEF110- 562F06AP-2	MF13-785	Under planning	Not supported
MB90F562BPFM	QFP-64 (0.65 mm, □12 × 12 mm)	FPT-64P-M09	TEF110- 562F07AP-2	MF13-786	MF05-786	
MB90F574APFV	QFP-120 (0.5 mm, ⊡20 × 20 mm)	FPT-120P-M13	TEF110- 574F02AP-2	MF00-23	MF05-23	S5024
MB90F574APFF	LQFP-120 (0.4 mm,	FPT-120P-M05	TEF110- 523F08AP-2	MF00-22	Under planning	Not
MB90F574APMT	QFP-120 (0.5 mm, □16 × 16 mm)	FPT-120P-M21	TEF110- 574AF04AP-2	MF00-729	MF05-729	supported
MB90F583CPF MB90F583CAPF MB90F584CPF MB90F584CAPF	QFP-100 (0.65 mm, □14 × 20 mm)	FPT-100P-M06	TEF110- 553F01AP-2	MF00-989	MF05-989	S5023
MB90F583CPFV MB90F583CAPFV MB90F584CPFV MB90F584CAPFV	MB90F584CPFV (0.5 mm, □14 × 14 mm)		TEF110- 580F03AP-2	MF00-709	MF05-709	Not supported
MB90F591GPF	QFP-100 (0.65 mm, □14 × 20 mm)	FPT-100P-M06	TEF110- 553F01AP-2	MF00-989A	MF05-989A	S5023
MB90F594GPF	QFP-100 (0.65 mm, □14 × 20 mm)	FPT-100P-M06	TEF110- 553F01AP-2	MF00-989A	MF05-989A	S5023
MB90F598GPF	QFP-100 (0.65 mm, □14 × 20 mm)	FPT-100P-M06	TEF110- 553F01AP-2	MF00-989	MF05-989	S5023
MB90F867PF MB90F867SPF	QFP-100 (0.65 mm, □14 × 20 mm)	FPT-100P-M06	TEF110- 328F12AP-2	Not supported	Not supported	Not supported
MB90F867PFV MB90F867SPFV	LQFP-100 (0.5 mm,	FPT-100P-M05	TEF110- 328F13AP-2	Not supported	Not supported	Not supported

3 V-products

		А			ECTRONICS C.	Data I/O Corporation
Flash Microcontrollers	Package (leadpitch, body size) (mm)	Package code	AF9708 AF9709 AF9723	MODEL 1890A MODEL 1930 MODEL 1931 MODEL 1893	MODEL 1940	OPTIMA Dual-Packge OCTAL QUAD
MB90F654APF	QFP-100 (0.65 mm, □14 × 20 mm)	FPT-100P-M06	TEF110- 553F01AP-2	MF00-989	MF05-989	S5023
MB90F654APF V	LQFP-100 (0.5 mm, □14 × 14 mm)	FPT-100P-M05	TEF110- 580F03AP-2	MF00-709	MF05-709	Not supported
MB90F474LPF MB90F474HPF	QFP-100 (0.65 mm, ⊡14 × 20 mm)	FPT-100P-M06	TEF110- 553F01AP-2	MF00-989	MF05-989	S5023
MB90F474LPFV MB90F474HPF V	LQFP-100 (0.5 mm,	FPT-100P-M05	TEF110- 580F03AP-2	MF00-709	MF05-709	Not supported
MB90F481PF MB90F482PF	QFP-100 (0.65 mm, □14 × 20 mm)	FPT-100P-M06	TEF110- 553F01AP-2	MF00-989A	MF05-989A	S5023
MB90F481PFV MB90F482PFV	LQFP-100 (0.5 mm, □14 × 14 mm)	FPT-100P-M05	TEF110- 580F03AP-2	MF00-709A	MF05-709A	Not supported
MB90F568PF	QFP-64 (1.0 mm, □14 × 20 mm)	FPT-64P-M06	TEF110- 562F06AP-2	MF13-785	MF05-785	Not supported
MB90F568PFM	QFP-64 (0.65 mm, 12 × 12 mm)	FPT-64P-M09	TEF110- 562F07AP-2	MF13-786	MF05-786	
MB90F372	LQFP-144 (0.4 mm, □16 × 16 mm)	FPT-144P-M12	TEF110- 372F17AP-2	Not supported	Not supported	Not supported

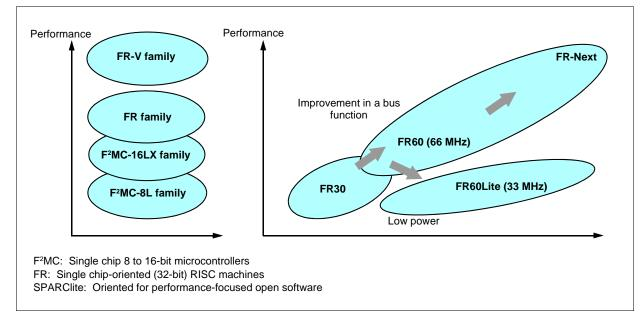
FR Family Features

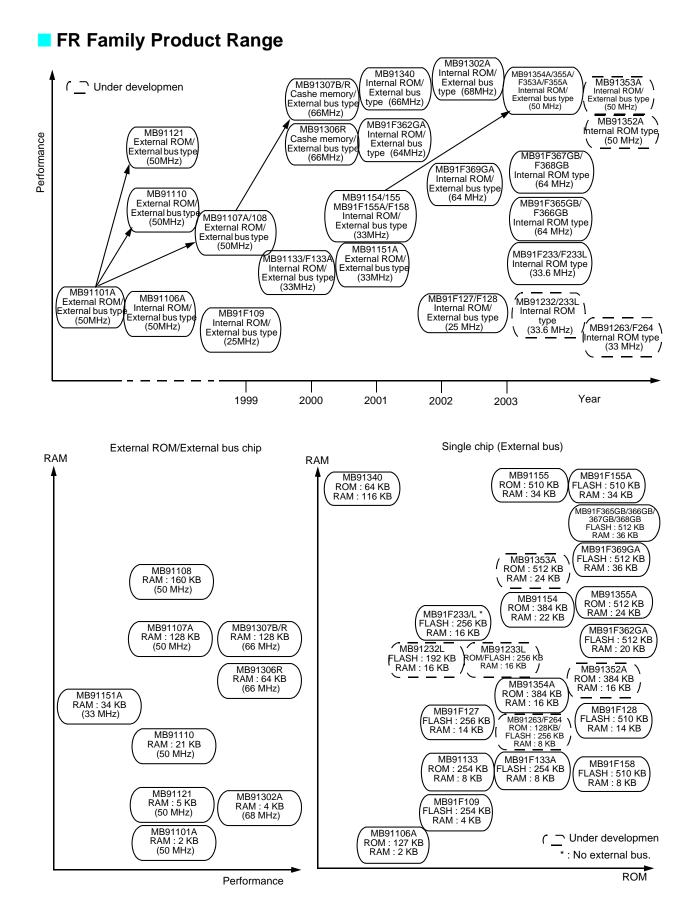
- CPU core capable of running at a peak rate of 64 VAX MIPS (CPU core performance) at 50 MHz while featuring
 its compactness equivalent to 16-bit microcontrollers
- · 5-stage pipelining and harvard-bus architecture, allowing efficient execution
- Implementation of, basically, 16-bit fixed length commands, providing high object code efficiency
- The command group enhanced for controllers and an algorithm engine, resulting in faster execution of instructions
- · A variety of resources including the sum-of-product units
- · Many kinds of internal peripheral devices
- FR architecture features

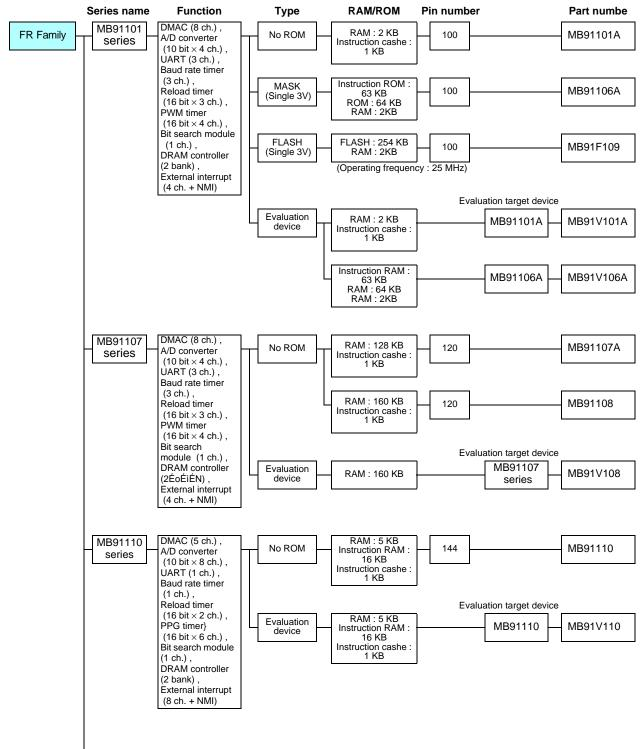


Fujitsu embedded RISC controller

The FR family is designed for optimum use in control systems while the SPARClite is suitable for data processing systems.





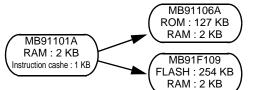


(Continued)

FR Family

MB91101 series

• For external bus, electronic musical instrument, game machine, etc.



- Maximum clock frequency : 50 MHz
- Operating temperature range : 0 °C to +70 °C
- \bullet Operating power supply voltage : +5 V \pm 10% / +3 V \pm 10%

Operating power supply voltage (V) Package QFP (0.65 mm) LQFP (0.5 mm)		_	_		
				Functions	
MB91101A	+5 ± 10 % or +3.3 (+3) ± 10 %	100P	100P	Maximum operating frequency : 50 MHz(MB91101A/106A) 25 MHz(MB91F109)	DRAM controller : 2 bank DMA controller : 8 ch. (External 3 ch.) UART/Baud rate timer : 3 ch./3 ch.
MB91106A	+3.3 ± 0.3	100P	100P	ROM : 127KB (MB91106A) FLASH memory : 254KB (MB91F109) RAM : 2 KB (MB91101A/106A)	A/D converter : 10 bit \times 4 ch. PWM timer : 4 ch. Reload timer : 16 bit \times 3 ch. Bit search module : 1 ch.
MB91F109	+3.3 ± 0.3	100P	100P	4 KÈ (MB91F109) Cashe : Instruction cashe 1 KB (MB91101A)	External interrupt input : 4 ch. + NMI I/O port : 54 port (multiplex with other signals)

Package: P-plastic

MB91107 series

• For DVD player, printer, CD-ROM,etc.



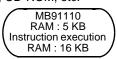
- Maximum clock frequency : 50 MHz
- Operating temperature range : 0 °C to +70 °C
- \bullet Operating power supply voltage : +3.3 V \pm 0.3 V

Part number	Operating power supply voltage (V)	Package LQFP (0.5 mm)	Functions	
MB91107A	- +3.3 ± 0.3	120P	Maximum operating frequency : 50 MHz RAM : 128KB(MB91107A) 160KB(MB91108) Cashe : Instruction cashe 1 KB	A/D conberter : 10 bit \times 4 ch. PWM timer : 4 ch. Reload timer : 16 bit \times 3 ch. Bit search module : 1 ch.
MB91108		120P	DRAM controller : 2 bank DMA controller : 8 ch. (External 3 ch.) UART/Baud rate timer : 3 ch./3 ch.	External interrupt input : 4 ch. + NMI I/O port : 54 port (multiplex with other signals)

Package: P-plastic

MB91110 series

• For printer, DVD player, CD-ROM, etc.

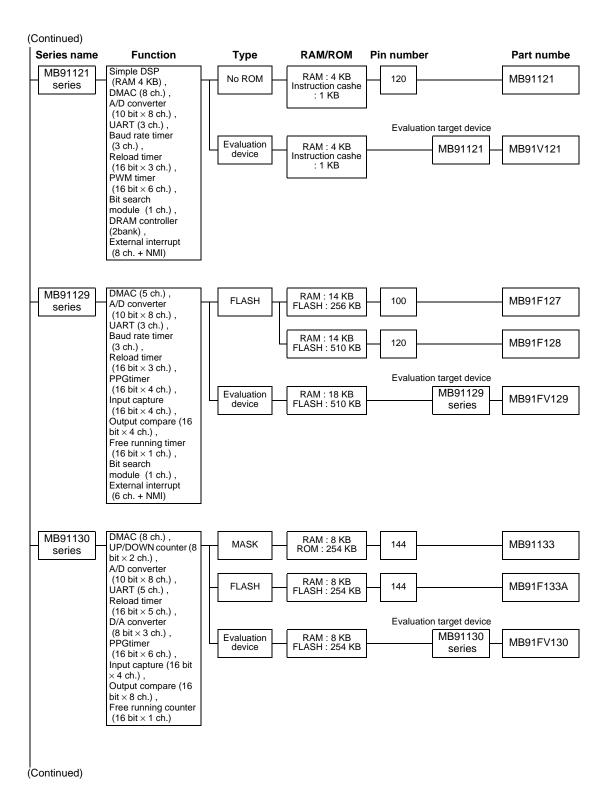


• Maximum clock frequency : 50 MHz

- Operating temperature range : 0 °C to +70 °C
- Operating power supply voltage : +5 V \pm 10% / +3.3 V \pm 5%

Part number	Operating power supply voltage (V)	Package LQFP (0.5 mm)	Functions	
MB91110	+5 ± 10 % +3.3 ± 5 %	144P	Maximum operating frequency : 50 MHz RAM : 5 KB Instruction executionRAM : 16 KB Cashe : Instruction cashe 1 KB DRAM controller : 2 bank DMA controller : 5 ch.	UART/Baud rate timer : 1 ch./1 ch. A/D converter : 10 bit \times 8 ch. PPG timer : 16 bit \times 6 ch. Reload timer : 16 bit \times 2 ch. Bit search module : 1 ch. External interrupt input : 8 ch.

Package: P-plastic



MB91121 series

• For motor control, printer, DVD player, etc.

$\left(\right)$	MB91121	Γ
(RAM : 4 KB	
	Simple DSP	_/
\sim	•	/

- Maximum clock frequency : 50 MHz
- Operating temperature range : 0 °C to +70 °C
- \bullet Operating power supply voltage : +3.3 V \pm 0.3 V

Part number	Operating power supply voltage (V)	Package LQFP (0.5 mm)	Function	ıs
MB91121	$+3.3 \pm 0.3$	120P	Maximum operating frequency : 50 MHz RAM : 4 KB Cashe : Instruction cashe 1 KB Simple DSP : 16-bit fixed point operations DMA controller : 8 ch.	UART/Baud rate timer : 3 ch./3 ch. A/D converter : 10 bit \times 8 ch. PWM timer : 16 bit \times 4 ch. Reload timer : 16 bit \times 3 ch.

Package: P-plastic

MB91129 series

- For mechatronics control, AV, home electric appliances control, etc.
- Maximum clock frequency : 25 MHz
- \bullet Operating temperature range : –30 $^\circ C$ to

	Operating	Package			
Part number	t number power supply LQFP voltage (V) (0.5 mm)		Functions		
MB91F127	+3.3 ± 0.3		Maximum operating frequency : 25 MHz FLASH memory : 256 KB(MB91F127) 510 KB(MB91F128) RAM : 14 KB	Output compare : 16 bit \times 4 ch. Free running timer : 16 bit \times 1 ch. A/D converter : 8/10 bit \times 8 ch. Reload timer : 16 bit \times 3 ch. UART : 3 ch. External interrupt input : 6 ch.	
MB91F128			PPGtimer : 4 ch. DMA controller : 5 ch. Input capture : 16 bit × 4 ch.		

Package: P-plastic

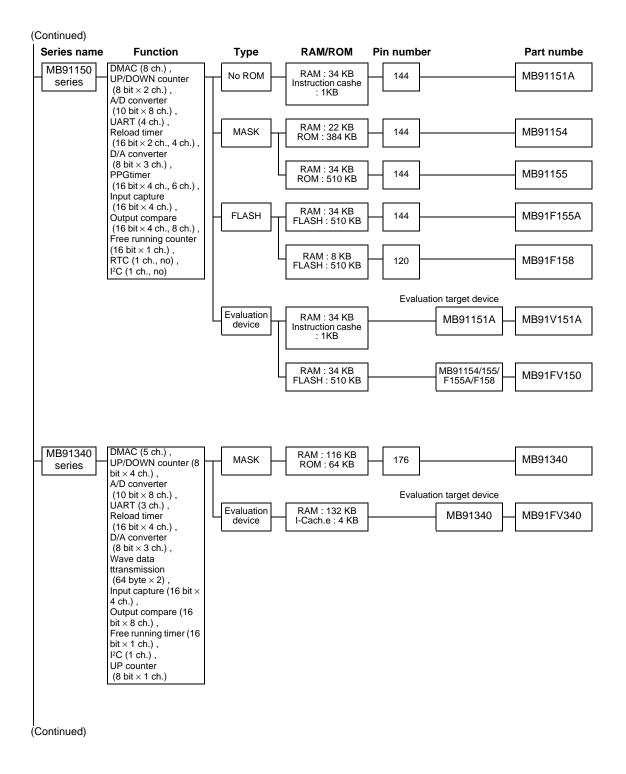
MB91130 series

• For mechatronics control, AV, home electric appliances control, etc.

_		Operating	Package		_	
	power supply voltage (V)	LQFP (0.5 mm)	BGA	Functions		
	MB91133	+5 ± 10%	144P	144P	Operating frequency : 33 MHz ROM : 254 KB(MB91133) FLASH memory : 254 KB(MB91F133A)	UART : 5 ch. Reload timer : 16 bit × 5 ch. D/A converter : 8 bit × 3 ch.
	MB91F133A	+3.0 to +3.6	144P	_	RAM : 8 KB DMA controller : 8 ch. UP/DOWN counter : 8 bit \times 2 ch. A/D converter : 10 bit \times 8 ch. (With level comparator : 1 ch.)	PPG timer : 16 bit \times 6 ch. Input capture : 16 bit \times 4 ch. Output compare : 16 bit \times 8 ch. Free running counter : 16 bit \times 1 ch.

Package: P-plastic

193



MB91150 series

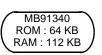
- For mechatronics control, AV, home electric appliances control, etc.
- Maximum clock frequency : 33 MHz • Operating temperature range : 0 °C to +70 °C \bullet Operating power supply voltage : +3.15 V to +3.6 V +3.2 V to +3.5 V (MB91F158) MB91F155A MB91155 FLASH : 510 KB ROM : 510 KB RAM : 34 KB MB91154 RAM : 34 KB MB91F158 MB91151A ROM : 384 KB FLASH : 510 KB RAM : 22 KB RAM : 34 KB RAM: 8 KB nstruction cashe : 1 KB

	Operating	Package			
Part number	Part number power supply voltage (V)		Function	IS	
MB91151A		144P	Maximum operating frequency : 33 MHz ROM : 384 KB(MB91154)	UART : 4 ch. Reload timer : 16 bit × 4 ch.	
MB91154		144P	FLASH memory : 510 KB(MB91F155A) RAM : 34 KB (MB91151A/155/F155A) 22 KB (MB91154) Cash : Instruction cashe : 1 KB (MB91151A) DMA controller : 8 ch. UP/DOWN counter : 8 bit x 2 ch	FLASH memory : 510 KB(MB91F155A)	PPGtimer : 16 bit × 6 ch.
MB91155	+3.15 to +3.6	144P		Input capture : 16 bit \times 4 ch. Output compare : 16 bit \times 8 ch. Free running timer : 16 bit \times 1 ch. I ² C : 1 ch. (MB91154/155/F155A) RTC : 1 ch. (MB91154/155/F155A)	
MB91F155A		144P			
MB91F158	+3.2 to +3.5	120P	Operating frequency : 33 MHz FLASH memory : 510 KB RAM : 8 KB UP/DOWN counter : 8 bit × 2 ch. A/D converter : 10 bit × 8 ch. UART : 2 ch.	Reload timer : 16 bit \times 2 ch. D/A converter : 8 bit \times 3 ch. PPGtimer : 16 bit \times 4 ch. Input capture : 16 bit \times 4 ch. Output compare : 16 bit \times 4 ch. Free running timer : 16 bit \times 1 ch.	

Package: P-plastic

MB91340 series

• DVD player, CD-ROM

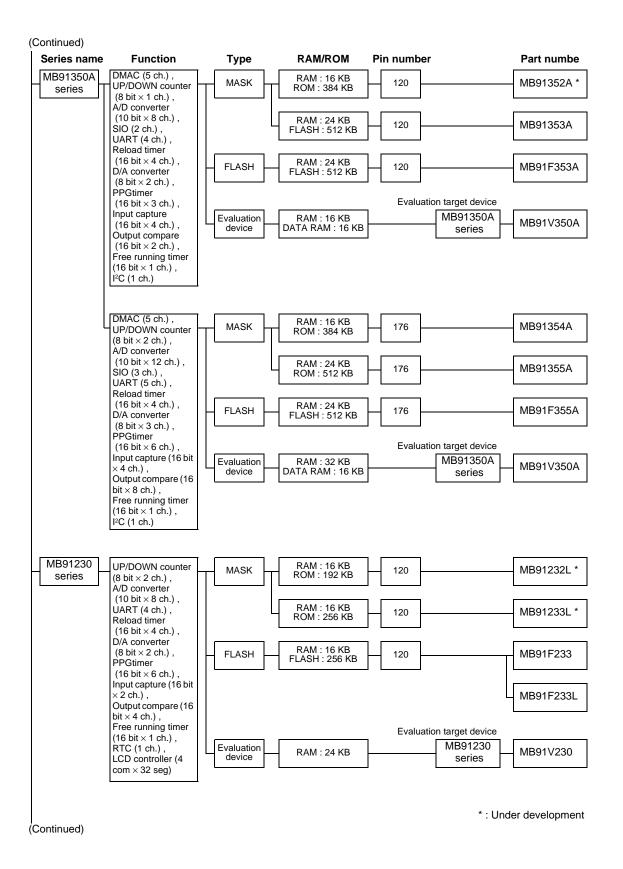


Maximum clock frequency : 66 MHz

- \bullet Operating temperature range : 0 °C to +70 °C
- Operating power supply voltage :
 - +3.0 V to +3.6 V (external) +2.3 V to +2.7 V (internal)

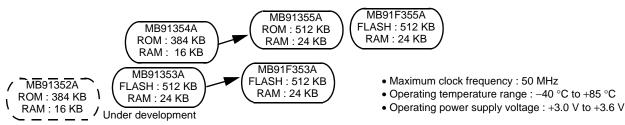
C	Operating	Package			
	power supply voltage (V)	LQFP (0.5 mm)	Functions		
MBQ1320	+3.3 ± 0.3 +2.5 ± 0.2	176P	Maximum operating frequency : 66 MHz RAM : 112 KB ROM : 64 KB DATA RAM : 4 KB UART : 3 ch. External interrupt input : 9 ch. I^2C : 1 ch. A/D converter : 10 bit × 8 ch. D/A converter : 8 bit × 3 ch.	DMA controller : 5 ch. (External 3 ch.) Input capture : 16 bit \times 4 ch. Output compare : 16 bit \times 8 ch. Watch. Dog Timer Reload timer : 16 bit \times 4 ch. Up counter : 8 bit \times 1 ch. Free running timer : 16 bit \times 1 ch. UP/DOWN counter : 8 bit \times 4 ch. (16 bit \times 2 ch.)	

Package: P-plastic



MB91350A series

• For mechatronics control, AV, home electric appliances control, etc.



_	Operating	Package		
Part number	number power supply voltage (V)		Functions	
⊚MB91352A		120P	Maximum operating frequency : 50 MHz RAM : 8 KB ROM : 384 KB (MB91352A)	D/A converter : 8 bit \times 2 ch. DMAC : 5 ch. Input capture : 16 bit \times 4 ch.
MB91353A		120P	DATA RAM : 8 KB (MB91352A) 16 KB (MB917353A) UART : 4 ch. External interrupt input : 9 ch. I^2C : 1 ch. A/D converter : 10 bit × 8 ch. Maximum operating frequency : 50 MHz RAM : 8 KB ROM : 384 KB (MB91354A) 512 KB (MB91355A) FLASH memory : 512 KB (MB917355A) DATA RAM : 8 KB (MB91354A) 16 KB (MB91355A/F355A) UART : 5 ch. External interrupt input : 17 ch. I^2C : 1 ch.	Output compare : 16 bit \times 2 ch. Watch. DOG Timer Reload timer : 16 bit \times 4 ch. Free running timer : 16 bit \times 1 ch. UP/DOWN counter : 8 bit \times 1 ch. SIO : 1 ch. PPG : 16 bit \times 3 ch. D/A converter : 8 bit \times 3 ch. DMAC : 5 ch. Input capture : 16 bit \times 4 ch.
MB91F353A		120P		
MB91354A	+3.3 ± 0.3	176P		
MB91355A		176P		Output compare : 16 bit × 8 ch. Watch. DOG Timer Reload timer : 16 bit × 4 ch. Free running timer : 16 bit × 1 ch.
MB91F355A		176P		UP/DOWN counter : 8 bit \times 2 ch. SIO : 3 ch. PPG : 16 bit \times 6 ch.

Package: P-plastic

©: Under development

MB91230 series

FR60Lite

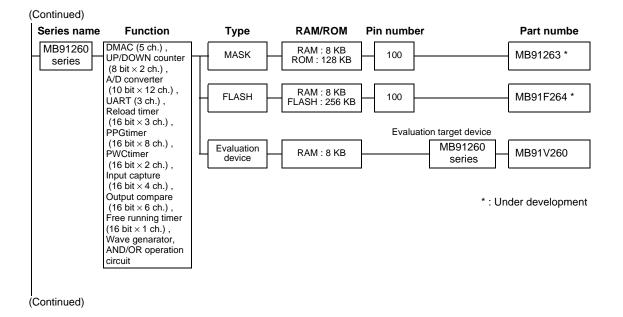
• For camera, IC recorder, home electric appliances control, etc.



	Operating	Package	-			
Part numbe	er power supply voltage (V)	LQFP (0.4 mm)	Functions			
⊚MB91232	- +3.0 to +3.6	120P	Maximum operating frequency : 33 MHz RAM : 16 KB	Up/down counter : 16 bit \times 2 ch. Reload timer : 16 bit \times 4 ch.		
⊚MB91233	-	120P	ROM : 192 KB (MB91232L) 120P 256 KB (MB91233L) FLASH memory : 256 KB (MB91F233/F233L)	Free running timer : 8 bit \times 2 ch. Watch timer : 15 bit \times 1 ch. PWCtimer : 8 bit \times 2 ch.		
MB91F23	3 +4.0 V to +5.25 V (External) +3.0 V to +3.6 V (Internal)	120P	A/D converter : 10 bit \times 8 ch. Input capture : 16 bit \times 2 ch	Input capture : 16 bit × 2 ch. Output compare : 16 bit × 4 ch. LCDC : SEG00-31/COM0-3		
MB91F23	3L +3.0 to +3.6	120P	UART : 4 ch. PPG : 16 bit × 6 ch.	Watch Dog Timer Bit search module		

Package: P-plastic

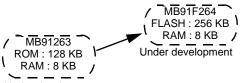
©: Under development



MB91260 series



• For inverter machine, cooking machine, etc.



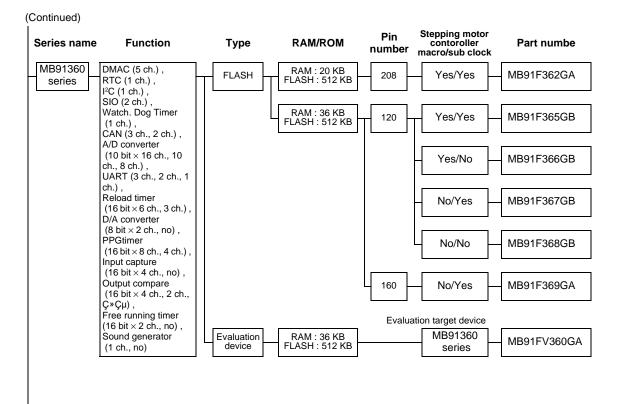
Under development

- Maximum clock frequency : 33 MHz
- \bullet Operating temperature range : –40 °C to +85 °C
- Operating power supply voltage : +4.0 V to +5.5 V

	Operating	Package		
Part number	power supply voltage (V)	LQFP (0.5 mm)	Functions	
⊚MB91263	+4.0 to +5.5	100P	Maximum operating frequency : 33 MHz FLASH memory : 256 KB (MB91F264) ROM : 128 KB (MB91263) RAM : 8 KB DMA controller : 5 ch	PPGtimer : 16 bit \times 8 ch. PWCtimer : 16 bit \times 2 ch. External interrupt input : 10 ch. Input capture : 16 bit \times 4 ch.
⊚MB91F264	+4.0 10 +5.5	100P	DMA controller : 5 ch. UP/DOWN counter : 8 bit \times 2 ch. A/D conberter : 10bit \times 12 ch. UART : 3 ch. Reload timer : 16 bit \times 3 ch.	Output compare : $16 \text{ bit } \times 6 \text{ ch.}$ Free running timer : $16 \text{ bit } \times 1 \text{ ch.}$ Wave genarator (for motor drive) AND/OR operation circuit

Package: P-plastic

©: Under development

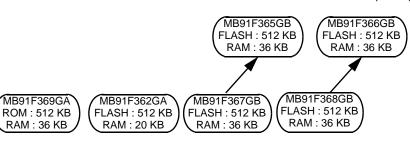


(Continued)

MB91360 series

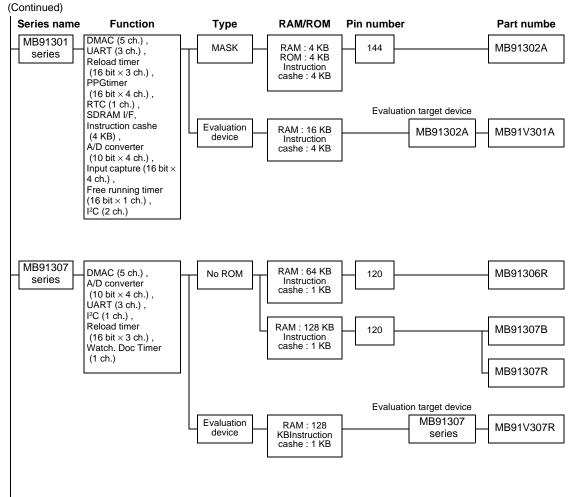
• For meter, mechatronics control, etc.

- Maximum clock frequency : 64 MHz
- Operating temperature range : -40 °C to +85 °C
- Operating power supply voltage : +4.25 V to +5.25 V



	Operating	Package			
Part number	power supply voltage (V)	QFP (0.65 mm)	QFP (0.5 mm)	Function	ns
MB91F362GA	+4.25 to +5.25	_	208P	Maximum operating frequency : 64 MHz FLASH memory : 512 KB RAM : 4 KB Instruction RAM : 4 KB DATA RAM : 12 KB DMA controller : 5 ch. (External 1 ch.) Stepping motor contoroller : 4 ch. A/D converter : 10bit × 16 ch. D/A converter : 10 bit × 2 ch. SIO : 2 ch. UART : 3 ch. I ² C : 1 ch.	External interrupt : 8 ch. Input capture : 16 bit \times 4 ch. Output compare : 16 bit \times 4 ch. Free running timer : 16 bit \times 2 ch. Reload timer : 16 bit \times 6 ch. Watch. DOG Timer CAN : 3 ch. U-Timer : 3 ch. Real time clock : 1 ch. PPG : 8 ch. Sound generator : 1 ch.
MB91F365GB	+4.25 to	_	120P	Maximum operating frequency : 64 MHz FLASH memory : 512 KB RAM : 16 KB Instruction RAM : 4 KB DATA RAM : 16 KB DMA controller : 5 ch.	$I^{2}C : 1$ ch. External interrupt : 8 ch. Input capture : 16 bit × 4 ch. Output compare : 16 bit × 2 ch. Free running timer : 16 bit × 2 ch. Reload timer : 16 bit × 6 ch.
MB91F366GB	+5.25	— 12	120P	Stepping motor contoroller : 4 ch. A/D converter : 10bit × 8 ch. D/A converter : 10 bit × 2 ch. (MB91F365GB) SIO : 2 ch. UART : 2 ch.	Watch. DOG Timer CAN : 2 ch. Real time clock : 1 ch. PPG : 16 bit × 8 ch. Sound generator : 1 ch.
MB91F367GB	+4.25 to	_	120P	Maximum operating frequency : 64 MHz FLASH memory : 512 KB RAM : 16 KB Instruction RAM : 4 KB DATA RAM : 16 KB	External interrupt : 8 ch. Input capture : 16 bit \times 4 ch. Output compare : 16 bit \times 2 ch. Free running timer : 16 bit \times 2 ch. Reload timer : 16 bit \times 3 ch.
MB91F368GB	+5.25	—	120P	DMA controller : 5 ch. A/D converter : 10bit × 8 ch. SIO : 2 ch. UART : 1 ch. I ² C : 1 ch.	Watch. DOG Timer CAN : 2 ch. Real time clock : 1 ch. PPG : 16 bit × 4 ch.
MB91F369GA	+4.25 to +5.25	160P		Maximum operating frequency : 64 MHz FLASH memory : 512 KB RAM : 16 KB Instruction RAM : 4 KB DATA RAM : 16 KB DMA controller : 5 ch. (External 1 ch.) CAN : 2 ch. A/D converter : 10bit × 10 ch. SIO : 2 ch.	UART/U-Timer : 1 ch. I^2C : 1 ch. External interrupt : 8 ch. Reload timer : 16 bit × 6 ch. Watch. DOG Timer Real time clock : 1 ch. Sound generator : 1 ch. PPG : 4 ch.

Package: P-plastic



(Continued)

MB91301 series

• For printer, FAX, image processing, etc.

-		-
	MB91302A	
	ROM : 4 KB	
	RAM : 4 KB	1
		J

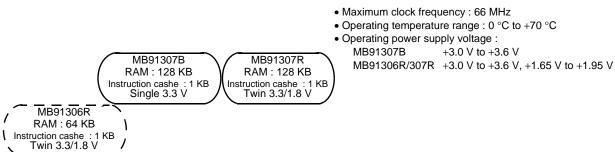
- Maximum clock frequency : 68 MHz
- Operating temperature range : 0 °C to +70 °C
- \bullet Operating power supply voltage : +3.0 V to +3.6 V

	Operating	Package	kage		
Part number	Part number power supply voltage (V)		Functions		
MB91302A	+3.3 ± 0.3	144P	Maximum operating frequency : 68 MHz RAM : 4 KB ROM : 4 KB Instruction cashe 4 KB UART : 3 ch. External interrupt input : 9 ch. I ² C : 2 ch.	Input capture : 16 bit \times 4 ch. SDRAM I/F DMA controller : 5 ch. PPGtimer : 16 bit \times 4 ch. A/D converter : 10 bit \times 4 ch. Reload timer : 16 bit \times 3 ch. Bit search module	

Package: P-plastic

MB91307 series

• For FAX, printer, DVD player, etc.



Under development

	Operating	Package		
Part number	power supply voltage (V)	LQFP (0.5 mm)	Functions	
MB91306R	$+3.3 \pm 0.3$ +1.8 ± 0.15	120P	Maximum operating frequency : 66 MHz RAM : 64 KB Cashe : Instruction cashe 1 KB UART : 3 ch. External interrupt input : 9 ch. I ² C : 1 ch.	U-Timer : 3 ch. Reload timer : 16 bit \times 3 ch. A/D converter : 10 bit \times 4 ch. Watch. DOG Timer DMAC : 5 ch. (External 3 ch.)
MB91307B	$+3.3\pm0.3$	120P	Maximum operating frequency : 66 MHz RAM : 128 KB Cashe : Instruction cashe 1 KB UART : 3 ch. External interrupt input : 9 ch. I ² C : 1 ch.	U-Timer : 3 ch. Reload timer : 16 bit \times 3 ch. A/D converter : 10 bit \times 4 ch. Watch. DOG Timer DMAC : 5 ch. (External 3 ch.)
MB91307R	$+3.3 \pm 0.3$ +1.8 ± 0.15	120P	Maximum operating frequency : 66 MHz RAM : 128 KB Cashe : Instruction cashe 1 KB UART : 3 ch. External interrupt input : 9 ch. I ² C : 1 ch.	U-Timer : 3 ch. Reload timer : 16 bit \times 3 ch. A/D converter : 10 bit \times 4 ch. Watch. DOG Timer DMAC : 5 ch. (External 3 ch.)

Features of Support Environments

(1) Comprehensive Development Environments (SOFTUNE Workbench) around C language

- · Achieving effective development environments
- Enhancing the concerted use of independent development tools, allowing all tools to behave as if they were a single tool
- · Support in collaboration with source generation management tools
- · Made available both in Japan and Britain simultaneously

(2) Supporting the tools for quality, performance, analysis of source programs

- SOFTUNE C/C++ Checker Investigating the description form of a source to display the information to enhance portability/maintainability
 SOFTUNE C/C++ Analyzer
- Analyzing the source description; displaying the overall hierarchical organization; effective for maintainability/ portability

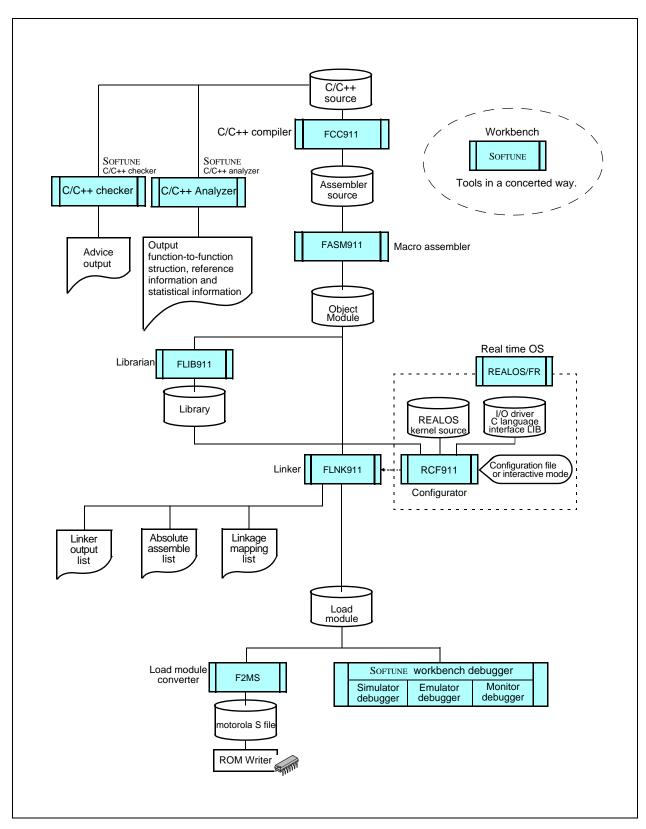
(3) Embedded type Real-time OS being provided

- Real-time OS in conformance with µITRON 3.0
- Conformance with the national industry standard µITRON specifications
- Level R (Required), Level S (Standard), part of Level E (Extended) (including memory pool, timer handler)
- Building block scheme Kernel code size: 2.7 KB (min.) to 8.4 KB (max.)
- · High-speed task switch with delayed interrupt capability
- · Fast task schedule with the bit search module

(4) Robust support of development using REALOS

- REALOS Configurator (REALOS/FR, SOFTUNE REALOS/FR): Easy-to-configure parameters for kernel generation
- REALOS debugger
- Supporting the in-line deployment options for C compiler REALOS system call
- REALOS Analyzer (SOFTUNE REALOS/FR): Analyzing the transition of task states to visually display the results

Development Procedure (When Fujitsu product is used.)



SOFTUNE V6 Support Software Product List (For FR Family)
--

Software	Operating Environment	Product number	Remarks
Softune V6 Professional Pack		SP365030118QAC	1 license
<component> - Workbench</component>	- Personal computers	SP365030118QBC	3 licenses
- C/C++ compiler - Assembler Pack	FMV and similar IBM compatibles	SP365030118QCC	5 licenses
 C/C++ analyzer pack C/C++ checker 	- Operating OS	SP365030118QDC	10 licenses
SOFTUNE V6 REALOS/FR BASIC <component> - Kernel - Configurator - REALOS Analyzer</component>	WindowsXP WindowsMe Windows2000 Windows98 WindowsNT4.0	SP365000218RCC	License free Kernel (source code provided)
SOFTUNE V6 REALOS/FR EVALUATION <component> - Kernel - Configurator - REALOS Analyzer</component>	MB2197 series MB2198 series	SP365000218EVC	For evaluation Kernel (no source code)
Softune V6 Language Pack	- Workstasion SunSPARC - Operating OS Solaris	SP275030218QAC	1 license
<component> - C/C++ compiler - Assembler Pack</component>	- Workstasion HP9000/700 - Operating OS HP-UX	SP265030218QAC	1 license

• Pentium or higher CPU recommended. 64MB or more memory recommended. 200MB of a disk capacity is required.

• The part number is an ordered number of the newest version.

• An electronic manual (PDF format) is provided with each product (Japanese and English). Printed manuals are sold separately.

• Operating OS corresponds to Japanese and English.

Third party Support Software Product Lis	st (For FR Family)
--	--------------------

ΤοοΙ	advice Yokogawa Digital Computer Corporation	OPENplus GAIO TECHNOLOGY CO., LTD.	MULT2000 GHS
Operating machine	PC98, DOS/V, SunSPARC, HP9000/700	Sun, HP, DEC, IBM, PC	PC, EWS
Operating OS	DOS, Windows, SunOS, Solaris, HP-UX	SunOS, Solaris, HP-UX, WindowsNT	Windows, UNIX
Media	3.5FD, DDS	CMT, DAT, 3.5FDD, etc.	CMT, DAT, 3.5FDD, etc.
C compiler		XCC-V + definition for FR Family	ccfr20
Assembler pack Linkage kit Linker Librarian Load module converter	Fujitsu or GAIO TECHNOLOGY	XASS-V, XLNK-V, XLIB-V, XOUT-V, XABS-V	asfr20 Ix ax elf2sr
Absolute assemble list preparation tool		definition for FR Family	
Simulator debugger	—	XDEB-V + definition for FR Family	MULTI
Emulator debugger	microVIEW-G Debugger data converter	XDDI-V + definition for FR Family	WOLT
ICE	advice (Yokogawa Digital Computer)		

<Contact>

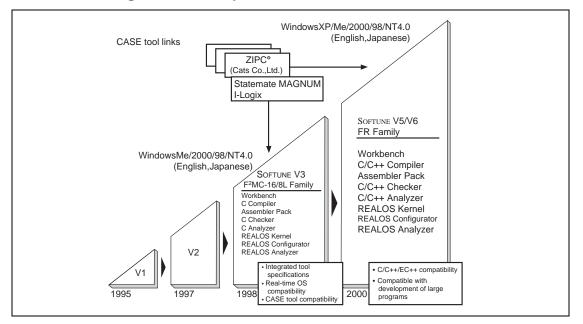
Yokogawa Digital Computer Corporation GAIO TECHNOLOGY CO., LTD. Advanced Data Controls, Corp. TEL: 81-423-33-6222

TEL: 81-3-3662-3041

TEL: 81-3-3576-5351 (GHSê^a (Green Hills Software))

SOFTUNE

1. The SOFTUNE Integrated Development Environment



2. SOFTUNE Structure and Features

Integrated manager and debugger modules

Errors can be corrected on the fly, as they are discovered, and the resulting code can be debugged on the spot. A variety of tools to support C/C++-language coding

"C/C++ Checker" confirms code operation and "C/C++ Analyzer" analyzes the code's structure.

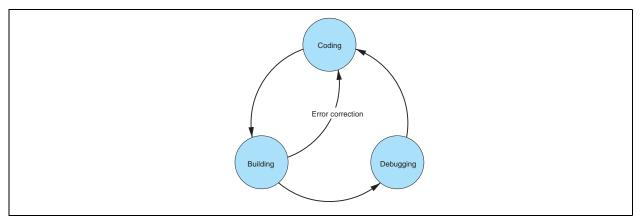
Includes such tools as Configurator and Analyzer to facilitate the use of REALOS, which conforms to the μ ITRON specifications.

(1) Removing the Annoying Settings which are Part of Program Development

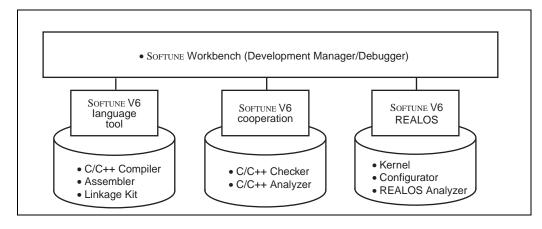
Developing programs for different systems requires the programmer to edit source code, perform actual builds and confirm program operation (debug). Finally, the programmer returns to the editing process to incorporate necessary changes, as indicated by the debugging results.

SOFTUNE is an integrated developing environment which is designed to perform such repetitive processes smoothly and efficiently. It is the next generation of SOFTUNE, which has evolved to meet various needs of our customers.

(2) Program Flow



(3) Structure of SOFTUNE

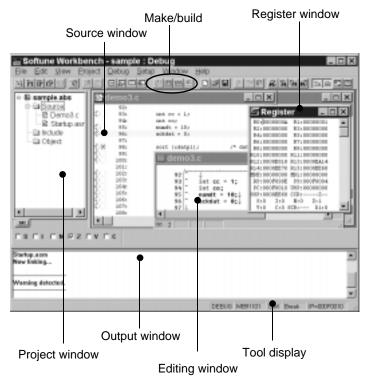


(4) Environment with SOFTUNE

The Efficient and Easy-to-Use Integrated Developing Environment

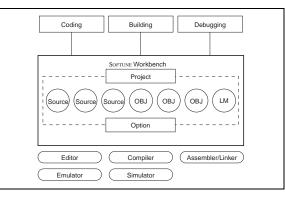
Program development requires repeated editing, make/build, and debugging operations. Performing these functions smoothly and effectively contributes to improved efficiency.

The SOFTUNE integrated developing system is designed to meet program developers' numerous demands, while ensuring ease of use.



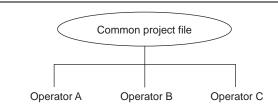
3. Manager Functions

Software programming proceeds according to the "project file," which contains all the information needed for programdevelopment.



(1) Effective Project Usage

Whether working alone on several projects simultaneously or developing a project as a group, project files can be used to create a simple developing environment.



(2) Extremely Easy to Use

• Built-in Editor

The built-in editor comes complete with many useful functions, such as visual keyword emphasis and auto-indent.

 Error Jump and On-line Help Errors that occur during builds are displayed in the output window at the bottom of the screen.
 To make a "Tag-jump" Double-click Mouse.Once on the error press "F1 key" for a more detailed error display.

• Cooperation with Commercially Available Editors To meet developers' requests to use editors to which they are accustomed, SOFTUNE can be configured to use the following commercially available editors:

Codewright32, TextPAD32 and others.

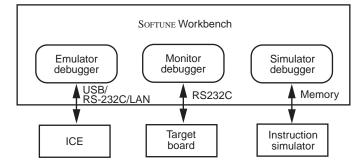
(3) Customizable Environment

Edit window Detailed help Mouse double-click F1 key Compile error

When sharing files, cooperation with source generation management tools is assured, and file type conversion tools are called up, so that each person can operate in his or her own customized developing environment.

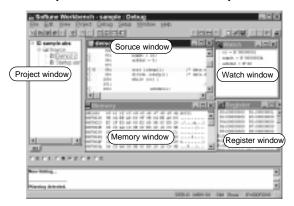
4. Debugger Function

SOFTUNE Workbench supports three debuggers that are needed at various stages of development. The appropriate debugger environment can be selected to match the situation.



(1) Easy-to see Screen Information

The user can freely change the screen layout by selecting the necessary windows. In addition, the displayed information can be selected to provide only the infomation that is necessary.



(2) Simple Environment Setting

Debugging Environment: Setup Wizard

The setup wizard supports the selection of communication lines with emulation pods and boards, as well as window settings.

MCU Operating Environment

The so-called "CPU information file," which contains the information required to support all MCUs, is provided as standard. Necessary information such as I/O port locations, ROM/RAM capacity and initial addresses can be set automatically.

• Saving and Restoring the Debugging Environment

Previous debugging environment specification, such as window locations, breakpoint settings, and memory mapping information, are saved, so that these settings are restored the next time the program is initiated.

5.Cooperation

In cooperation with SOFTUNE Workbench, the following SOFTUNE components help improve the quality of C-language programming, which greatly increases reviewing and documentation efficiency.

1) SOFTUNE C/C++ Checker

Designed to meet the following requests from beginners through to advanced users:

- Eliminate all coding mistakes.
- Review programs quickly and efficiently.
- Enable even C-language beginners to create quality code.
- Maximize coding skills.
- Use software assets on Fujitsu CPUs.

The SOFTUNE C Checker checks code for maintainability, methods of expanding specifications and transportability; indicates areas where quality and performance could be improved; and reports these results to the user. The user can then review the C-language code.Outline

Recent software (ROM) for embedded microcontrollers has been developed in the C language. However, it is difficult to understand messages which are output from a compiler unless the language specifications are well known.

This development support tool checks C-source programs to display and print advice for better quality and performance. It also has the facility for selecting necessary advice carefully.

(1) Features

Outputs advice suitable for objectives: Po

Portability, coding error

performance, porting to Fujitsu CPU's

- Allows customization to a programmers level.
- Works with C compilers for Fujitsu microcontrollers.
- Provides easy operation and simple display over a GUI.

(2) Advising Function

The following pieces of advice are given. "Reason of Check", "Example of Program", "Suggestion of Correction", and "One-point Advice" are displayed and explained for each check item.

Portability

This tool makes a close check on the items "processing-definded operation" and "undefined operation" which can be problems in portability in the ANSI standard.

It also gives an explanation of the operation of C compilers (fcc911 and cc907) for Fujitsu microcontrollers. For example, the tool gives the user proper advice on many problems (such as a data type acceptable to a structure, code, and its arrangement) at the time of printing.

· Coding error

This tool indicates the items which are not wrong in the language specifications but may cause an error and the items which are logically inconsistent.

For example, the equivalent expression "if (a==0)" in the if statement is likely to be typed as the assignment expression "if (a=0)" by mistake. Most compilers cannot detect such an error.

• Performance

This tool indicates the items which generally provide better performance and the items which are essential and effective for the FR family and F^2MC-16 family.

Stress is especially, put on the detection of object size reduction which can be a problem in software for embedded microcontrollers.

For example, if a function return value is a structure of the double type, an area is reserved for the return value and an object to be transferred to the area is output.

• This tool advises the user to transfer the function return value by a pointer and largely reduce the objects size.

• Porting to Fujitsu CPU's

This tool advises the user what to consider in porting exsting software from other makers' CPU to Fujitsu CPU in the FR family and F²MC-16 family.

For example, in porting software resources created for the F^2MC-16 family to the FR family, this tool advises the user to delete the expansion specifications (__far, __near, and __direct etc.) inherent to the F^2MC-16 family.

Indicated messages output

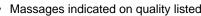


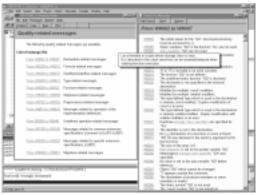
Advice for porting to Fujitsu C compilers displayed





· Coding error indicated and advice displayed





2) SOFTUNE C/C++ Analyzer

Designed to meet the following user situations:

- One wishes to examine a program's structure or processing, but the programmer is absent or documentation is unavailable.
- During program development, one wishes to create a structural program that takes into account structure and processing.
- One wishes to examine the range of effects that altering a program will create.
- One wishes to create a program's internal documentation.
- One wishes to explore the possibilities of a more efficient program.

The structure and usage of data in a C-language source programs are displayed visually, and the internal data structure, functional tree, stack usage and other infomation can be acquired and stored in a file.

(1) Outline

Recent software(ROM) for embedded microcontrollers is increasingly extending its development scale. This situation is created from development by many programmers, diversion of exsting resources, and use of package programs.

This development support tool statically analyzes the C-source program to visually display and print the function-tofunction structure, reference data, and statistical data. This tool creates data necessary for design and maintenance, as well as having a feature peculiar to C compilers for Fujitsu Microcontrollers (a feature of calculating the maximum amount of stacks used), considering its embedded feature.

(2) Features

- Displays and prints the function-to-function structure, reference data, and statistical data.
- Supports the embedded capability of C compilers for Fujitsu microcontrollers.
- · Provides easy operation and simple display over a GUI.

(3) Explanation of Features

The following data is enabled for development, maintenance, and higher porting efficiency.

Graphic flow

This feature block-structures function calls for visual display. It also allows the display of the entire function and calls from any function and the retrieval of functions.

Logic flow

This feature visually displays the internal structure of the C-source program.

For example, it shapes the control structure of **for** and **switch** statements and structure declarations. A jump feature for retrieval by functions, variable, tag, and macro names is also provided.

- Displaying statistical data
 This feature displays the complexity and line count of a programs every function, the source of destination function name, and the count of appearance of (if, for and asm statements etc.).
- Displaying argument data
 This feature displays data about the function-called file name and line number, the return value of the declared function, and the type of argument. It also checks the adjustability of dummy argument with actual argument.
- Displaying cross-reference data This feature displays data about the functions and variables that a function is using, tag and macro declarations, and the appearing line number.
- Displaying global data This feature displays the function using global variables. It also detects unused global variables.
- Program checking

•

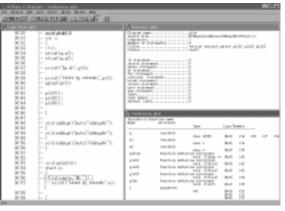
Displaying graphic flow

This feature checks and displays the adjustability of dummy argument with actual argument.

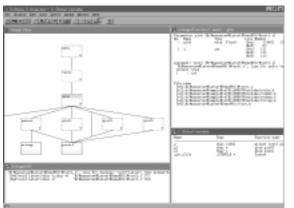
· Calculating the maximum amount of stacks used

This feature calculates and displays the amount of stacks used in the entire function, as well as in any function. This calculation is made on the basis of the output of C compilers (fcc911 and cc907) for Fujitsu microcontrollers (FR family and F^2MC-16 family).

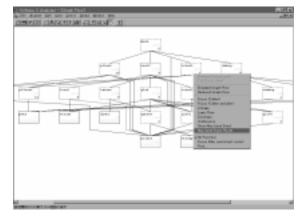
- ENDER EXAMPLE TRANSMERSE DE LA DESCRIPTION DE LA
- Displaying logic flow, statistical and cross-reference data



• Displaying logic flow (focus), argument and global data



• Displays stack use volume (green numbers) and largest stack configuration (orange numbers)



3) SOFTUNE C/C++ Compiler

The C/C++ compiler supports C/C++/EC++ and three language modes.

(1) C++ Mode

This mode is compatible with ANSI/ISO-compliant C++ language, allowing code to remain highly transferable.

(2) EC++ * Mode

This mode removes C++ language specifications that can cause the object efficiency of built-in programs to deteriorate. Developing in EC++ mode allows the creation of applications that meet stringent object size and speed limitations on built-in programs, resulting in efficient code.

(3) C Mode

This mode is a C-language specification mode that supports ANSI/ISO-compliant code. C Mode permits the use of existing C-language program assets, and allows development to be divided into C-language and C++ language codes.

In addition, these three modes all continue to support embedded extended language specifications (assembler description function, interception description function, I/O area access description function, etc.), allowing the specification of highly efficient MCU-specific programs.

Furthermore, the compiler and linker automatically generate C++ language templates themselves, allowing users to generate templates having minimal object size without complicated procedures.

*: EC++ (Embedded C++) Language Specifications: A subset of ISO/ANSI C++ language specifications including those specifications pertaining to embedding.

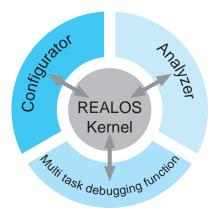
6. µITRON-Compliant Real Time OS for FR Family(SOFTUNE REALOS/FR)

(1) Overview

REALOS/FR is the real time OS for the FR Family of Fujitsu proprietary 32-bit MCUs, conforming to the μ ITRON 3.0 specifications.

• Features

µITRON 3.0 compliant System design customized for 32-bit MCUs for control purposes High-speed dispatch and interrupt processing In-line expansion of system call functions Providing a sample I/O driver Support for a multi window configurator Support for a REALOS dedicated, multi window debugger



• REALOS/FR Specifications

Name	Description	
Target CPU	FR	
Maximum number of task	32, 767	
Maximum number of priority levels	32	
Scheduling method	Priority-base, event-driven type	
Number of system calls	SOFTUNE REALOS/FR:58	
Complying specifications	µITRON 3.0 specifications	
Kernel coding	Assembly language	
Application coding	C and assembly languages	
Kernel size	About 2.7 KB (resident) to About 7.2 KB (maximum configuration)	

(2) Configuration

• Kernel

The kernel provides the basic functions of the real time OS. It is an event-driven, multitasking real time OS. The functions to be used by application programs can be selected as system calls.

System calls

Function	Instruction	Description
Task management functions	sta_tsk ext_tsk ter_tsk dis_dsp ena_dsp chg_pri rot_rdq rel_wai get_tid tsk_sts	Start task Exit local task Terminate remote task Disable dispatch Enable dispatch Change task priority Rotate task ready queue Release remote task from wait state Get local task ID Reference task status
Task-supplied synchronization functions	sus_tsk rsm_tsk frsm_tsk slp_tsk tslp_tsk wup_tsk can_wup	Force remote task into wait state Resume task in forced wait state Force task in forced wait state to resume execution Put local task into sleep state Put local task into sleep state (to sleep until timeout) Wake up remote task Cancel task wakeup request
Synchronization/transmission functions	sig_sem wai_sem preq_sem ref_sem set_flg clr_flg wai_flg pol_flg twai_flg ref_flg snd_msg rcv_msg	Return semaphore resource Poll semaphore resource Poll semaphore resource (polling) Reference semaphore status Set event flag Clear event flag Wait for event flag (polling) Wait for event flag (with timeout) Reference event flag status Send data to mailbox Receive data from mailbox Poll and receive message from mailbox (polling)
Variable length memory pool	prcv_msg trcv_msg ref_mbx get_blk pget_blk rel_blk ref_mpl	Receive data from mailbox (with timeout) Reference mailbox status Get variable length memory block Get variable length memory block (polling) Return variable length memory block Reference variable length memory block
Fixted length memory pool	get_blf pget_blf tget_blf rel_blf ref_mpl	Get fixed length memory block Get fixed length memory block (polling) Get fixed length memory block (with timeout) Return fixed length memory block Reference fixed length memory block status
Interrupt mqnqgement function	ret_int loc_cpu uni_cpu chg_ilm ref_ilm	Return from interrupt handler Disable interrupt and dispatch Enable interrupt and dispatch Change interrupt level Reference interrupt level status
Time management functions	set_tim get_tim dly_tsk def_cyc act_cyc ref_cyc def_alm ref_alm ret_tmr	Set system clock Reference system clock Delay task Define cyclic handler Activate/control cyclic handler Reference cyclic handler status Define alarm handler Reference alarm handler status Return from timer handler
System management function	get_ver ref_sys	Get version number Reference system status

• Sample programs

Sample programs are provided as practical coding examples for user training purposes.

(1) REALOS Configurator

The configurator helps when setting conditions for creating the REA-LOS kernel, Necessary settings are made according to the display on the configurator screen, simplifying kernel configuration.



(2) Multitask Debugging Function

The following debugging functions are supported, which are necessary for configuring a system using REALOS.

- Displaying object conditions
- Issuing a system call
- Task trace function
- Breaking a system call
- Breaking a task dispatch

Second Second	R NEW DESIGN		1000
	Dec.		
	Tester 44		2
		Cont	
	E Note 1		
	5		

(3) REALOS Analyzer

The performance of the system by which REALOS is built in and the state transition of the task are analyzed and displayed by Graphic.

- Task transition flow, transition tree
- Task status, stack monitor
- Analyzed of execution time
- · List of object or cue



Evaluation Tools for Support Hardware FR families (MB2197 emulator)

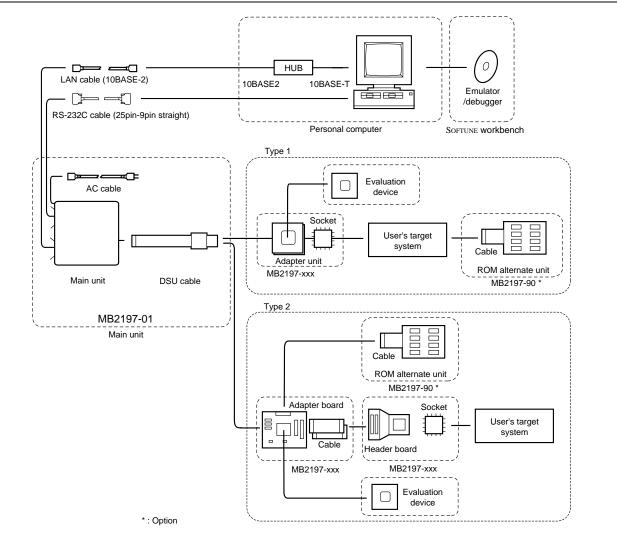
Features

- Linear power supply voltage support from +2.7V to +5.5V
- Supports debugging of source level (assembly and C languages, a mixed indication)
- Simplified graphic interface operation execution using pulldown menu and buttons
- Real time trace function
- Displays source codes, variables, register, memory and trace on multi windows
- Hardwear break \times 5, softwear break \times 8192, code event \times 2, data event \times 2
- Operation cycle measurement function
- Host I/F (standard accessories) : RS-232C (max 19.2 Kbps) , LAN (10BASE-2)

System Overview



System configuration



Evaluation Tools for Support Hardware FR families (MB2198 emulator)

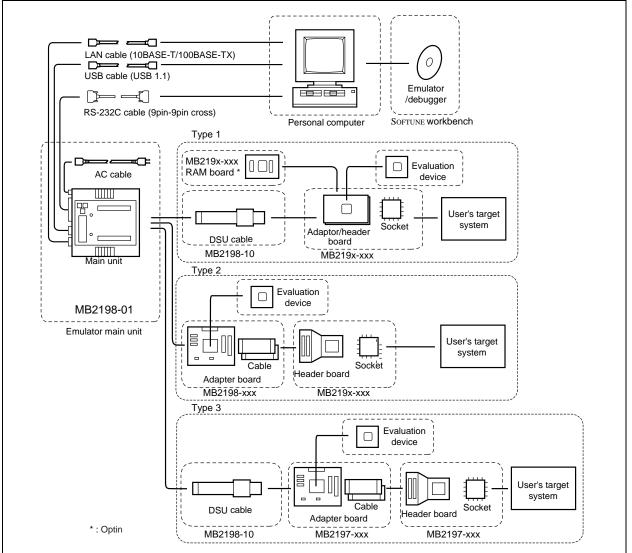
Features

- Linear power supply voltage support from +2.7V to +5.5V
- Supports debugging of source level (assembly and C languages, a mixed indication)
- Simplified graphic interface operation execution using pulldown menu and buttons
- Real time trace function
- Displays source codes, variables, register, memory and trace on multi windows
- Hardwear break \times 5, softwear break \times 8192, code event \times 2, data event \times 2
- Operation cycle measurement function
- Host I/F (standard accessories) : RS-232C (max 115 Kbps) , LAN (10BASE-T, 100BASE-TX) , USB 1.1

System Overview

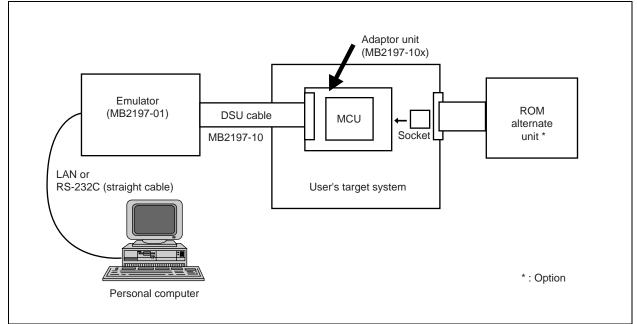


System configuration

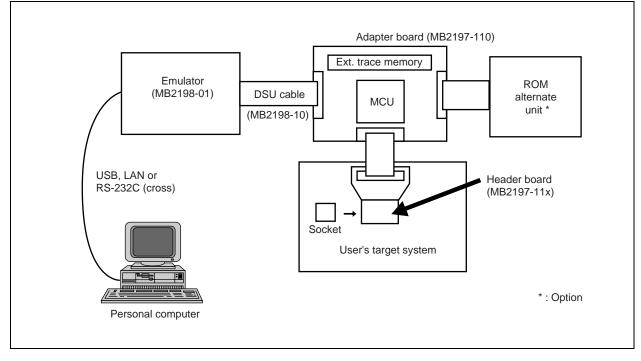


32-bit FR Family Support Tools

• System configuration for MB91101A, MB91107A, MB91121

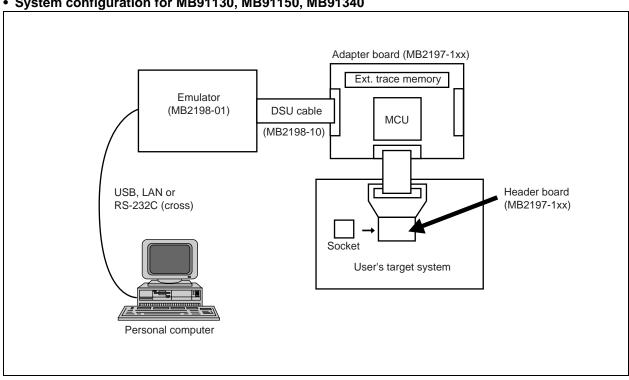


System configuration for MB91106A, MB91F109, MB91110



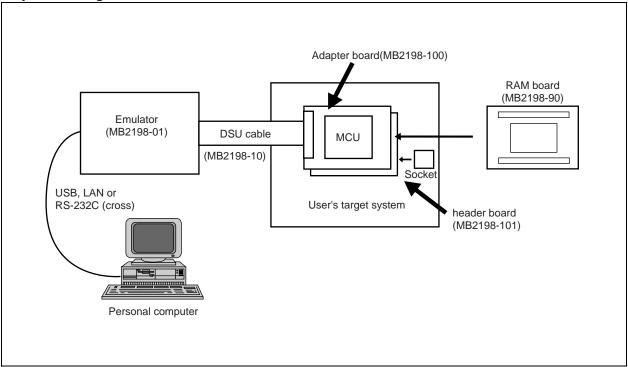
221

32-bit FR Family Support Tools



• System configuration for MB91130, MB91150, MB91340

System configuration for MB91302A



System • For FR (DSU2/3) Emulator

Name	Model type	Remarks
Emulator main unit for FR (DSU2/3)	MB2197-01	 The systems development support tool which used MCU for evaluating FR and builds in DSU interface. Power supply voltage : AC100V or AC200 V Dimensions : 210 mm (width) × 297 mm (depth) × 87 mm (height) Weight : 2.7 kg With MB2197-10 (DSU2/3 cable)
DSU2/3 cable	MB2197-10	Used to connect the emulator main unit to the adaptor unit or the adapter board.
ROM alternate unit *	MB2197-90 (with 100-V AC adapter)	 Option for FR family Memory board: Capable of substituting the memory on the target board Memory size: 4 Mbytes Data bus size: Selectable from among 8, 16, and 32-bit configurations Write protect function

*: The ROM alternate unit is directly connected to the CPU bus. To use the unit, therefore, the target board must be designed so that the unit can be connected on the board.

• For FR (DSU3/4) Emulator

Name	Model type	Remarks
Emulator main unit for FR (DSU3/4)	MB2198-01	 The systems development support tool which used MCU for evaluating FR and builds in DSU interface. Power supply voltage : AC100V or AC200 V Dimensions : 150 mm (width) × 210 mm (depth) × 46 mm (height) Weight : 2.7 kg
DSU3/4 cable	MB2198-10	Used to connect the MB2198-01 to the adapter board.

For MB91101A

ICE (made by Fujitsu)

```
• Standard tool
```

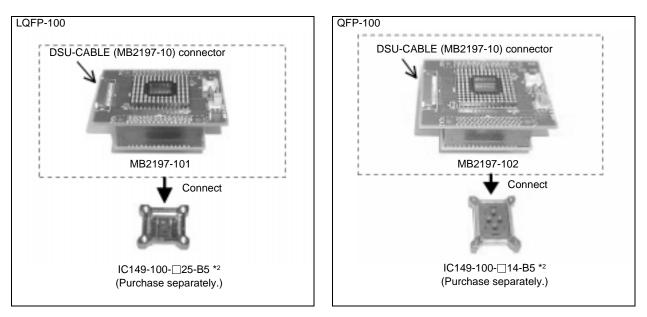
Name	Model type	Note			
Evaluation device	MB91V101A	—			
Emulator main unit for FR (DSU2/3)	MB2197-01	 The systems development support tool which used MCU for evaluating FR and builds in DSU interface. Power supply voltage : AC100V or AC200 V Dimensions : 210 mm (width) × 297 mm (depth) × 87 mm (height) Weight : 2.7 kg With MB2197-10 (DSU2/3 cable) 			
 Adapter 	Adapter				
Name	Model type	Note			
Adapter unit (LQFP-100)	MB2197-101	 Adapter unit to connect the user system using an LQFP100. IC149-100-[25-B5 for MB91101A *1. The MB91V101A is required separately. 			
Adapter unit (QFP-100)	MB2197-102	 Adapter unit to connect the user system using a QFP100. IC149-100-□14-B5 for MB91101A *1. The MB91V101A is required separately. 			

Option tool

Name	Model type	Note
ROM alternate unit *3	MB2197-90	 Memory board: Capable of substituting the memory on the target board Memory size: 4 Mbytes Data bus size: Selectable from among 8, 16, and 32-bit configurations Write protect function

Option

Name	Model type	Note
DSU2/3 cable	MB2197-10	Used to connect the emulator main unit to the adaptor unit or the adapter board.



Name	Model type	Note
Evaluation board (Main board)	MB91906EB	 Main board + daughter board For 5 V, 3 V products
Daughter board for MB91101A	MB91901EB	 For ICE (made by Fujitsu) Combined use main board (MB91906EB) Buit-in MB91V101A
	MB91902EB	 For ICE for MB91101A (Yokogawa Digital Computer Corporation) Combined use main board (MB91906EB)
Simple target board		

• Simple target bo			
Name	9	Model type	Note
ICE Simple target MB91101A (FR30SRAM boa		MB91903EB	 Main board + Simple target board Buit-in MB91V101A Connection to ICE (made by Fujitsu) RAM 2 KB

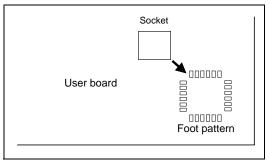
Third party

Company name	Name	Note
SOPHIA SYSTEMS CO., LTD	UniSTAC for FR30	Package : LQFP100 pin (0.5 mm pitch) QFP100 pin (0.65 mm pitch)
Yokogawa Digital Computer Corporation	Advice (AD250 series)	Package : LQFP100 pin (0.5 mm pitch) QFP100 pin (0.65 mm pitch)

*1 : The adapter requires an IC socket manufactured by YAMAICHI ELECTRONICS Co., Ltd. (Separately priced) <Contact> Yamaichi Electric Mfg. TEL: 81-3-3778-6121

*2 : The IC socket is mounted on the foot pattern on the user board.

*3 : A ROM alternate unit is used connecting with a CPU bus. In the case of use, it is necessary to design so that ROM alternate unit can be connected on target board.



For MB91106A/F109

ICE (made by Fujitsu)

• Standard tool

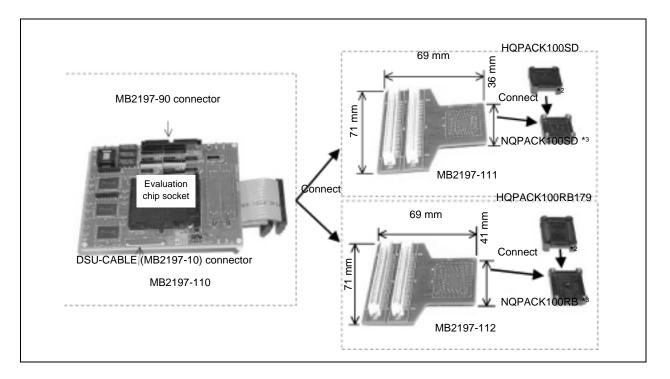
Name	Model type	Note
Evaluation device	MB91V106A	—
Emulator main unit for FR (DSU3/4)	MB2198-01	 The systems development support tool which used MCU for evaluating FR and builds in DSU interface. Power supply voltage : AC100 V or AC200 V Dimensions : 150 mm (width) × 210 mm (depth) × 46 mm (height) Weight : 2.7 kg MB2198-10 (DSU3/4 cable) is required separatery
DSU3/4 cable	MB2198-10	Used to connect the MB2198-01 to the adapter board.
PGA299P evaluation board for FR-DSU3	MB2197-110	 Connection to MB2197-10. Combined use MB2197-111 or MB2197-112. Capable of connection to ROM alternate unit (MB2197-90) .Header cable is bundled MB91V106A is required separatery

• Header

Name	Model type	Note
LQFP 100P header for MB2197-110	MB2197-111	 LQFP100 header board for MB2197-110. Used to connect the evaluation board to the user board. NQPACK100SD, HQPACK100SD is bundled. *⁵ 0.5 mm pitch
QFP100P header for MB2197-110	MB2197-112	 QFP100 header board for MB2197-110. Used to connect the evaluation board to the user board. NQPACK100RB, HQPACK100RB179 is bundled. *5 0.65 mm pitch

Option tool

Name	Model type	Note
ROM alternate unit *5	MB2197-90 (with 100-V AC adapter)	 Memory board: Capable of substituting the memory on the target board Memory size: 4 Mbytes Data bus size: Selectable from among 8, 16, and 32-bit configurations Write protect function



Name	Model type	Note
Evaluation board (Main board)	MB91906EB	 Main board + daughter board For 5 V, 3 V products
Daughter board for MB91106A/F109	MB91910EB	Combined use main board (MB91906EB)

Programmer for FLASH microcontroller

• Parallel programmer

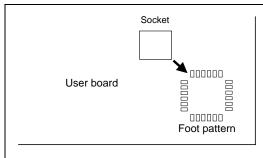
Product name	Package	Package code	Adapter unit
i roddot name	i dokuge	T dehage code	MINATO ELECTRONICS INC. *3
MB91F109PF	QFP-100 (0.65 mm,⊡14 × 20 mm)	FPT-100P-M06	MF00-783
MB91F109PFV	LQFP-100 (0.65 mm, 14 × 14 mm)	FPT-100P-M05	MF00-782

Serial programmer

Product name	Serial programmer
Froduct name	Yokogawa Digital Computer Corporation*4
MB91F109PF MB91F109PFV	NETIMPRESS

*1 : The adapter requires an IC socket manufactured by YAMAICHI ELECTRONICS Co., Ltd. (Separately priced) <Contact> Yamaichi Electric Mfg. TEL: 81-3-3778-6121

*2 : The IC socket is mounted on the foot pattern on the user board.



*3 : MINATO ELECTRONICS INC.

<Contact> TEL: 045-591-5611, FAX: 045-592-2854 http://www.minato.co.jp/index_e.html *4 : Yokogawa Digital Computer Corporation <Contact> TEL042-333-6224 FAX : 042-352-6107

http://www.ydc.co.jp/micom/index_E.htm

*5 : A ROM alternate unit is used connecting with a CPU bus. In the case of use, it is necessary to design so that ROM alternate unit can be connected on target board.

For MB91107A/108

ICE (made by Fujitsu)

Standard tool

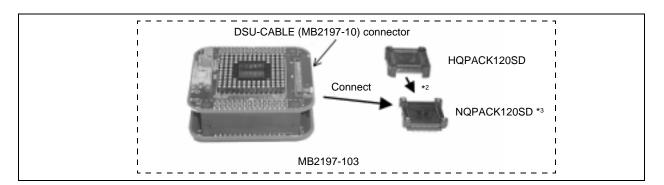
Name	Model type	Note
Evaluation device	MB91V108	—
Emulator main unit for FR (DSU2/3)	MB2197-01	 The systems development support tool which used MCU for evaluating FR and builds in DSU interface. Power supply voltage : AC100 V or AC200 V Dimensions : 210 mm (width) × 297 mm (depth) × 87 mm (height) Weight : 2.7 kg With MB2197-10 (DSU2/3 cable)
Adapter (LQFP-120)	MB2197-103	 Adapter unit to connect the user system using an LQFP120. NQPACK120SD and HQPACK120SD are bundled ^{*9} MB91V108 is required separatery

Option tool

ROM alternate unit *3 MB2197-90 (with 100-V	el type	Note
		• Memory size: 4 Mbytes

Option

Name	Model type	Note
DSU2/3 cable	MB2197-10	Used to connect the emulator main unit to the adaptor unit or the adapter board.



Evaluation board

Name	Model type	Note
Evaluation board (Main board)	MB91906EB	 Main board + daughter board For 5 V, 3 V products
Daughter board for MB91107A/108/121	MB91907EB	 Connection to ICE (made by Fujitsu) Combined use main board(MB91906EB)

Third party

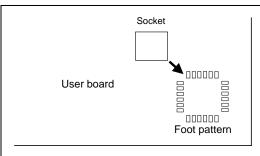
Company name	Name	Note
SOPHIA SYSTEMS CO., LTD	UniSTAC for MB91107/108/121	FR TYPE 2

*1 : The adapter requires an IC socket manufactured by YAMAICHI ELECTRONICS Co., Ltd. (Separately priced) <Contact> Yamaichi Electric Mfg.TEL: 81-3-3778-6121

*2 : The IC socket is mounted on the foot pattern on the user board.

32-bit FR Family Support Tools

*3 : A ROM alternate unit is used connecting with a CPU bus. In the case of use, it is necessary to design so that ROM alternate unit can be connected on target board.



For MB91110

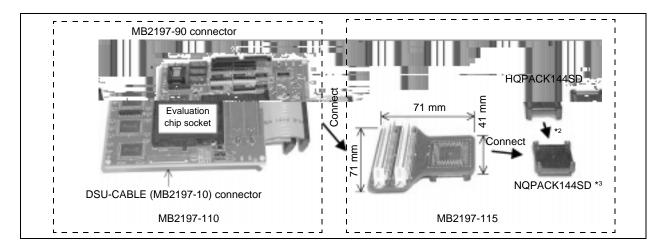
ICE (made by Fujitsu)

Standard tool

Name	Model type	Note
Evaluation device	MB91V110	—
Emulator main unit for FR (DSU3/4)	MB2198-01	 The systems development support tool which used MCU for evaluating FR and builds in DSU interface. Power supply voltage : AC100 V or AC200 V Dimensions : 150 mm (width) × 210 mm (depth) × 46 mm (height) Weight : 2.7 kg MB2198-10 (DSU3/4 cable) is required separatery
DSU3/4 cable	MB2198-10	 Used to connect the MB2198-01 to the adapter board.
PGA299P evaluation board for FR-DSU3	MB2197-110	 Connection to MB2197-10. Combined use MB2197-115. Capable of connection to ROM alternate unit (MB2197-90) .Header cable is bundled. MB91V110 is required separatery
LQFP-144 Header for MB2197-110	MB2197-115	 QFP144 header board for MB2197-110 Used to connect the evaluation board to the user board NQPACK144SD and HQPACK144SD ^{11, 2} are bundled

• Option tool

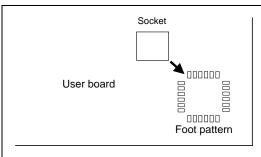
Name	Model type	Note
ROM alternate unit *3	MB2197-90 (with 100-V AC adapter)	 Memory board: Capable of substituting the memory on the target board Memory size: 4 Mbytes Data bus size: Selectable from among 8, 16, and 32-bit configurations Write protect function



Name	Model type	Note
Evaluation board (Main board)	MB91906EB	 Main board + daughter board For 5 V, 3 V products
Daughter board for MB91110	MB91904EB	Used to connect the adapter to the ICE (made by Fujitsu).

*1 : The adapter requires an IC socket manufactured by YAMAICHI ELECTRONICS Co., Ltd. (Separately priced) <Contact> Yamaichi Electric Mfg.TEL: 81-3-3778-6121

*2 : The IC socket is mounted on the foot pattern on the user board.



*3 : A ROM alternate unit is used connecting with a CPU bus. In the case of use, it is necessary to design so that ROM alternate unit can be connected on target board.

For MB91121

ICE (made by Fujitsu)

Standard tool

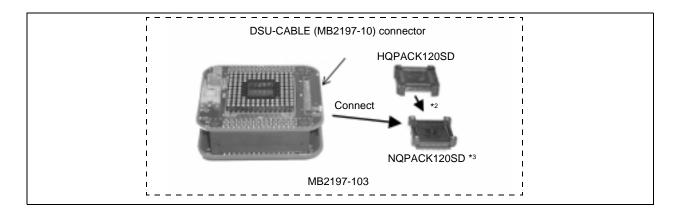
Name	Model type	Note
Evaluation device	MB91V121	_
Emulator main unit for FR (DSU2/3)	MB2197-01	 The systems development support tool which used MCU for evaluating FR and builds in DSU interface. Power supply voltage : AC100V or AC200 V Dimensions : 210 mm (width) × 297 mm (depth) × 87 mm (height) Weight : 2.7 kg With MB2197-10 (DSU2/3 cable)
Adapter (LQFP-120)	MB2197-103	 Adapter unit to connect the user system using an LQFP120. NQPACK120SD, HQPACK120SD is bundled ^{*9} MB91V108 is required separatery

Option tool

Name	Model type	Note
ROM alternate unit *3	MB2197-90	 Memory board: Capable of substituting the memory on the target board Memory size: 4 Mbytes Data bus size: Selectable from among 8, 16, and 32-bit configurations Write protect function

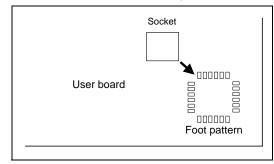
• Option

Name	Model type	Note
DSU2/3 cable	MB2197-10	Used to connect the emulator main unit to the adaptor unit or the adapter board.



Name	Model type	Note
Evaluation board (Main board)	MB91906EB	 Main board + daughter board For 5 V, 3 V products
Daughter board for MB91107A/108/121	MB91907EB	 Connection to ICE (made by Fujitsu) Combined use main board (MB91906EB)

- *1 : The adapter requires an IC socket manufactured by YAMAICHI ELECTRONICS Co., Ltd. (Separately priced) <Contact> Yamaichi Electric Mfg. TEL: 81-3-3778-6121
- *2 : The IC socket is mounted on the foot pattern on the user board.



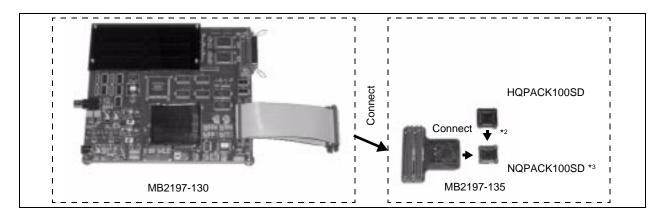
*3 : A ROM alternate unit is used connecting with a CPU bus. In the case of use, it is necessary to design so that ROM alternate unit can be connected on target board.

For MB91F127/128

ICE (made by Fujitsu)

Standard tool

Name	Model type	Note	
Evaluation device	MB91FV129	—	
Emulator main unit for FR (DSU3/4)	MB2198-01	 The systems development support tool which used MCU for evaluating FR and builds in DSU interface Power supply voltage : AC100 V or AC200 V Dimensions : 150 mm (width) × 210 mm (depth) × 46 mm (height) Weight : 2.7 kg MB2198-10 (DSU3/4 cable) is required separatery 	
DSU3/4 cable	MB2198-10	Used to connect the MB2198-01 to the adapter board	
PGA299P adapter board type 3 for MB91FV129	MB2197-160	 User alternate memory : 4 MB Header cable is bundled MB91FV129 is required separatery 	
LQFP-100Pheader board	MB2197-162	 QFP100 header board for MB2197-160 Used to connect the adapter board to the user board NQPACK100SD and HQPACK100SD *1, ² are bundled 	



Evaluation board

Name	Model type	Note
Evaluation board (Main board)	MB91906EB	 Main board + daughter board For 5 V, 3 V products
Daughter board for MB91106A/109	MB91910EB	Used to connect the adapter to the ICE (made by Fujitsu)

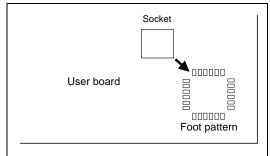
Programmer for FLASH microcontroller • Parallel programmer

MB91F127PFV MB91F128PFVLQFP-100 (0.5 mm, □14 × 14 mm)FPT-100P-M05TE110-123F14AP—	Product name	Package	Package code	Adapter unit	
EPT-100P-M05 TE110-123E14AP —	eulet name	(leadpitch, body size)	. uonago oouo	AndoElectricCo., Ltd. *3	MINATO ELECTRONICS INC. *4
			FPT-100P-M05	TE110-123F14AP	—

Serial programmer

Product name	Serial programmer
i roduct name	Yokogawa Digital Computer Corporation *5
MB91F127PFV MB91F128PFV	NETIMPRESS

- *1 : The adapter requires an IC socket manufactured by YAMAICHI ELECTRONICS Co., Ltd. (Separately priced) <Contact> Yamaichi Electric Mfg.TEL: 81-3-3778-6121
- *2 : The IC socket is mounted on the foot pattern on the user board.



- *3 : AndoElectricCo., Ltd.
- <Contact> TEL : 044-549-7300 *4 : MINATO ELECTRONICS INC.
- <Contact> TEL : 045-591-5611, FAX : 045-592-2854 *5 : Yokogawa Digital Computer Corporation
 - <Contact> TEL042-333-6224 FAX : 042-352-6107

For MB91133, MB91F133A

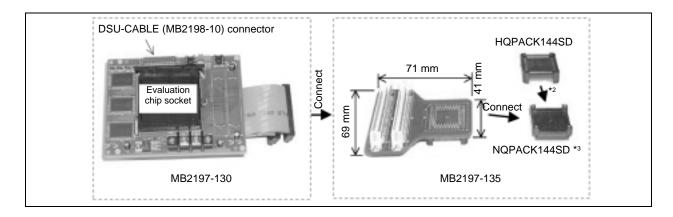
- ICE (made by Fujitsu)
- Standard tool

http://info.tactnet.co.jp/ando-fsg/e/

http://www.minato.co.jp/index_e.html

http://www.ydc.co.jp/micom/index_E.htm

Name	Model type	Note	
Evaluation device	MB91FV130	—	
Emulator main unit for FR (DSU3/4)	MB2198-01	 The systems development support tool which used MCU for evaluating FR and builds in DSU interface Power supply voltage : AC100V or AC200 V Dimensions : 150 mm (width) × 210 mm (depth) × 46 mm (height) Weight : 2.7 kg MB2198-10 (DSU3/4 cable) is required separatery 	
DSU3/4 cable	MB2198-10	Used to connect the MB2198-01 to the adapter board.	
PGA299P evaluation board type 2 for FR-DSU3	MB2197-130	 Connection to MB2197-10. Combined use MB2197-135. Header cable is bundled MB91FV130 is required separatery 	
LQFP-144 Header type 2	MB2197-135	 LQFP144P header board for MB2197-130 Used to connect the evaluation board to the user board NQPACK144SD and HQPACK144SD are bundled *1 	



• Option tool

Name	Model type	Note
ROM alternate unit *4	MB2197-90	 Memory board: Capable of substituting the memory on the target board Memory size: 4 Mbytes Data bus size: Selectable from among 8, 16, and 32-bit configurations Write protect function

Evaluation board

Name	Model type	Note
Evaluation board (Main board)	MB91906EB	 Main board + daughter board For 5 V, 3 V products
Evaluation board for MB91130 series	MB91908EB	It can be used only.

Programmer for FLASH microcontroller

Parallel programmer

Product name	Package (leadpitch,body size)	Package code	Adap	oter unit
		. uonago oouo	AndoElectricCo., Ltd.*5	MINATO ELECTRONICS INC.*6
MB91F133APMT2	LQFP-144 (0.5 mm, □20 × 20 mm)	FPT-144P-M08	_	MF00-871
MB91F133APBT	BGA-144 (0.8 mm, □12 × 12 mm)	BGA-144P-M01		MF00-870

Serial programmer

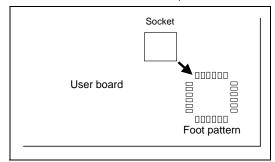
Product name	Serial programmer	
	Yokogawa Digital Computer Corporation*7	
MB91F133APMT2 MB91F133APBT	NETIMPRESS	

Third party

Company name	Name	Note
Yokogawa Digital Computer Corporation *8	Advice (AD250 series)	Package : LQFP-144 (0.5 mmpitch)

*1 : The header requires the NQPACK manufactured by Tokyo Eletech Co. <Contact>TEL: 81-3-5295-1661

*2 : The IC socket is mounted on the foot pattern on the user board.



*3 : The NQPACK and HQPACK can be used to hold and cover a chip, respectively.

- *4 : A ROM alternate unit is used connecting with a CPU bus. In the case of use, it is necessary to design so that ROM alternate unit can be connected on target board.
- *5 : AndoElectricCo., Ltd.

<Contact> TEL: 044-549-7300

*6 : MINATO ELECTRONICS INC.

<Contact> TEL: 045-591-5611, FAX: 045-592-2854 *7: Yokogawa Digital Computer Corporation

<Contact> TEL042-333-6224 FAX : 042-352-6107
*8 : Yokogawa Digital Computer Corporation

<Contact> TEL : 042-333-6222 FAX : 042-352-6107

http://info.tactnet.co.jp/ando-fsg/e/

http://www.minato.co.jp/index_e.html

http://www.ydc.co.jp/micom/index_E.htm

http://www.ydc.co.jp/advice/advice-e/index.htm

For MB91151A/154/155/F155A

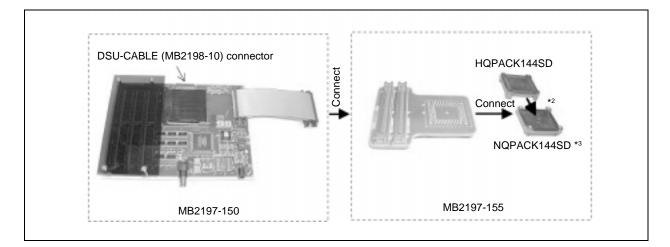
ICE (made by Fujitsu)

Standard tool

Name	Model type	Note	
Evaluation device	MB91V151A MB91FV150	—	
Emulator main unit for FR (DSU3/4)	MB2198-01	 The systems development support tool which used MCU for evaluating FR and builds in DSU interface. Power supply voltage : AC100 V or AC200 V Dimensions : 150 mm (width) × 210 mm (depth) × 46 mm (height) Weight : 2.7 kg MB2198-10 (DSU3/4 cable) is required separatery 	
DSU3/4 cable	MB2198-10	Used to connect the MB2198-01 to the adapter board.	
Adapter unit	MB2197-150	 Connection to MB2198-10 Capable of real-time display of internal RAM (6 points) Built-in function for measuring two-point execution time Combined use MB2197-155 	
LQFP-144header board	MB2197-155	 Used to connect the adapter board to the user board. NQPACK144SD and HQPACK144SD are bundled *1 	

• Evaluation device

N	ame	Model type	Note
Evaluation devi	ce for MB91151A	MB91V151A	For MB91151A
Evaluation devi MB91155, MB9	ce for MB91154, 1F155A	MB91FV150	For MB91154, MB91155 and MB91F155A



Option

Name	Model type	Note
ROM alternate unit *4	MB2197-90 (with 100-V AC adapter)	 Memory board: Capable of substituting the memory on the target board Memory size: 4 Mbytes Data bus size: Selectable from among 8, 16, and 32-bit configurations Write protect function

Name	Model type	Note
Evaluation board	MB91906EB	 Main board + daughter board FlashROM, DRAM, etc. Built-in AC100 V, ACAdapter is bundled.
Evaluation board for MB91150 series	MB91911EB	It can be used only.

Programmer for FLASH microcontroller

Parallel programmer

FProduct name	Package	Package code	Ada	pter unit
i i roudet name	(leadpitch, body size)	r uonago oouo	AndoElectricCo., Ltd.*5	MINATO ELECTRONICS INC.*6
MB91F155APMT2	LQFP-144 (0.5 mm, □20 × 20 mm)	FPT-144P-M08	TE110-155F10AP	MF00-871
Serial programmer				

Product name	Serial programmer	
	Yokogawa Digital Computer Corporation*7	
MB91F155APMT2	NETIMPRESS	

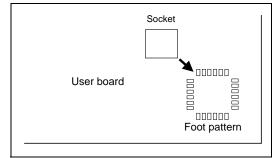
Third party

Company name	Name	Note
SOPHIA SYSTEMS CO., LTD *8	UniSTAC (US72003G)	Package : LQFP-144 (0.5 mm pitch)

*1 : The header requires the NQPACK manufactured by Tokyo Eletech Co.

<Contact>TEL: 81-3-5295-1661

*2 : The IC socket is mounted on the foot pattern on the user board.



*3 : The NQPACK and HQPACK can be used to hold and cover a chip, respectively.

*4 : A ROM alternate unit is used connecting with a CPU bus. In the case of use, it is necessary to design so that ROM alternate unit can be connected on target board.

http://info.tactnet.co.jp/ando-fsg/e/

*5 : AndoElectricCo., Ltd.		
<contact> TEL: 044-549-7300</contact>		

TEL : 045-591-5611, FAX : 045-592-2854	http://www.minato.co.jp/index_e.html
Computer Corporation	
TEL042-333-6224 FAX : 042-352-6107	http://www.ydc.co.jp/micom/index_E.htm
S CO., LTD	
044-989-7253 FAX : 044-989-7104	http://www.sophia.com/
	TEL : 045-591-5611, FAX : 045-592-2854 computer Corporation TEL042-333-6224 FAX : 042-352-6107 & CO., LTD

For MB91230 series

ICE (made by Fujitsu)

Standard tool

Name	Model type	Note
Evaluation device	MB91V230	—
Emulator main unit for FR (DSU4)	MB2198-01	 The systems development support tool which used MCU for evaluating FR and builds in DSU interface. Power supply voltage : AC100V or AC200 V Dimensions : 150 mm (width) × 210 mm (depth) × 46 mm (height) Weight : 2.7 kg With MB2197-10 (DSU4 cable)
Adapter (BGA-401)	MB2198-120	 Connection to MB2198-01 Combined use MB2198-121 Headerl/F cable is bundled
Header (LQFP-120)	MB2198-121	 LQFP120 header board for MB2198/120 Used to connect the adapter board to the user board HQPACK120SD and NQPACK120SD are bundled *1

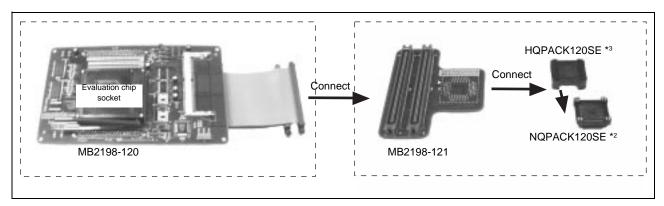
Programmer for FLASH microcontroller

Parallel programme

Product name	Package	Package code	Adapter unit	
(leadpitch, body size)			AndoElectricCo., Ltd. *4	MINATO ELECTRONICS INC. *5
MB91F233	LQFP-120 (0.4 mm, 14 × 14 mm)	FPT-120P-M05	TEF110-233F20AP	MF13-1330
a				

Serial programmer

Product name	Serial programmer
	Yokogawa Digital Computer Corporation *6
MB91F233	NETIMPRESS



Evaluation board

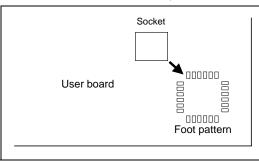
Name	Model type	Note
Evaluation board for MB91F233	Under development	It can be used only.

Third party

Company name	Name	Note
Yokodawa Didital Computer Corporation */	AdvicePLUS POD : YF700	Package : LQFP-144 (0.4 mm pitch)

*1 : The header requires the NQPACK manufactured by Tokyo Eletech Co. <Contact>TEL: 81-3-5295-1661

*2 : The IC socket is mounted on the foot pattern on the user board.



- *3 : The NQPACK and HQPACK can be used to hold and cover a chip, respectively.
- *4 : AndoElectricCo., Ltd.
 - <Contact> TEL: 044-549-7300
- *5 : MINATO ELECTRONICS INC. <Contact> TEL : 045-591-5611, FAX : 045-592-2854
- *6 : Yokogawa Digital Computer Corporation <Contact> TEL042-333-6224 FAX : 042-352-6107
- *7 : Yokogawa Digital Computer Corporation
 - <Contact> TEL: 042-333-6222 FAX: 042-352-6107

http://info.tactnet.co.jp/ando-fsg/e/

http://www.minato.co.jp/index_e.html

http://www.ydc.co.jp/micom/index_E.htm

http://www.ydc.co.jp/advice/advice-e/index.htm

For MB91260 series

ICE (made by Fujitsu)

Standard tool

Name	Model type	Note
Evaluation device	MB91V260	—
Emulator main unit for FR (DSU4)	MB2198-01	 The systems development support tool which used MCU for evaluating FR and builds in DSU interface. Power supply voltage : AC100 V or AC200 V Dimensions : 150 mm (width) × 210 mm (depth) × 46 mm (height) Weight : 2.7 kg With MB2197-10 (DSU4 cable)
Adapter board	MB2198-120	 Connection to MB2198-01 Combined use MB2198-121 Header I/F cable is bundled
Adapter (LQFP-120)	MB2197-103	 NQPACK120SD, HQPACK120SD is bundled ^{'9} MB91V108 is required separatery
header board (QFP-100)	MB2198-122	 QFP100header board for MB2198-120 Adapter unit to connect the user system HQPACK100SD and NQPACK100SD are bundled^{*1}

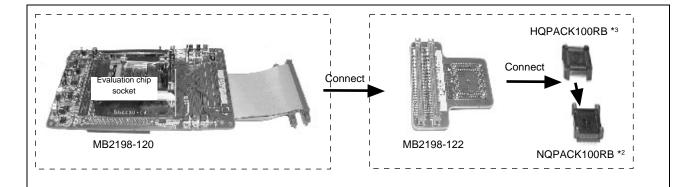
Programmer for FLASH microcontroller

Parallel programmer

Product name	Package	Package code	Adapter unit	
(leadpitch, body size)	(leadpitch, body size)		AndoElectricCo., Ltd. *4	MINATO ELECTRONICS INC. *5
MB91F264	QFP-100 (0.65 mm, □14 × 20 mm)	FPT-100P-M06	TEF110-264F21AP	MF13-1427

Serial programmer

Product name	Serial programmer
Product name	Yokogawa Digital Computer Corporation *6
MB91F264	NETIMPRESS



Name	Model type	Note		
Evaluation board for MB91F264	Under development	It can be used only.		

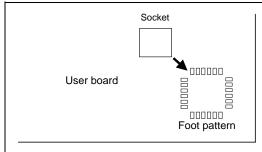
Third party

Evaluation board

Sunhayato Corporation *7		
Name	Model type Note	
Main board	BBF2001-MB01	 Connection to ICE (MB2198-01 : made by Fujitsu) Main board + daughter board Locating signal check pin to all terminals Input voltage change for an analog input terminal is possible (variable resistance) Function of LED lightning for output port (P00 to P17) Evaluate the capability of communication between PC and microcomputer with UART (mounted DSUB 9pin) Bult-in connector for serial programmer (Yokogawa Digital Computer Corporation)
Daughter board for MB91260 series	BBF-2001 -FR100CAN2-NB	 NQPACK type (0.65 mm pitch, □14 mm × 20 mm) Combined use main board (BBF2001-MB01)
Main board + daughter board	BBF-2001 -FR100CAN2-NS	Main board (BBF2001-MB01) + daughter board (BBF-2001-FR100CAN2-NB)

*1 : The header requires the NQPACK manufactured by Tokyo Eletech Co.

- <Contact>TEL: 81-3-5295-1661
- $^{\ast}2$: The IC socket is mounted on the foot pattern on the user board.



*3 : The NQPACK and HQPACK can be used to hold and cover a chip, respectively.

- *4 : AndoElectricCo., Ltd.
 - <Contact> TEL: 044-549-7300
- *5 : MINATO ELECTRONICS INC.
- <Contact> TEL : 045-591-5611, FAX : 045-592-2854 *6 : Yokogawa Digital Computer Corporation
- <Contact> TEL042-333-6224 FAX : 042-352-6107 *7 : Sunhayato Corporation
 - <Contact> TEL03-3984-7791 FAX03-3971-0535

http://info.tactnet.co.jp/ando-fsg/e/

http://www.minato.co.jp/index_e.html

http://www.ydc.co.jp/micom/index_E.htm


http://www.sunhayato.co.jp/adapter/cpu/cpusouko.html

For MB91302A

ICE (made by Fujitsu)

• Standard tool

Name	Model type	Note
Evaluation device	MB91V301A	—
Emulator main unit for FR (DSU3/4)	MB2198-01	 The systems development support tool which used MCU for evaluating FR and builds in DSU interface. Power supply voltage : AC100V or AC200 V Dimensions : 150 mm (width) × 210 mm (depth) × 46 mm (height) Weight : 2.7 kg MB2198-10 (DSU3/4 cable) is required separatery
DSU3/4 cable	MB2198-10	Used to connect the MB2198-01 to the adapter board.
Adapter board for MB91V301A	MB2198-100	 Connection to MB2198-01/10 Combined use MB2198-101 MB91V301A is required separatery
Header board for LQFP-144	MB2198-101	 Header board connect to the user system using an LQFP-144 NQPACK144SE and HQPACK144SE are bundled *1



• Option tool

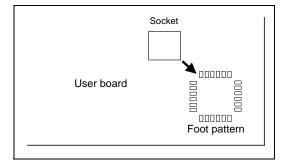
Name	Model type	Note
RAM board	MB2198-90	 Used to external ROM alternate memory 32-bit bus : 4 MB, 16-bit bus : 2 MB
ROM alternate unit *4	MB2197-90 (with 100-V AC adapter)	 Memory board: Capable of substituting the memory on the target board Memory size: 4 Mbytes Data bus size: Selectable from among 8, 16, and 32-bit configurations Write protect function

Evaluation board

Name	Model type	Note
Evaluation board		 Main board + daughter board FlashROM, DRAM, etc. Built-in AC100 V, ACAdapter is bundled.
Evaluation board for MB91302A	MB91914EB	It can be used only.

*1 : The header requires the NQPACK manufactured by Tokyo Eletech Co. <Contact>TEL: 81-3-5295-1661 32-bit FR Family Support Tools

*2 : The IC socket is mounted on the foot pattern on the user board.



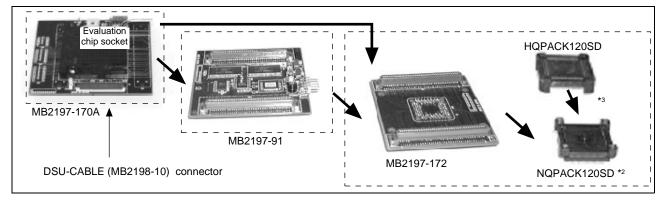
- *3 : The NQPACK and HQPACK can be used to hold and cover a chip, respectively. *4 : A ROM alternate unit is used connecting with a CPU bus. In the case of use, it is necessary to design so that ROM alternate unit can be connected on target board.

For MB91306R, MB91307B, MB91307R

ICE (made by Fujitsu)

Standard tool

Name	Model type	Note
Evaluation device	MB91V307R	—
Emulator main unit for FR (DSU3/4)	MB2198-01	 The systems development support tool which used MCU for evaluating FR and builds in DSU interface. Power supply voltage : AC100 V or AC200 V Dimensions : 150 mm (width) × 210 mm (depth) × 46 mm (height) Weight : 2.7 kg MB2198-10 (DSU3/4 cable) is required separatery
DSU3/4 cable	MB2198-10	Used to connect the MB2198-01 to the adapter board.
DSU-FR emulator PGA-135PAdapter	MB2197-170A	 Adapter board for MB91V307R MB2197-170A + MB2197-172 or MB2197-170A + MB2197-91 + MB2197-172 MB91V307R is required separatery
DSU-FR emulator LQFP-120PHeader type 2	MB2197-172	 Header board connect to the user system using an LQFP-120 NQPACK120SD, HQPACK120SD is bundled *1



Option tool

Name	Model type	Note
RAM board	MB2197-91	 Used to external ROM alternate memory 32-bit bus : 4 MB, 16-bit bus : 2 MB
ROM alternate unit *4	MB2197-90 (with 100-V AC adapter)	 Memory board: Capable of substituting the memory on the target board Memory size: 4 Mbytes Data bus size: Selectable from among 8, 16, and 32-bit configurations Write protect function

Evaluation board

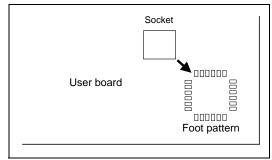
Name	Model type	Note
Evaluation board	MB91906EB	 Main board + daughter board FlashROM, DRAM, etc. Built-in AC100 V, ACAdapter is bundled.
Evaluation board for MB91306/307	MB91915EB	It can be used only.

Third party

Company name	Name	Note
Yokogawa Digital Computer Corporation *5	Advice (AD250 series)	Package : LQFP-120 (0.5 mm pitch)

*1 : The header requires the NQPACK manufactured by Tokyo Eletech Co. <Contact>TEL: 81-3-5295-1661

*2 : The IC socket is mounted on the foot pattern on the user board.



*3 : The NQPACK and HQPACK can be used to hold and cover a chip, respectively.

*4 : A ROM alternate unit is used connecting with a CPU bus. In the case of use, it is necessary to design so that ROM alternate unit can be connected on target board.

*5 : Yokogawa Digital Computer Corporation

<Contact> TEL : 042-333-6222 FAX : 042-352-6107 http://www.ydc.co.jp/advice/advice-e/index.htm

For MB91340 series

ICE (made by Fujitsu)

Standard tool

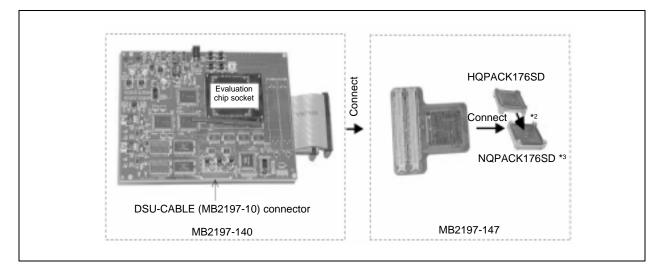
Name	Model type	Note
Evaluation device	MB91V340	—
Emulator main unit for FR (DSU2/3)	MB2197-01	 The systems development support tool which used MCU for evaluating FR and builds in DSU interface. Power supply voltage : AC100 V or AC200 V Dimensions : 210 mm (width) × 297 mm (depth) × 87 mm (height) Weight : 2.7 kg With MB2197-10 (DSU2/3 cable)
Adapter board	MB2197-140	 Connection to MB2197-10 Combined use MB2197-147 Header I/F cable is bundled
LQFP-176header board	MB2197-147	 Header board for MB2197-140 Used to connect the adapter board to the user board. HQPACK176SD and NQPACK176SD are bundled *1

 Option too 	b
--------------------------------	---

Name	Model type	Note
ROM alternate unit *4	MB2197-90 (with 100-V AC adapter)	 Memory board: Capable of substituting the memory on the target board Memory size: 4 Mbytes Data bus size: Selectable from among 8, 16, and 32-bit configurations Write protect function

Option

Name	Model type	Note
DSU cable	MB2197-10 DSU (2/3 cable)	Used to connect the Emulator main unit to the adapter board

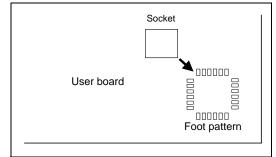


Name	Model type	Note
Evaluation board (Main board)	MB91906EB	 Main board + daughter board For 5 V, 3 V products
Daughter board for MB91340	MB91912EB	Combined use main board (MB91906EB)

*1 : The header requires the NQPACK manufactured by Tokyo Eletech Co.

<Contact>TEL: 81-3-5295-1661

*2 : The IC socket is mounted on the foot pattern on the user board.



*3 : The NQPACK and HQPACK can be used to hold and cover a chip, respectively.

*4 : A ROM alternate unit is used connecting with a CPU bus. In the case of use, it is necessary to design so that ROM alternate unit can be connected on target board.

For MB91350A series

ICE (made by Fujitsu)

• Standard tool

Name	Model type	Note
Evaluation device	MB91V350A	_
Emulator main unit for FR (DSU4)	MB2198-01	 The systems development support tool which used MCU for evaluating FR and builds in DSU interface. Power supply voltage : AC100 V or AC200 V Dimensions : 150 mm (width) × 210 mm (depth) × 46 mm (height) Weight : 2.7 kg With MB2197-10 (DSU4 cable)
Adapter board for MB91350A	MB2198-110	 Connection to MB2198-01 Combined use MB2198-111 or MB2198-112 Header I/F cable is bundled Bult-in emulation memory

Header

Name	Model type	Note
Header for MB91352A/ MB91353A/MB91F353A (LQFP-120)	MB2198-112	 LQFP120 header board for MB2198-110 Used to connect the adapter board to the user board. NQPACK120SD and HQPACK120SD are bundled *1
Header for MB91354A/ MB91355A/MB91F355A (LQFP-176)	MB2198-111	 LQFP176 header board for MB2198-110 Used to connect the adapter board to the user board HQPACK176SD and NQPACK176SD are bundled *1

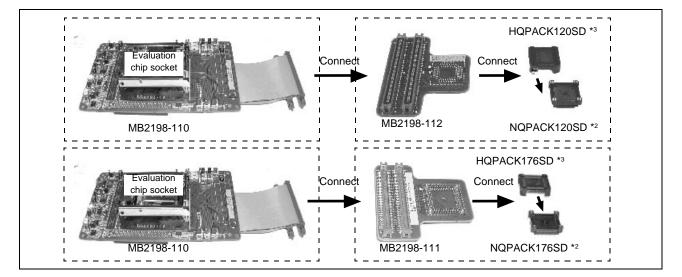
Programmer for FLASH microcontroller

Parallel programmer

Product name	Package	Package code	Adapter unit	
	(leadpitch, body size)		AndoElectricCo., Ltd. *4	MINATO ELECTRONICS INC. *5
MB91F353A	LQFP-120 (0.5mm, □16 × 16 mm)	FPT-120P-M21	TEF110-353F18AP	Under development
MB91F355A	LQFP-176 (0.5 mm, □24 × 24 mm)	FPT-176P-M02	TEF110-355F19AP	MF13-1361

Serial programmer

FR Familyïiñº	Serial programmer		
	Yokogawa Digital Computer Corporation *6		
	1B91F353A 1B91F355A	NETIMPRESS	



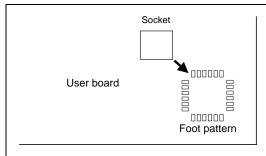
Main board

Name	Model type	Note
Evaluation board (Main board)	MB91906EB	 Main board + daughter board For 5 V, 3 V products
Daughter board		

• Daughter board				
Name	Model type	Note		
Daughter board for MB91F353A	Under development	—		
Daughter board for MB91F355A	MB91916EB	Combined use main board (MB91906EB)		

*1 : The header requires the NQPACK manufactured by Tokyo Eletech Co. <Contact>TEL: 81-3-5295-1661

*2 : The IC socket is mounted on the foot pattern on the user board.



- *3 : The NQPACK and HQPACK can be used to hold and cover a chip, respectively.
- *4 : AndoElectricCo., Ltd.
- <Contact> TEL : 044-549-7300
- *5 : MINATO ELECTRONICS INC.
- <Contact> TEL : 045-591-5611, FAX : 045-592-2854 *6 : Yokogawa Digital Computer Corporation
 - <Contact> TEL042-333-6224 FAX : 042-352-6107

http://info.tactnet.co.jp/ando-fsg/e/

http://www.minato.co.jp/index_e.html

http://www.ydc.co.jp/micom/index_E.htm

For MB91360 series

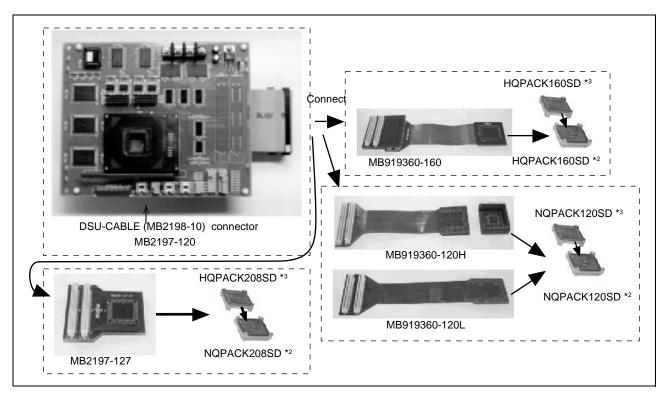
ICE (made by Fujitsu)

Standard tool

Name	Model type	Note
Evaluation device	MB91FV360GA	—
Emulator main unit for FR (DSU3/4)	MB2198-01	 The systems development support tool which used MCU for evaluating FR and builds in DSU interface. Power supply voltage : AC100 V or AC200 V Dimensions : 150 mm (width) × 210 mm (depth) × 46 mm (height) Weight : 2.7 kg MB2198-10 (DSU3/4 cable) is required separatery
DSU3/4 cable	MB2198-10	Used to connect the MB2198-01 to the adapter board
PGA401P Adapter board for MB91360	MB2197-120	 Connection to MB2197-10 Combined use MB2197-127 Bult-in external trace for evaluation device and user overlay memory MB91FV360 is required separatery

• Header board

Name	Model type	Note
120Pin header boardL for MB91360	MB919360-120L	 FPT-120P-M21 header board for MB2197-120. Connection to user board. NQPACK120SD and HQPACK120SD are bundled *1
120Pin header boardH for MB91360	MB919360-120H	 FPT-120P-M21 header board for MB2197-120. Connection to user board. NQPACK120SD and HQPACK120SD are bundled *1
160Pin header board for MB91360	MB919360-160	 FRT-160P-M15 header board for MB2197-120. Connection to user board NQPACK160SD and HQPACK160SD are bundled *1
QFP208Pin header board for MB91360	MB2197-127	 QFP208 header board for MB2197-120. Connection to user board. NQPACK208SD and HQPACK208SD are bundled *1



Option tool

Name	Model type	Note
ROM alternate unit *4	MB2197-90 (with 100-V AC adapter)	 Memory board: Capable of substituting the memory on the target board Memory size: 4 Mbytes Data bus size: Selectable from among 8, 16, and 32-bit configurations Write protect function

Evaluation board

Name	Model type	Note
Evaluation board	MB91906EB	 Main board + daughter board FlashROM, DRAM, etc. Built-in AC100 V, ACAdapter is bundled.
Evaluation board for MB91362GA	MB91913EB	It can be used only.

Programmer for FLASH microcontroller

Parallel programmer

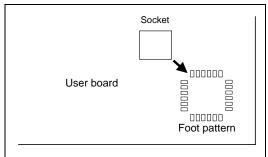
Product name	Package	Package code	Adapter unit	
	(leadpitch, body size)		AndoElectricCo., Ltd. *5	MINATO ELECTRONICS INC. *6
MB91F362GAPFVS	QFP-208 (0.5mm, □28 × 28 mm)	FPT-208P-M04	—	MF00-892
MB91F369GA	QFP-160 (0.65mm, □28 × 28 mm)	FPT-160P-M15		MF00-1272

Serial programmer

Product name	Serial programmer	
	Yokogawa Digital Computer Corporation *7	
MB91F362GAPFVS MB91F369GA	NETIMPRESS	

*1 : The header requires the NQPACK manufactured by Tokyo Eletech Co. <Contact>TEL: 81-3-5295-1661

*2 : The IC socket is mounted on the foot pattern on the user board.



*3 : The NQPACK and HQPACK can be used to hold and cover a chip, respectively.

*4 : A ROM alternate unit is used connecting with a CPU bus. In the case of use, it is necessary to design so that ROM alternate unit can be connected on target board.

*5 : AndoElectricCo., Ltd.	
<contact> TEL: 044-549-7300</contact>	http://info.tactnet.co.jp/ando-fsg/e/
*6 : MINATO ELECTRONICS INC.	
<contact> TEL: 045-591-5611, FAX: 045-592-2854</contact>	http://www.minato.co.jp/index_e.html
*7 : Yokogawa Digital Computer Corporation	
<contact> TEL042-333-6224 FAX : 042-352-6107</contact>	http://www.ydc.co.jp/micom/index_E.htm

Part number	Package (leadpitch, body size)		Package code	Adaptor unit *1, *2
MB91F109PF	QFP-100	(0.65 mm, □14 × 20 mm)	FPT-100P-M06	MF00-783 *2
MB91F109PFV	LQFP-100	(0.65 mm, □14 × 14 mm)	FPT-100P-M05	MF00-782 *2
MB91F127	LQFP-100	(0.5 mm, □14 × 14 mm)	FPT-100P-M05	TE110-123F14AP *1
MB91F128	LQFP-100	(0.5 mm, □14 × 14 mm)	FPT-100P-M05	TE110-123F14AP *1
MB91F133APMT2	LQFP-144	(0.5 mm, □20 × 20 mm)	FPT-144P-M08	MF00-871 *2
MB91F133APBT	BGA-144	(0.8 mm, □12 × 12 mm)	BGA-144P-M01	MF00-870 *2
MB91F155APMT2	QFP-144	(0.5 mm ,	FPT-144P-M08	TE110-123F14AP *1 MF13-1003 *2
MB91F233	LQFP-120	(0.4 mm , □14 × 14 mm)	FPT-120P-M05	Under development *1 MF13-1330 *2
MB91F355	LQFP-176	(0.5 mm , □24 × 24 mm)	FPT-176P-M02	TEF110-355F19AP *1 MF13-1361 *2
MB91F353	LQFP-120	(0.5 mm , □16 × 16 mm)	FPT-120P-M21	TEF110-353F18AP *1 Under development *2
MB91F362GAPFVS	QFP-208	(0.5 mm , □28 × 28 mm)	FPT-208P-M04	MF00-892 *2
MB91F369GA	QFP-160	(0.65 mm, □28 × 28 mm)	FPT-160P-M15	MF00-1272 *2

FLASH Adaptor unit for FR families

*1: Adapter socket was supply from Ando Electric : TEL (81)53-576-1560FAX (81)53-576-1578 *2: Recommended EPROM programer:Minato Electronics MODEL 1890A + OU910 later than ver. 4.32q.

FAX (81)45-591-6451

TEL (81)45-591-5611

FR families Evaluation Board

• The FR30 series evaluation board can be used as a target board for running the emulator.

Main Board

Name	Part number	Remarks
Evaluation board for FR families (NEW MAIN BOARD)	MB91906EB	 With 100-V AC adapter. It is available according to the combination of daughter board as the target board of FR family for 3V or 5V power supply voltage (MB91130 is excluded). The capacity of Flash ROM or DRAM is increased. The succeeding model of MB91900EB (the evaluation board for FR family).

Daughter Board


Name	Part number	Remarks
Daughter board for MB91101A	MB91901EB	 It is two piece composition of NEW MAIN BOARD (MB91906EB) + daughter board and available. MB91V101A premounted. Connectable with ICE made by Fujitsu.
	MB91902EB	Connectable with ICE for MB91101A made by Yokogawa Digital Computer Corporation.
Daughter board for MB91106/F109	MB91910EB	It is two piece composition of NEW MAIN BOARD (MB91906EB) + daughter board and available.
Daughter board for MB91107/108/121	MB91907EB	Connectable with ICE made by Fujitsu. It is two piece composition of NEW MAIN BOARD (MB91906EB) + daughter board and available.
Daughter board for MB91110	MB91904EB	Connectable with ICE for MB91110 made by Fujitsu.
Daughter board for MB91F130	MB91908EB	Connectable with ICE made by Fujitsu by using the evaluation board.
Daughter board for MB91150 series	MB91911EB	It is two piece composition of NEW MAIN BOARD (MB91906EB) + daughter board and available.
Daughter board for MB91306/307	MB91915EB	It is two piece composition of NEW MAIN BOARD (MB91906EB) + daughter board and available.
Daughter board for MB91340 series	MB91912EB	It is two piece composition of NEW MAIN BOARD (MB91906EB) + daughter board and available.
Daughter board for MB91362GA	MB91913EB	It is two piece composition of NEW MAIN BOARD (MB91906EB) + daughter board and available.
Daughter board for MB91302A	MB91914EB	It is two piece composition of NEW MAIN BOARD (MB91906EB) + daughter board and available.
Daughter board for MB91369GA	Under development	It is two piece composition of NEW MAIN BOARD (MB91906EB) + daughter board and available.
Daughter board for MB91F355	MB91916EB	It is two piece composition of NEW MAIN BOARD (MB91906EB) + daughter board and available.
Evaluation board for MB91F233	Under development	Use only on an evaluation board is possible.

Simple Target Board

Name	Part number	Remarks
Simple target board for ICE connection for MB91101A (FR30 SRAM board)	MB91903EB	 It is two piece composition of NEW MAIN BOARD (MB91906EB) + simple target board and available. MB91V101A premounted. Connectable with ICE for MB91101A made by Fujitsu.

FR60Lite Family Evaluation Board (BBF2001) : Sun Hayato

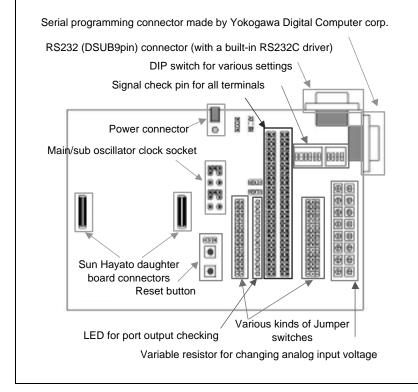
This is an evaluation board made by Sunhayato corp. in correspondence with Fujitsu FR families. It can be used to verify the operating status of F²MC-16LX families before they are actually embedded into a customer's system. As a consequence, development efficiency is accelerated. This board consists of a Sun Hayato mainboard and a Sun Hayato daughterboard. By changing the Sun Hayato daughterboard, it can be used for debugging with the (ICE) tool combined with the emulator debugger, evaluating a microcomputer with built-in flash memory and a serial programming. The board made by Sun Hayato is adaptable to various series by changing the daughterboard, while the mainboard is common to each part.

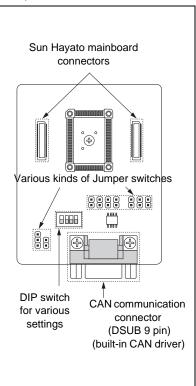


· Evaluation board configuration

Sun Hayato main board (BBF2001-MB01)

IC socket (clam shell type) daughter board (BBF2001-FR100CAN2-NB)





• Product configuration

Sun Hayato main board

Part number	Description
BBF2001-MB01	 Locating signal check pin to all terminals Capability of changing input voltage to analog input terminal (by variable resistor) Function of LED lightning for output port (P00 to P17) Evaluate the capability of communication between PC and microcomputer with UART (mounted DSUB 9pin) Can be use the serial programmer made by Fujitsu Can be use the serial programmer made by Yokogawa Digital Computer corp. Can be use the main board for F²MC-16LX

Sun Hayato daughter board

Part number	Description	Target microcontroller	Usage	note
BBF2001-FR100CAN2-NB	NQPACK type (0.65 mm pitch, □14 mm × 20 mm)	MB91260series	 Evaluation board connectable with (ICE) tool. Can be use the serial programmerfor FLASH microcontroller 	Built-in CAN trans- ceiver for extension on a daughter board

Sun Hayato main board + Sun Hayato daughter board

Part number	Description	Target microcontroller	Usage	note
BBF2001-FR100CAN2-NS	Main + NQPACK type (0.65 mm pitch, □14 mm × 20 mm)	MB91260 series	 Evaluation board connectable with (ICE) tool. Can be use the serial programmerfor FLASH microcontroller 	Built-in CAN trans- ceiver for extension on a daughter board

Target microcontroller

Series name	Package (leadpitch, body size) (mm)	note
MB91260 series	QFP-100 (0.65 mm pitch, □14 mm × 20 mm)	Built-in CAN transceiver for extension on a daughter board

Contact for details: Sun Hayato Co,. td. TEL : (81)3-3986-0403 FAX : (81)3-5396-9106

FR-V Family Features

VLIW (Very Long Instruction Word) flexible architecture

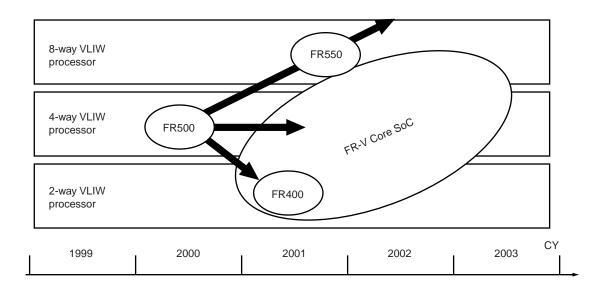
A performance range large from 2way to 8way of instruction parallel at the same architecture is realized. Sophisticated media processing for parallel data processing

A high performance is realized to media processing and Imaging processing for SIMD (Single Instruction Stream-Multiple Data Stream) execution.

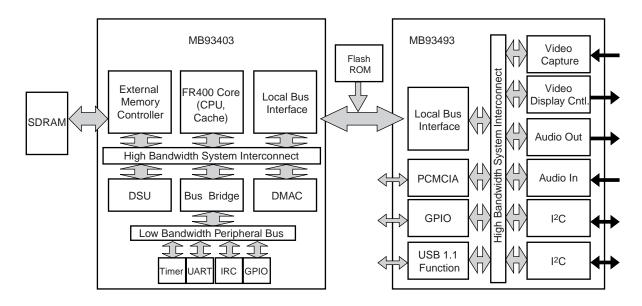
It develops as a core for SoC (System on Chip)

A peripheral circuit and an application specialization function are realized with one chip.

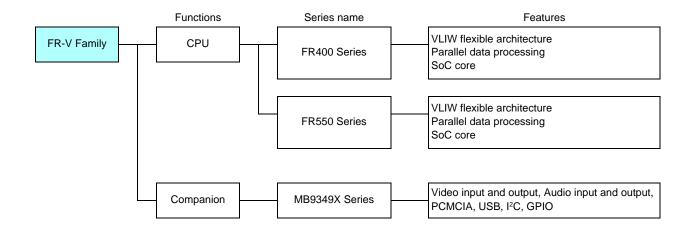
FR-V Family Product Range



Hardwear Configuration



FR-V Family



FR-V Family

CPU

	Operating									
Series name	Part number	power supply voltage	Package	VLIW issues *	operation frequency (MHz)	Register	Cache	Peak performance	Peripherals	
	FR400	MB93403	External : 3.3 V ± 0.15 V Internal : 1.8 V ± 0.09 V	PBGA 256P	2way (I, I, M, M, B)	266/ 200	32b × 32w (5R/3W)	Inst : 8KB/ 2way (1RW) Data : 8KB/ 2way (1RW) Single Load Single Store Non-Blocking	532MIPS 2128MOPS	SDRAMC IRC UART/ TIMER DMAC GPIO
	FR550	OMB9355X	External : 3.3 V ± 0.15 V Internal : 1.3 V ± 0.05 V	BGA 352P	8way (I, I, I, I, F, F, F, F, F M, M, M, M, B, B)	333MHz/ 300MHz	32b × 64w (10R/6W)	Inst : 32KB/ 4way (1RW) Data : 32KB/ 4way (2RW) Dual Load Dual Store Non-Blocking	1332MIPS 7992MOPS 1332MFLOPS	SDRAMC IRC UART/ TIMER DMAC GPIO

* : instruction set (I : Integer, F : Floting, M : Media, B : Branch) O : Under development

Companion

Series name	Part number	Operating power supply voltage	Package	Functions
MB9349X	MB93493	3.3 V ± 0.15 V	PBGA 256P	Video input and output (progressive/ interlace correspondence) Audio input and output (3 line type serial and PCM highway corre- spondence) PCMCIA (PCMCIA2.1/JEIDA4.2 conformity) USB (USB 1.1 conformity function) I ² C (100 Kbps, 400 Kbps) GPIO (40 bit)

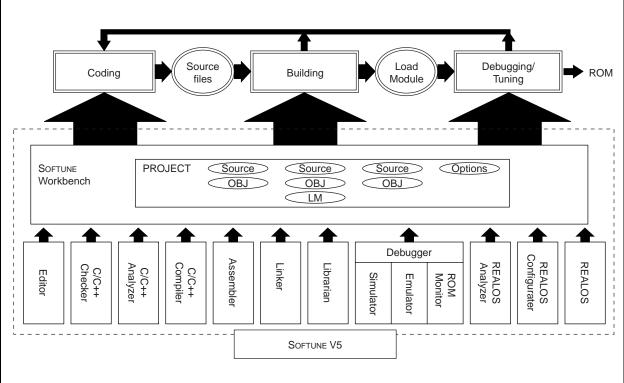
Integrated Development Environment

Fujitsu SOFTUNE/REALOS integrating a series of development tools and an open-source environment of GNUPro/ axLinux are available.

Tool Chain			Design Kit (Board)			Emulator		
	C/C++ Compiler,Assembler, Linker,Debugger,RTOS		FR400 VDK	FR550 VDK (*)		F	-J	ISV
SOFTUNE V5	Softune V5 is an integrated development environ- ment from Fujitsu, including a tuning tool to improve performance, which can harness the full power of			der development			Under o	developm
REALOS	the FR-V regardless of the VLIW architecture. REALOS is compliant with µITRON4.0.							
GNUPro	GNUPro is a development environment by Red Hat, Inc. and axLinux is an embedded Linux developed by AXE, Inc. in Kyoto, Japan. Both can support vari-							
axLinux	ous multimedia and networks in an open-source environment.							

SOFTUNE V5

Integrated environment covering the development processes from source coding and binary building to debugging, providing simple operations and high efficiency.



For details on the functions of SOFTUNE V5, refer to "FR Family Support Tools".

1. C/C++ Compiler

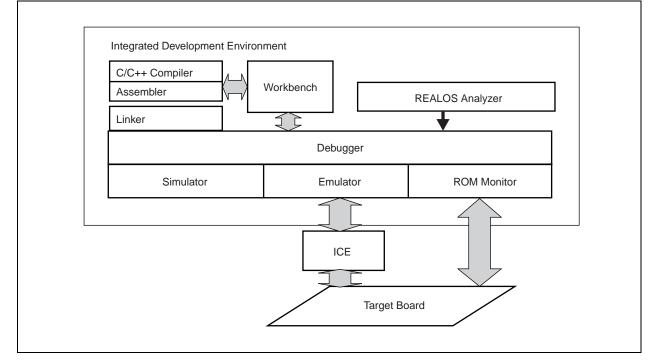
Incorporating the advanced VLIW optimization technology refined in the field of supercomputers, the C/C++ compiler gets the most out of the FR-V.

- High instruction-level parallelism
 Global scheduling using predicated and non-excepting instructions, providing high instruction-level parallelism.
- High coding efficiency Eliminating Nop instructions from empty slots and by using the packing flag, resulting in a compact code size
- C/C++/EC++ language support Capable of utilizing and saving platform-independent program resources

FR-V Family Support Tools

2. Debugger

The debugger enables debugging at both of the source code and assembly language levels as easily as with ordinary microcontrollers. It offers a choice of three debugging selectable depending on your situation.



3. REALOS/FRV

REALOS/FRV conforms to an industry standard of the mITRON4.0 Specification. The OS is optimized for the architecture of the FR-V and is based on a fast, compact kernel.

- µITRON4.0 compliant Conforming to an industry standard of the mITRON Specification
- High speed processing Context switching time: 1.95 microsecond (FR400 at 266 MHz)
- Compact Kernel code size: 25 KB (minimum)
- REALOS support tools Configurator Multitasking debugger C/C++ compiler REALOS system call inline expansion Task state transition analysis tool (REALOS analyzer)
- TCP/IP support Conforming to the ITRON TCP/IP Specification; supporting the BSD4.3 Socket Interface

Software Products

SOFTUNE V5 products

Package product name	Product model No.	Version	Component products	
FR-V Family S _{OFTUNE} Professional Pack	SP3660Z058	Rev : 500008	Workbench C/C++ compiler Assembler pack C/C++ analyzer C/C++ checker	
FR-V Family SOFTUNE REALOS/FRV BASIC	SP3660M058BA *	Rev : 500005	Kernel Configurator	
FR-V Family SOFTUNE REALOS/FRV EVALUATION	SP3660M058EV	Rev : 500005	REALOS analyzer	
FR-V Family SOFTUNE REALOS/FRV BASIC eTCP/IP	SP3660M058BB *	Rev : 500005	Kernel Configurator	
FR-V Family SOFTUNE REALOS/FRV EVALUATION eTCP/IP	SP3660M058EB	Rev : 500005	REALOS analyzer eTCP/IP	

- Operating environment: WindowsXP/Me/2000/98/NT4.0

- Each software product can be licensed for multiple packages (1, 3, 5, or 10 packages). Check the end (-P01, -P03, -P05, -P10) of the model number of each product to specify the number of packages to be licensed.

*: BASIC products are available with kernel source contained. Check the end (-S) of the model number of each BASIC product to specify the package containing the kernel source.

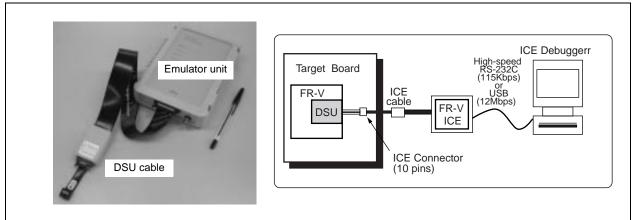
ISV products

Туре	Product name	HOST	Vendor
Cross software tools (compiler, assembler, linker, debugger, etc.)	GNUPro	SPARC station/Solaris PC/Windows PC/Linux	Red Hat K.K. 3F Shin-Kanda Building, 2-15-2 Soto-Kanda Chiyoda-ku, Tokyo 101-0021, Japan TEL: +81-3-3257-0411, FAX: +81-3-3257-0410 Website: http://www.jp.redhat.com/
Realtime OSS	axLinux (Embedded Linux)	PC/Linux	AXE, Inc. 8F, Carney Place Kyoto Karasumaru 280, Makieya-machi, Nijo Noboru, Karasuma-dori, Nakagyo-ku Kyoto-shi, Kyoto Prefecture 604-0857, Japan TEL: +81-75-213-7075, FAX: +81-75-213-7076 Website: http://www.axe-inc.co.jp/

FR-V Family Support Tools

Emulator


- Full-speed emulation using the Debug Support Unit (DSU)
- Capable of downloading via the DSU
- Capable of ROM debugging with hardware breakpoints



Emulator unit: MB2199-01 DSU cable: MB2199-10

Evaluation Board (FR-V Design Kit - VDK)

- System evaluation/development environment provided as a kit
- Easy setup
- Performance/function evaluation to application development platform
- Support for dedicated ICE/OS/integrated development environment



VDK Products

Product name	On-board CPU	Product model No.		
CPU board	FR400 series	MB93091-CB30		
	FR550 series	Under development		
Main board		MB93090-MB00		
Digital AV board	FR400 series Companion	MB93092-EX00		

The CPU board and the main board are used in pairs.

The Digital AV board is required for system evaluation which uses FR400 series CPU and Companion.

PDK (FR-V Portable Demonstration Kit)

- PDK is a digital AV reference kit and consists of the hardware and software based on FR400 series CPU.
- PDK is an evaluation/development kit quipped with external input/output interfaces for video/audio besides a LCD and a touch panel.
- Use of the middleware (MPEG-4 Visual Codec and MPEG-4/2 AAC Audio Codec, etc.) optimized for FR-V enables efficient evaluation and development of applications.
- Installing axLinux on PDK makes file systems and network functions available.



Middleware Products

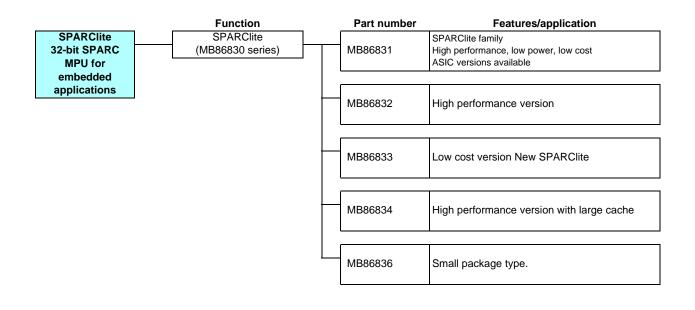
Category	Name	Description	Target CPU	OS	Product model No.	Applicable fields
Graphics	2D Graphics Library for FR400 (axLinux) V01	These libraries are used to draw two-dimensional graph- ics and process and display images on the FR400-based system. These can be used for equip- ment which has a GUI such as operation menus or which displays color and mono- chrome images.	FR400 series	axLinux	Evaluation SP406245018EVC Base SP406245018QAC	 Display devices F/A equipment Amusement equipment Printer/fax
Still image	JPEG Baseline Process Encoder/Decoder Library for FR400 V03	This library is used to encode/decode JPEG images on the FR400-based system. Using this library allows your system to easily input/output JPEG images.	FR400 series	REALOS	Evaluation SP366241118EVJ Base SP366241118QAJ	- Digital still camera - Amusement equip- ment - Printer/fax - Still image device
	MPEG-1 Decoder Library for FR400 V01	Il leina thie library allows your		REALOS	Evaluation SP366241618EVJ Base SP366241618QAJ	
	MPEG-4 Visual Simple Profile Decoder Library for FR400 V01	This library is used to decode the stream compliant with MPEG-4 Visual Simple Pro- file.	FR400 series	REALOS	Evaluation SP366241918EVJ Base SP366241918QAJ	
Video	MPEG-4 Visual Simple Profile Decoder Library for FR400 (axLinux) V01	Using this library allows your system to easily decode MPEG-4 visual simple pro- files.		axLinux	Evaluation SP366242718EVJ Base SP366242718QAJ	 Digital AV equipment (Home/portable) Imaging device In-vehicle equipment
	MPEG-4 Visual Simple Profile Encoder Library for FR400 V01	This library is used in order to generate the stream compli- ant with MPEG-4 Visual Sim- ple Profile.	FR400 series	REALOS	Evaluation SP366242818EVJ Base SP366242818QAJ	
	MPEG-4 Visual Simple Profile Encoder Library for FR400 (axLinux) V01	Using this library allows your system to easily encod MPEG-4 Visual Simple Pro- file from original picture image.		axLinux	Evaluation SP366242918EVJ Base SP366242918QAJ	
	MPEG-2 AAC LC Decoder Library for FR400 V01			REALOS	Evaluation SP366243518EVJ Base SP366243518QAJ	
Audia	MPEG-2 AAC LC Decoder Library for FR400 (axLinux) V01	This library is used to decode of the stream compliant with MPEG-2/4 AAC LC.	FR400	axLinux	Evaluation SP366244218EVJ Base SP366244218QAJ	- Digital AV equipment (Home/portable)
Audio	MPEG-4 AAC LC Decoder Library for FR400 V01		series	REALOS	Evaluation SP366243318EVJ Base SP366243318QAJ	-Audio equipment - In-vehicle equipment
	MPEG-4 AAC LC Decoder Library for FR400 (axLinux) V01			axLinux	Evaluation SP366244018EVJ Base SP366244018QAJ	

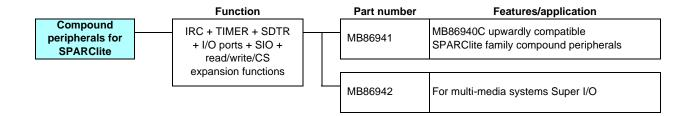
FR-V Family Middleware

(Continued)

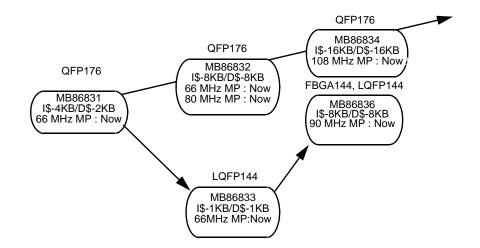
Category	Name	Description	Target CPU	OS	Product model No.	Applicable fields
	Media Play Master library for FR400 V01	This library can realize real- time decoding processing and a trick play, etc.	FR400	REALOS	Evaluation SP366244618EVJ Base SP366244618QAJ	
	Media Play Master library for FR400 (axLinux) V01	required as a digital A/V sys- tem.	series	axLinux	Evaluation SP406244718EVJ Base SP406244718QAJ	
Player / recorder	Media Record Master for FR400 V01	This library can realize real- time encoding processing	FR400	REALOS	Evaluation SP366244818EVJ Base SP366244818QAJ	- Digital AV equipment (Home/portable)
	Media Record Master for FR400 (axLinux) V01	required as a digital A/V sys- tem.		axLinux	Evaluation SP406244918EVJ Base SP406244918QAJ	 Imaging device In-vehicle-mounted equipment
	MP4 File Format Library for FR400 (REALOS) V01	This library is used when multiplexing each encoded AV stream to MP4 file for- mat or demultiplexing MP4	FR400	REALOS	Evaluation SP366245118EVJ Base SP366245118QAJ	
	MP4 File Format Library	file format to each AV stream, and it can realize AV synchronous function.	series	axLinux	Evaluation SP406245218EVJ Base SP406245218QAJ	
Media soft-	Multimedia Library Eval- uation Pack for FR400 V01	This library is used for eval- uation of the MPEG-4 visual	FR400	REALOS	SP366243018EVJ	- Digital AV equipment (Home/portable)
ware evalua- tion set	Multimedia Library Eval- uation Pack for FR400 (axLinux) V01	simple profile decoder and JPEG codec.	series	axLinux	SP366243218EVJ	- Imaging device - In-vehicle equipment

32-bit SPARC Family SPARClite





SPARClite 32-bit MPU for Embedded Applications



	Operating		P	ackage	e				I	Function	S				
Part number	nower	Maximum Operating Frequency	QFP	LQFP	BGA	Internal FPU	Clock doubler	Internal cache (instructi on/data)	DMAC	DRAM controller	SDRAM controller	Interrupt controller	Timer	JTAG	
MB86831		66MHz (33MHz external)	176P*1	_	_	_		4K/2K							
MB86832	+5±0.25/ +3.3±0.15 * ³ +3.3±0.15 +2.5±0.1 * ⁴		80MHz (40MHz external)	176P*1	_	_	_		8K/8K		0				
MB86833			66MHz (33MHz external)	_	144P*2	_	_	0	1K/1K	_	0	_	8 ch	_	_
MB86834		108MHz (36MHz external)	176P*1	_	_	_		16K/16K							
MB86836	+3.3±0.15 *4	90MHz (40MHz external)	_	144P*2	144P	_		8K/8K		_			0		

*1: 0.5mm pitch QFP

*2: 0.5mm pitch LQFP

*3: When an external 3.3V interface used = 3.3V single power supply is required.

When an external 5V interface used = 3.3V/5V dual power supplys are required.

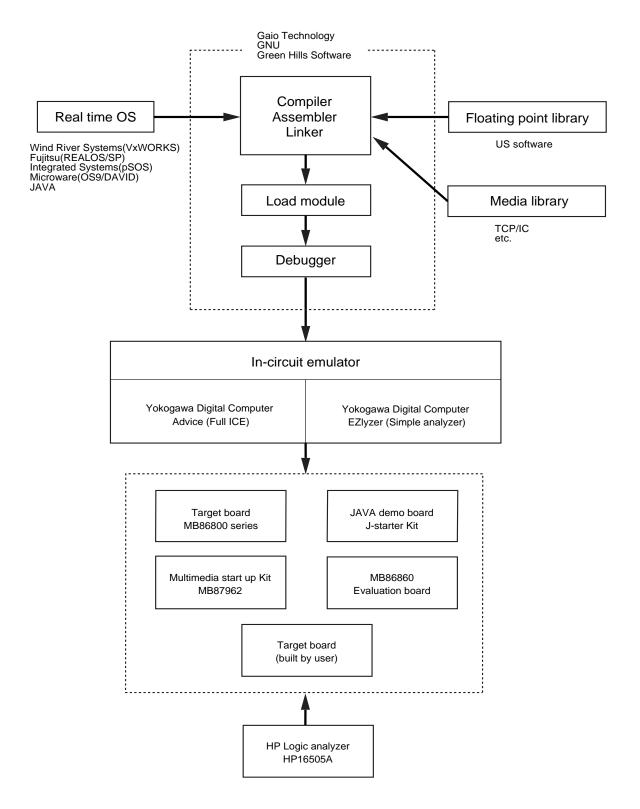
*4: $2.5(\pm 0.1)$ V/3.3V dual power supplys are required.

Package: P - Plastic, C - Ceramic

Compound Peripherals for SPARClite

Ρ	art number	Operating power supply voltage (V)	Maximum Operating Frequency	Package	Functions
	MB86941	+5 ± 5%	40 MHz	QFP-144P (0.5 mm pitch)	IRC + TIMER + SDTR + I/O ports + SIO + read/write/CS expansion functions
	MB86942	+3.3 ± 0.15%	50 MHz	QFP-144P (0.5 mm pitch)	RC + TIMER + SDTR + I/O ports + SIO + read/write/CS expansion functions

SPARClite Development Procedure



32-bit SPARC Family SPARClite Support Tools

Global Contact

The contacts only in North America and Japan are listed here. See "CONTACT" website for the contacts in other countries.

Green Hills Software Inc. Microware Systems Corporation WEBSITE: http://www.ghs.com/ WEBSITE: http://www.microware.com/index.html CONTACT: http://www.ghs.com/html/sales.html CONTACT: http://www.microware.com/html/contact.html North America North America Ada Sales TEL: +1-515-223-8000 800-475-9000(toll free in USA) TEL: +1-813-781-4909 FAX: +1-813-781-3915 FAX: +1-515-224-1352 EMAIL: adasales@ghs.com E-mail: info@microware.com Japan Japan TEL: +81-3-3257-9000 FAX: +81-3-3257-9200 Advanced Data Controls WEBSITE: http://www.adac.co.jp/ E-mail:info@microware.co.jp TEL: +81-3-3576-5351 FAX: +81-3-3576-1772 Accelerated Technology Incorporated Cygnus Solutions WEBSITE: http://www.nucleus.com/ WEBSITE: http://www.cygnus.com/ CONTACT: http://www.atinucleus.com/intro.htm CONTACT: http://www.cygnus.com/contact/ North America North America Toll Free in USA: 1-800-468-6853 Corporate Headquarters TEL: +1-334-661-5770 FAX: +1-334-661-5788 TEL: +1-408-542-9600 800-cygnus-1(toll free in USA) EMAIL: info@atinucleus.com FAX: +1-408-542-9699 Japan EMAIL: info@cygnus.com Grape Systems, Inc. TEL: +81-45-323-6541 FAX: +81-45-323-6545 Japan Nihon Cygnus Solutions EMAIL: nakajo@yokahama.grape.co.jp WEBSITE: http://www.cygnus.co.jp/ TEL: +81-3-3234-3896 FAX: +81-3-3239-3300 Synopsys EMAIL: info@cygnus.co.jp WEBSITE: http://www.synopsys.com/home.html CONTACT: http://www.synopsys.com/company/locations/ US Software japan.html WEBSITE: http://www.ussoftware.com/ North America CONTACT: http://www.ussoftware.com/ TEL: +1-602-468-6900 FAX: +1-602-468-9055 http://www.synopsys.com/company/locations/us.html North America TEL: +1-503-844-6614 800-356-7097(toll free in USA) Japan FAX: +1-503-844-6480 Nihon Synopsys Co., Ltd EMAIL: info@ussw.com TEL: +81-3-3346-7030 FAX: +81-3-3346-7050 Japan A.I.Corporation Yokogawa Digital Computer Corporation WEBSITE: www.aicp.co.jp North America TEL: +81-3-3493-7981 FAX: +81-3-3493-7993 Orion Instruments Inc. EMAIL: sales@aicp.co.jp WEBSITE: http://www.oritools.com TEL: +1-408-747-0440 FAX: +1-408-747-0688 Wind River systems Europe WEBSITE: http://www.wrs.com/ Ashling Microsystems Limited CONTACT: http://www.wrs.com/corporate/html/wrint-WEBSITE: http://www.ashling.com off.html TEL: +44-1256-811998 FAX: +44-1256-811761 North America Japan and other area TEL: +1-510-748-4100 800-545-WIND(toll free in USA) Yokogawa Digital Computer Corporation FAX: +1-510-749-2010 WEBSITE:http://www.ydc.co.jp EMAIL: inquiries@wrs.com TEL: +81-42-333-6222 FAX: +81-42-352-6107 Japan TEL: +81-03-5467-5900 FAX: +81-03-5467-5877 Yokogawa Electric Corporation WEBSITE: http://www.yokogawa.co.jp/ Integrated Systems Inc. CONTACT: http://www.yokogawa.co.jp/Eda/ceeds/ WEBSITE: http://www.isi.com/ contact_e/contact_e.htm CONTACT: http://www.isi.com/AboutISI/Contacts/ North America North America Kanematsu USA Inc. Semiconductor Dept. TEL: +1-408-542-1500 800-543-pSOS(toll free in USA) TEL: +1-408-522-9753 FAX: +1-408-773-1126 FAX: +1-408-542-1950 EMAIL:sam.yoshikawa@webjapan.com EMAIL: info@isi.com Japan Japan EDA Cente, Yokogawa Electric Corporation Tachibana (pSOSystem) TEL: +81-422-52-5589 FAX: +81-422-52-4892 TEL: +81-3-3791-1511 FAX: +81-3-3791-1516 EMAIL: edainfo@mls.yokogawa.co.jp EMAIL: tactomo@magical.egg.or.jp

µITRON Specification Real Time OS for SPARClite (REALOS/SP)

(1) Product Overview

REALOS/SP is a real time OS for the SPARClite (MB86930) series. The SPARClite series is a 32-bit RISC chip from Fujitsu that uses the SPARC architecture and is aimed at embedded applications. REALOS/SP complies with the µITRON 3.0 specifications.

Features

Complies with the µITRON 3.0 specifications System design suitable for use with 32-bit MCUs in control applications High speed dispatch and interrupt processing Configurator support uses a multi-window system Supports modular loading Sample I/O drivers are provided

- REALOS/SP Specifications
- Item Description Target CPU SPARClite series (MB86930 series) Maximum number of tasks 65 or 535 Maximum number of priorities 32 Scheduling method Priority-based, event-driven Number of system calls 50 Standards compliance Complies with µITRON 3.0 specifications Assembly language Kernel programming language C, assembly languages Application programming languages Kernel size Approximately 5.0KB (resident) to approximately 10.0KB (maximum configuration)

(2) Product Structure

Kernel

Provides the basic functions of the real time OS. This is an event-driven, multi-tasking, real time OS. You can selectively incorporate only those system calls that are used by the application.

• System Calls

Function	Instruction	DescriptionDescription
Task management	sta_tsk ext_tsk ter_tsk dis_dsp ena_dsp chg_pri rot_rdq rel_wai get_tid ref_tsk	Start task Terminate own task Forcibly terminate other task Disable dispatching Enable dispatching Change task priority Rotate task ready queue Release other task from wait Get own task ID Get task state
Task synchronization	sus_tsk rsm_tsk frsm_tsk slp_tsk tslp_tsk wup_tsk can_wup	Forcibly set other task to wait state (suspend) Restart suspended task Forcibly restart suspended task Set own task to wait for wakeup Set own task to wait for wakeup (with timeout) Wakeup other task Cancel task wakeup request
	sig_sem wai_sem preq_sem ref_sem	Signal a semaphore Wait on a semaphore Wait on a semaphore (polling) Get semaphore state
Synchronization and communications	set_flg clr_flg wai_flg pol_flg ref_flg	Set event flag Clear event flag Wait on an event flag Wait on an event flag (polling) Get event flag state
	snd_msg rcv_msg prcv_msg ref_mbx	Send to mailbox Receive from mailbox Receive from mailbox (polling) Get mailbox state
Interrupt management	ret_int loc_cpu uni_cpu chg_ipl ref_ipl	Return from interrupt handler Disable interrupts and dispatching Enable interrupts and dispatching Change interrupt level Get interrupt level
Memory pool management	get_blk pget_blk rel_blk ref_mpl	Get memory block Get memory block (polling) Release memory block Get memory pool state
Time management	set_tim get_tim dly_tsk def_cyc act_cyc ref_cyc def_alm ref_alm ref_alm ret_tmr	Set system clock Read system clock Delay task Define cyclic handler Control/activate cyclic handler Get state of cyclic handler Define alarm handler Get state of alarm handler Return from timer handler
System management	get_ver ref_sys	Get version number Get system state

Configurator

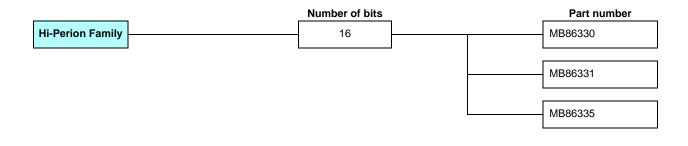
A configurator program with a multi-window user interface is provided to generate executable programs with an optimized execution environment for the kernel and application.

• Sample I/O drivers

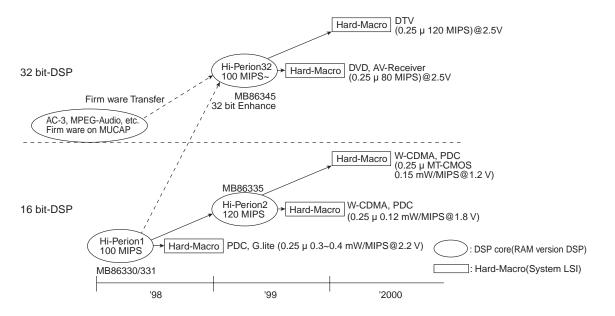
Source code is provided for sample I/O drivers.

• Sample programs These provide practical programming examples for user training.

Digital Signal Processor Hi-Perion Family



Hi-Perion Family



Part	Operating	Pac	kage	
Number	Power Supply Voltage(V)	QFP	PGA	Features
MB86330	3.3 single		256C	Fixed point operations: Multiplication 16bit × 16bit → 31bit Addition 40bit + 40bit → 40bit Sum of products 40bit ± 16bit × 16 bit → 40bit Processing performance 100MIPS max. Data RAM: dual-port simultaneous access structure Supports external RAM (ERAM) Uses memory-mapped I/O (I/O is assigned to addresses in the memory space.) Instruction RAM ← 48KW x 16-bit Table RAM ← 16KW x 16-bit Addressing: Two independent addressing units Eight general-purpose registers Register-update addressing Circular addressing Two address update registers
MB86331	3.3 single	208P		Fixed point operations: Multiplication 16bit \times 16bit \rightarrow 31bit Addition 40bit + 40bit \rightarrow 40bit Sum of products 40bit \pm 16bit \rightarrow 40bit Processing performance 80MIPS max.@2.5 V Data RAM: dual-port simultaneous access structure Supports external RAM (ERAM) Uses memory-mapped I/O (I/O is assigned to addresses in the memory space.) Instruction RAM \leftarrow 62KW x 16-bit Table RAM \leftarrow 20KW x 16-bit Addressing: Two independent addressing units Eight general-purpose registers Register-update addressing Circular addressing Two address update registers
MB86335	3.3 single	208P		$\begin{array}{cccc} \mbox{Fixed point operations: Multiplication} & 16bit \times 16bit \rightarrow 31bit \\ & Addition & 40bit + 40bit \rightarrow 40bit \\ & Sum of products \ 40bit \pm 16bit \times 16bit \rightarrow 40bit \\ & Processing performance \ 120MIPS max.@2.5 V \\ \mbox{Data RAM: dual-port simultaneous access structure} \\ \mbox{Supports external RAM (ERAM)} \\ \mbox{Uses memory-mapped I/O (I/O is assigned to addresses in the memory space.)} \\ \mbox{Instruction RAM} \leftarrow 62KW \ x \ 16-bit \\ \mbox{Table RAM} \leftarrow 32KW \ x \ 16-bit \\ \mbox{Addressing: Two independent addressing units} \\ \mbox{Eight general-purpose registers} \\ \mbox{Register-update addressing} \\ \mbox{Circular addressing} \\ \mbox{Two address update registers} \\ \end{array}$

Packages: P - plastic, C - ceramic

Hi-Perion Family Development Tools

(1) C compiler

ANSI C compliant XCC-V C compiler from GAIO. Runs on Windows and UNIX operating systems.

(2) Analyzer

XASS-V series from GAIO. Full support for Hi-Perion assembly mnemonics. Supports user-defined structure macros using XMAC-V. Link using XLNK-V. User libraries can be created using the XLIB-V librarian.

Runs on Windows and UNIX operating systems.

(3) Simulator

XDBX-V simulator debugger from GAIO. Full support for Hi-Perion assembly code.

Supports source level debugging. Runs on Windows and UNIX operating systems.

(4) Emulator 1

XDDI-V ICE debugger from GAIO Supports source level debugging. Runs on Windows and UNIX operating systems.

(5) Emulator 2

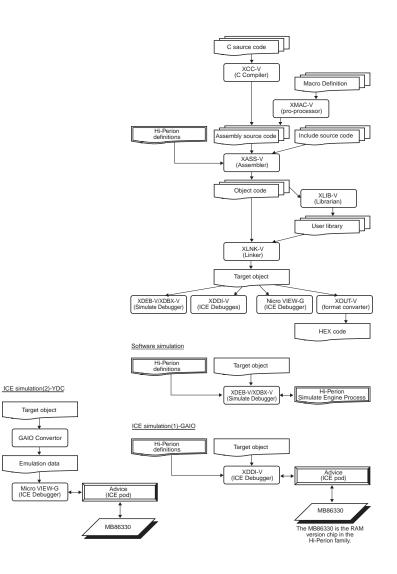
MicroVIEW-G ICE debugger from Yokogawa Digital Computer. Supports source level debugging. Runs on Windows operating system.

(6) ICE

Full emulation using ADVICE (ICE pod) from Yokogawa Digital Computer. Supports 10Base-T interface Max. 100MHz operation

(7) System Simulator

DSP model (Cadence SPW™) I.S.S. (Instruction set Simulator) model



<Contact for development environment>

Gaio Technology Co. Ltd. TEL: 03-3662-3041 Yokogawa Digital Computer Corporarion North America Orion Instruments Inc. 1376 Borregas Avenue Sunnyvale, California 94089-1004 U.S.A Dennis 0' Donnel (Shotaro Saito) Tel. 408-747-0440 Fax. 408-747-0688 http://www.oritools.com Europe Ashling Microsystems Limited Intec 2, Wade Road, Basingstoke, Hants. RG24 8NE U.K Keith Potter Tel. 01256-811998 Fax. 01256-811761 Email: sales@ash-uk. demon. co. uk http://www.ashling.com

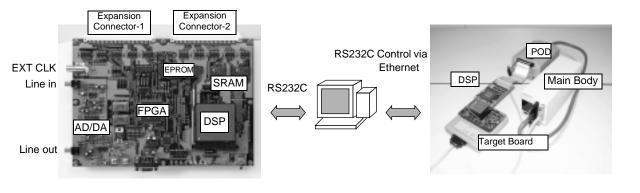
YD Systems Co. Ltd.

• Gaio Technology Co. Ltd. XASS-V series Assembler/XDBX-V Sofrware Simulator

Command Window	Command Button Panel
Bit BOSW CODOW - Decodor Wind Houseware we Image: Second and Second a	Description Res Res <thres< th=""> Res <thres< th=""> <thre< td=""></thre<></thres<></thres<>
	McDuburt2 Name Defaultant C App F Summark P Defaultant Industratit Name App App F Summark P Summark Summark P Summark P Summark P Summark Summark Summark Summark P Summark P Summark Summark Summark Summark P Summark P Summark P Summark Summark Summark Summark Summark P Summark Summark Summark
Output Window	Source Window
Operation Description Description <thdescription< th=""> <thdescription< th=""> <</thdescription<></thdescription<>	Bit of General Control Science & Control Image: Control Science & Control Image: Control Control Science & Control Disc Data Science & Control Control Control Control Image: Control Control Control Control Image: Control Control Control Control Image: Control Contr

Evaluation Board

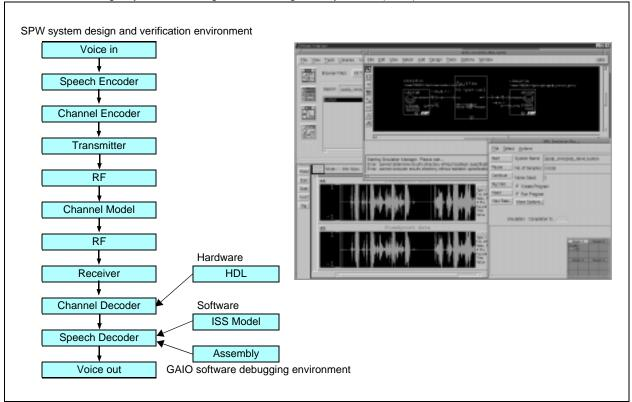
Advice





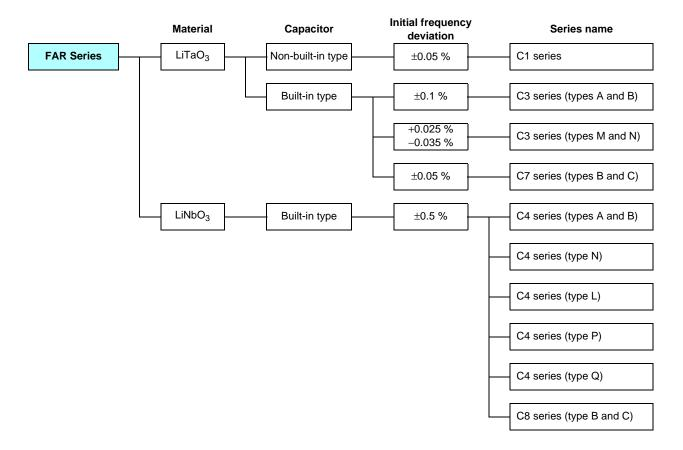
MB86331 Adaptor boad • Yokogawa Digital Computer Corporation advice/micro VIEW-G

File Edit O	y + 122ndn 16817	Mienory Duna Crudung 3 + 52216156817
Break Line 4.40		Coldard HWD HWD HWD Gold Cold Cold Cold Cold
Re.	640 6448	Contact Origo Origo Origo Origo Origo FIEL FIEL FIEL ORIGO FIEL Contact Origo FIED FIEL FIEL FIEL ORIGO FIEL Contact Origo FIEL FIEL FIEL FIEL FIEL ORIGO FIEL Contact Origo FIEL FIEL FIEL FIEL FIEL FIEL ORIGO FIEL Contact Origo Field Field FIEL FIEL FIELD FIELD FIELD Contact Origo Field Field FIEL FIELD FIELD FIELD FIELD Contact Origo Field Field FIELD FIELD FIELD FIELD FIELD Contact Origo Field Fi
0000480 0000481 0000481 0000481 0000481 0000480 0000480 0000480 0000480 0000480 0000480 0000480 0000480 0000480 0000480	### Ch 21 #11: ************************************	W0:1440 OHT ONE, DFG, DFG, DFG, DFG, DFG, DFG, DFG, DFG
	Main Window	Register Window
File En De	Main + 1221551 16217 Na Eres Braak Measure Report System	Paghatar C ang 5 + 123 Mil 168 17
File Eve De RFADO RFOS Processor Ter Revolto Forstelle step	na Eren Brank Manura Regert Soutan Nelp notine Time 20 Role Trace Researce Sec 27 Lap Day Role not (G112/201] norm Attempted prof prof of a distance sout	Residence (see a set statistical statistical set
File two by RFALC RTOB Processor for Robotics Products Products Strengtheory Strengtheory Products Strengtheory Strengt	na Eren Brank Manura Regert Soutan Nelp notine Time 20 Role Trace Researce Sec 27 Lap Day Role not (G112/201] norm Attempted prof prof of a distance sout	Elevente de la composición de



• Cadence Design Systems, Inc. Signal Processing Worksystem [™] (SPW)

Piezoelectric Resonator for FAR Series



Product of FUJITSU MEDIA DEVICE LIMITED.

Piezoelectric Resonator for FAR Series

FAR Series

			Initial	Temperature	Capacity	Operating	Aging	Package	
Series Name	Features	Frequency (MHz)	Frequency tolerance (%)	Characteristics (%)	of built-in capacitor (pF)	Temperature (°C)	stability (%)	CHIP	
C1 series	High precision Available in tape packaging		±0.05	±0.02 *1				0	
C3 series (types A and B)	Specifically for microcon- troller clocks Reduce internal capacitor Available in tape packaging	3.58 to 16	±0.1	±0.05 *1	_		Within ±0.1	0	
C3 series (types M and N)	Internal capacitor High precision	4 to 20	+0.025 -0.035	+0.035 -0.025		-30 to +85	Within ±0.04	0	
C4 series (types A and B)	Specifically for microcon-	3 to 23.9		±0.5 *1				0	
C4 series (type N)	troller clocks	troller clocks Internal capacitor	4 to 23.9		±0.5 ·				0
C4 series (type L)	Available in tape packaging	24 to 60		±0.5 *2	20±8			0	
C4 series (type P)	PCT guaranteed for auto- mobile use Specifically for microcon- troller clocks	4 to 5.9	±0.5 *3	+0.9 *4	(typ.)	-40 to	Within ±0.1	0	
C4 series (type Q)	Using of an internal capaci- tor reduces the number of components, Available in tape packaging	6 to 20		-1.0		+105		0	

*1 : For a temperature characteristics of -20° C to $+60^{\circ}$ C. *2 : For a temperature characteristics of -30° C to $+85^{\circ}$ C. *3 : $\pm 1.0\%$ for frequency ranges of 17 MHz or above and below 24 MHz. *4 : For a temperature characteristics of -40° C to $+105^{\circ}$ C

Types Lead-Free solder

		Frequency	Initial Frequency	Temperature	Capacity of built-in	Operating	Aging	Package
Series Name	Features	(MHz)	tolerance (%)	Characteristics (%)	capacitor (pF)	Temperature (°C)	stability (%)	CHIP
C7 series (types B and	C) Lead-Free solder Specifically for microcon- troller clocks Internal capacitor High precision	4 to 16	±0.05	+0.1 -0.05	10 ± 4 (Type B) 5 ± 2	-30 to +85	Within	0
C8 series (type B and (Lead-Free solder Specifically for microcon- troller clocks Internal capacitor	4 to 16	±0.5	±0.75	(Type C)		±0.1	0

8-bit Proprietary F²MC-8L Family

F ² MC	-8L	ROM (KB)	RAM (B)	Instruction Cycle (µs)	I/O Port	Package	Operating Voltage	Operating temperature range	Ext. Interrupts	Clock	βC	UART	8-bit serial	LCD controller / driver
051	MB89051 *	32	2К	0.33	41	LQFP-64P	+3.0 to +5.5	-40 to +85 (USB operation : 0 to +70)	7	1	Yes	1 ch.	-	-
series	MB89F051	32	2K	0.33	41	LQFP-64P	+3.0 to +5.5	-40 to +85 (USB operation : 0 to +70)	7	1	Yes	1 ch.	-	-
	MB89121	4	128	0.95	36	QFP-48P *1	+2.2 to +6.0	-40 to +85	3	2	-	-	1 ch.	-
120 series	MB89123A	8	256	0.95	36	QFP-48P *1	+2.2 to +6.0	-40 to +85	11	2	-	-	1 ch.	-
	MB89125A	16	256	0.95	36	QFP-48P *1	+2.2 to +6.0	-40 to +85	11	2	-	-	1 ch.	-
	MB89131	4	128	0.95	36	QFP-48P *1	+2.2 to +6.0	-40 to +85	3	2	-	-	1 ch.	-
	MB89P131	4	128	0.95	36	QFP-48P *1	+2.7 to +6.0	-40 to +85	3	2	-	-	1 ch.	-
130	MB89133A	8	256	0.95	36	QFP-48P *1 SDIP-48P	+2.2 to +6.0	-40 to +85	11	2	-	-	1 ch.	-
series	MB89P133A	8	256	0.95	36	QFP-48P *1 SDIP-48P	+2.7 to +6.0	-40 to +85	11	2	-	-	1 ch.	-
	MB89135A	16	256	0.95	36	QFP-48P *1	+2.2 to +6.0	-40 to +85	11	2	-	-	1 ch.	-
	MB89P135A	16	512	0.95	36	QFP-48P *1	+2.7 to +6.0	-40 to +85	11	2	-	-	1 ch.	-
	MB89143A	8	256	0.5	55	SDIP-64P	+4.0 to +6.0	-40 to +85	2	2	-	-	1 ch.	-
	MB89144A	12	256	0.5	55	SDIP-64P	+4.0 to +6.0	-40 to +85	2	2	-	-	1 ch.	-
140 series	MB89145	16	512	0.5	55	SDIP-64P, QFP-64P *2	+2.7 to +6.0	-40 to +85	2	2	-	-	1 ch.	-
	MB89146	24	768	0.5	55	SDIP-64P, QFP-64P *2	+2.7 to +6.0	-40 to +85	2	2	-	-	1 ch.	-
	MB89P147	32	1024	0.5	55	SDIP-64P, QFP-64P *2	+2.7 to +6.0	-40 to +85	2	2	-	-	1 ch.	-
	MB89151/A	4	128	0.95	43	QFP-80P, LQFP-80P	+2.2 to +6.0	-40 to +85	12	2	-	-	1 ch.	36seg x 4com
	MB89152/A	6	256	0.95	43	QFP-80P, LQFP-80P	+2.2 to +6.0	-40 to +85	12	2	-	-	1 ch.	36seg x 4com
150	MB89153/A	8	256	0.95	43	QFP-80P, LQFP-80P	+2.2 to +6.0	-40 to +85	12	2	-	-	1 ch.	36seg x 4com
series	MB89154/A	12	256	0.95	43	QFP-80P, LQFP-80P	+2.2 to +6.0	-40 to +85	12	2	-	-	1 ch.	36seg x 4com
	MB89155/A	16	256	0.95	43	QFP-80P, LQFP-80P	+2.2 to +6.0	-40 to +85	12	2	-	-	1 ch.	36seg x 4com
	MB89P155	16	256	0.95	43	QFP-80P, LQFP-80P	+2.7 to +6.0	-40 to +85	12	2	-	-	1 ch.	36seg x 4com
	MB89161/A	4	128	0.95	54	QFP-80P, LQFP-80P	+2.2 to +6.0	-40 to +85	12	2	-	-	1 ch.	24seg x 4com
160	MB89163/A	8	256	0.95	54	QFP-80P, LQFP-80P	+2.2 to +6.0	-40 to +85	12	2	-	-	1 ch.	24seg x 4com
series	MB89165/A	16	512	0.95	54	QFP-80P, LQFP-80P	+2.2 to +6.0	-40 to +85	12	2	-	-	1 ch.	24seg x 4com
	MB89P165	16	512	0.95	54	QFP-80P LQFP-80P	+2.7 to +6.0	-40 to +85	12	2	-	-	1 ch.	24seg x 4com

*: Under development *1: QFP-48P(Leadpitch 0.8 mm, body size \Box 10 × 10 mm) *2: QFP-64P(Leadpitch 1.00 mm, body size \Box 14 × 20 mm)

Buzzer output	Output Compare	Input Capture	MPG / PPG	PWM timer	PWC Timer	ADC	8-bit Timer	16-bit Timer	Watch Prescaler	Special Features	F²MC-8L	Page
-	-	-	-	2 ch.	-	-	-	-	-	USB Function	MB89051 *	58
-	-	-	-	2 ch.	-	-	-	-	-	USB Function	MB89F051	
Yes	-	-	-	-	-	-	(2)	1	Yes		MB89121	
Yes	-	-	-	-	-	-	(2)	1	Yes	Remote control carrier generator	MB89123A	10
Yes	-	-	-	-	-	-	(2)	1	Yes	Remote control carrier generator	MB89125A	
Yes	-	-	-	-	-	8 bit x 4ch.	(2)	1	Yes		MB89131	
Yes	-	-	-	-	-	8 bit x 4ch.	(2)	1	Yes		MB89P131	
Yes	-	-	-	-	-	8 bit x 4ch.	(2)	1	Yes	Remote control carrier generator	MB89133A	10
Yes	-	-	-	-	-	8 bit x 4ch.	(2)	1	Yes	Remote control carrier generator	MB89P133A	10
Yes	-	-	-	-	-	8 bit x 4ch.	(2)	1	Yes	Remote control carrier generator	MB89135A	ĺ
Yes	-	-	-	-	-	8 bit x 4ch.	(2)	1	Yes	Remote control carrier generator	MB89P135A	
Yes	-	-	-	-	-	8 bit x 8ch.	(2)	1	Yes	VFD Driver, Clock Timer	MB89143A	
Yes	-	-	-	-	-	8 bit x 8ch.	(2)	1	Yes	VFD Driver, Clock Timer	MB89144A	
Yes	-	-	Yes	Yes	-	10 bit 12ch.	(2)	1	Yes	VFD Driver, Clock Timer	MB89145	52
Yes	-	-	Yes	Yes	-	10 bit 12ch.	(2)	1	Yes	VFD Driver, Clock Timer	MB89146	
Yes	-	-	Yes	Yes	-	10 bit 12ch.	(2)	1	Yes	VFD Driver, Clock Timer	MB89P147	
Yes	-	-	-	-	-	-	(2)	1	Yes	Remote control carrier generator	MB89151/A	
Yes	-	-	-	-	-	-	(2)	1	Yes	Remote control carrier generator	MB89152/A	ļ
Yes	-	-	-	-	-	-	(2)	1	Yes	Remote control carrier generator	MB89153/A	40
Yes	-	-	-	-	-	-	(2)	1	Yes	Remote control carrier generator	MB89154/A	40
Yes	-	-	-	-	-	-	(2)	1	Yes	Remote control carrier generator	MB89155/A	
Yes	-	-	-	-	-	-	(2)	1	Yes	Remote control carrier generator	MB89P155	
Yes	-	-	-	Yes	-	8 bit x 8ch.	(2)	1	Yes	Remote control carrier generator	MB89161/A	
Yes	-	-	-	Yes	-	8 bit x 8ch.	(2)	1	Yes	Remote control carrier generator	MB89163/A	42
Yes	-	-	-	Yes	-	8 bit x 8ch.	(2)	1	Yes	Remote control carrier generator	MB89165/A	
Yes	-	-	-	Yes	-	8 bit x 8ch.	(2)	1	Yes	Remote control carrier generator	MB89P165	

Standard Features : Power-on Reset, Standby Mode, Watchdog Timer Reset, Clock Gear The meaning of (x): It serve as both UART and 8-bit serial, or 8-bit Timer and 16-bit Timer.

(Continued)

F ² MC·	8L	ROM (KB)	RAM (B)	Instruction Cycle (μs)	I/O Port	Package	Operating Voltage	Operating temperature range	Ext. Interrupts	Clock	I ² C	UART	8-bit serial	LCD controller / driver
	MB89173	8	384	1.1	37	QFP-48P	+2.2 to +6.0	-40 to +85	11	2	-	-	1 ch.	-
170	MB89174A	12	512	0.6	37	QFP-48P	+2.2 to +6.0	-40 to +85	11	2	-	-	1 ch.	-
series	MB89P173	8	384	1.1	37	QFP-48P	+2.7 to +6.0	-40 to +85	11	2	-	-	1 ch.	-
	MB89P175A	16	512	0.6	37	QFP-48P	+2.7 to +6.0	-40 to +85	11	2	-	-	1 ch.	-
170L	MB89173L	8	384	0.6	37	QFP-48P	+2.2 to +6.0	-40 to +85	11	1	-	-	1 ch.	-
series	MB89174L	12	512	0.6	37	QFP-48P	+2.2 to +6.0	-40 to +85	11	1	-	-	1 ch.	-
	MB89181	4	128	0.95	43	QFP-64P LQFP-64P	+2.2 to +6.0	-40 to +85	12	2	-	-	1 ch.	32seg x 4com
	MB89182	6	256	0.95	43	QFP-64P LQFP-64P	+2.2 to +6.0	-40 to +85	12	2	-	-	1 ch.	32seg x 4com
180	MB89183	8	256	0.95	43	QFP-64P LQFP-64P	+2.2 to +6.0	-40 to +85	12	2	-	-	1 ch.	32seg x 4com
series	MB89184	12	256	0.95	43	QFP-64P LQFP-64P	+2.2 to +6.0	-40 to +85	12	2	-	-	1 ch.	32seg x 4com
	MB89185	16	256	0.95	43	QFP-64P LQFP-64P	+2.2 to +6.0	-40 to +85	12	2	-	-	1 ch.	32seg x 4com
	MB89P185	16	256	0.95	43	QFP-64P LQFP-64P	+2.7 to +6.0	-40 to +85	12	2	-	-	1 ch.	32seg x 4com
	MB89191	4	128	0.95	22	SOP-28P SDIP-28P	+2.2 to +6.0	-40 to +85	11	1	-	-	1 ch.	-
190	MB89193	8	256	0.95	22	SOP-28P SDIP-28P	+2.2 to +6.0	-40 to +85	11	1	-	-	1 ch.	-
series	MB89195	16	256	0.95	22	SOP-28P SDIP-28P	+2.2 to +6.0	-40 to +85	11	1	-	-	1 ch.	-
	MB89P195	16	256	0.95	22	SOP-28P DIP-28P	+2.7 to +6.0	-40 to +85	11	1	-	-	1 ch.	-
	MB89191A	4	128	0.95	20	SOP-28P SDIP-28P	+2.2 to +6.0	-40 to +85	11	1	-	-	1 ch.	-
	MB89191AH	4	128	0.95	20	SOP-28P SDIP-28P	+2.2 to +6.0	-40 to +85	11	1	-	-	1 ch.	-
190A	MB89193A	8	256	0.95	20	SOP-28P SDIP-28P	+2.2 to +6.0	-40 to +85	11	1	-	-	1 ch.	-
series	MB89193AH	8	256	0.95	20	SOP-28P SDIP-28P	+2.2 to +6.0	-40 to +85	11	1	-	-	1 ch.	-
	MB89195A	16	256	0.95	20	SOP-28P SDIP-28P	+2.2 to +6.0	-40 to +85	11	1	-	-	1 ch.	-
	MB89P195A	16	256	0.95	20	SOP-28P SDIP-28P	+2.7 to +6.0	-40 to +85	11	1	-	-	1 ch.	-
210 series	MB89215 * MB89P215 *	16 16	512 512	0.32	21 21	SSOP-30P SSOP-30P	+3.5 to +5.5 +3.5 to +5.5	-40 to +85 -40 to +85	3	1	-	1 ch. 1 ch.	1 ch. 1 ch.	-
475	MB89475	16	512	0.32	39	LQFP-48P	+3.3 to +3.5	-40 to +85	9	2	-	2 ch.	-	-
series	MB89P475	16	512	0.32	39	LQFP-48P	+3.5 to +5.5	-40 to +85	9	2	-	2 ch.	-	-
	MB89485L	16	512	0.32	42	LQFP-64P SDIP-64P	+2.2 to +3.6	-40 to +85	12	2	-	2 ch	-	31seg x 4com
485	MB89485	16	512	0.32	42	LQFP-64P SDIP-64P	+3.5 to +5.5	-40 to +85	12	2	-	1 ch	-	31seg x 4com
series	MB89P485L	16	512	0.32	42	LQFP-64P SDIP-64P	+2.7 to +3.6	-40 to +85	12	2	-	1 ch	-	31seg x 4com
	MB89P485	16	512	0.32	42	LQFP-64P SDIP-64P	+3.5 to +5.5	-40 to +85	12	2	-	1 ch	-	31seg x 4com

* : Under development

Buzzer output	Output Compare	Input Capture	949 / PPG	PWM timer	PWC Timer	ADC	8-bit Timer	16-bit Timer	Watch Prescaler	Special Features	F ² MC-8L	Page
Yes	-	-	-	-	-	-	(2)	1	Yes	DTMF Generator	MB89173	
Yes	-	-	-	-	-	-	(2)	1	Yes	DTMF Generator	MB89174A	54
Yes	-	-	-	-	-	-	(2)	1	Yes	DTMF Generator	MB89P173	
Yes	-	-	-	-	-	-	(2)	1	Yes	DTMF Generator	MB89P175A	
Yes	-	-	-	-	-	-	(2)	1	Yes		MB89173L	8
Yes	-	-	-	-	-	-	(2)	1	Yes		MB89174L	Ū
Yes	-	-	-	-	-	-	(2)	1	Yes	Remote control carrier generator	MB89181	
Yes	-	-	-	-	-	-	(2)	1	Yes	Remote control carrier generator	MB89182	
Yes	-	-	-	-	-	-	(2)	1	Yes	Remote control carrier generator	MB89183	34
Yes	-	-	-	-	-	-	(2)	1	Yes	Remote control carrier generator	MB89184	54
Yes	-	-	-	-	-	-	(2)	1	Yes	Remote control carrier generator	MB89185	
Yes	-	-	-	-	-	-	(2)	1	Yes	Remote control carrier generator	MB89P185	
Yes	-	-	-	-	-	-	(2)	1	-	Remote control carrier generator	MB89191	
Yes	-	-	-	-	-	-	(2)	1	-	Remote control carrier generator	MB89193	6
Yes	-	-	-	-	-	-	(2)	1	-	Remote control carrier generator	MB89195	
Yes	-	-	-	-	-	-	(2)	1	-	Remote control carrier generator	MB89P195	
Yes	-	-	-	-	-	8 bit x 8ch.	(2)	1	-	Remote control carrier generator	MB89191A	
Yes	-	-	-	-	-	8 bit x 8ch.	(2)	1	-	Remote control carrier generator	MB89191AH	ļ
Yes	-	-	-	-	-	8 bit x 8ch.	(2)	1	-	Remote control carrier generator	MB89193A	6
Yes	-	-	-	-	-	8 bit x 8ch.	(2)	1	-	Remote control carrier generator	MB89193AH	
Yes	-	-	-	-	-	8 bit x 8ch.	(2)	1	-	Remote control carrier generator	MB89195A	
Yes	-	-	-	-	-	8 bit x 8ch.	(2)	1	-	Remote control carrier generator	MB89P195A	
-	-	-	1 ch.	1 ch. 1 ch.	-	-	-	1	-	UART for LIN UART for LIN	MB89215 * MB89P215 *	22
- Yes	-	-	1 ch. -	1 ch.	- 1 ch.	- 10 bit x 8ch.	- (4)	1	- Yes		MB89475	
Yes	-	-	-	1 ch.	1 ch.	10 bit x 8ch.	(4)	2	Yes		MB89P475	22
Yes	-	-	1 ch.	1 ch.	1 ch.	10 bit x 4ch.	(4)	2	Yes		MB89485L	
Yes	-	-	1 ch.	1 ch.	1 ch.	10 bit x 4ch.	(4)	2	Yes		MB89485	38
Yes	-	-	1 ch.	1 ch.	1 ch.	10 bit x 4ch.	(4)	2	Yes		MB89P485L	00
Yes	-	-	1 ch.	1 ch.	1 ch.	10 bit x 4ch.	(4)	2	Yes		MB89P485	

Standard Features : Power-on Reset, Standby Mode, Watchdog Timer Reset, Clock Gear The meaning of (x): It serve as both UART and 8-bit serial,or 8-bit Timer and 16-bit Timer.

F²MC-8LFamily product list

F ² MC	-8L	ROM (KB)	RAM (B)	Instruction Cycle (µs)	I/O Port	Package	Operating Voltage	Operating temperature range	Ext. Interrupts	Clock	I ² C	UART	8-bit serial	LCD controller / driver
	MB89537	32	1024	0.32	53	QFP-64P, LQFP-64P, SDIP-64P	+2.2 to +3.6	-40 to +85	12	2	-	2 ch.	1 ch.	-
	MB89537C	32	1024	0.32	53	QFP-64P, LQFP-64P, SDIP-64P	+2.2 to +3.6	-40 to +85	12	2	Yes	2 ch.	1 ch.	-
530	MB89537H	//B89537H 32 1024 0.3		0.32	53	QFP-64P, LQFP-64P, SDIP-64P	+3.5 to +5.5	-40 to +85	12	2	-	2 ch.	1 ch.	-
series	MB89537HC	32	1024	0.32	53	QFP-64P, LQFP-64P, SDIP-64P	+3.5 to +5.5	-40 to +85	12	2	Yes	2 ch.	1 ch.	-
	MB89538	48	2048	0.32	53	QFP-64P, LQFP-64P, SDIP-64P	+2.2 to +3.6	-40 to +85	12	2	-	2 ch.	1 ch.	-
	MB89538C	48	2048	0.32	53	QFP-64P, LQFP-64P, SDIP-64P	+2.2 to +3.6	-40 to +85	12	2	Yes	2 ch.	1 ch.	-
	MB89538H	48	2048	0.32	53	QFP-64P, LQFP-64P, SDIP-64P	+3.5 to +5.5	-40 to +85	12	2	-	2 ch.	1 ch.	-
530 series	MB89538HC	48	2048	0.32	53	QFP-64P, LQFP-64P, SDIP-64P	+3.5 to +5.5	-40 to +85	12	2	Yes	2 ch.	1 ch.	-
	MB89P538	48	2048	0.32	53	QFP-64P, LQFP-64P, SDIP-64P	+2.7 to +5.5	-40 to +85	12	2	Yes	2 ch.	1 ch.	-
	MB89535A	16	512	0.32	53	QFP-64P, LQFP-64P, SDIP-64P, BCC-64P	+2.2 to +5.5	-40 to +85	12	2	-	2 ch.	1 ch.	-
	MB89537A	32	1024	0.32	53	QFP-64P, LQFP-64P, SDIP-64P	+2.2 to +5.5	-40 to +85	12	2	-	2 ch.	1 ch.	-
	MB89537AC	32	1024	0.32	53	QFP-64P, LQFP-64P, SDIP-64P	+2.2 to +5.5	-40 to +85	12	2	Yes	2 ch.	1 ch.	-
530A series	MB89538A	48	2048	0.32	53	QFP-64P, LQFP-64P, SDIP-64P	+2.2 to +5.5	-40 to +85	12	2	-	2 ch.	1 ch.	-
	MB89538AC	48	2048	0.32	53	QFP-64P, LQFP-64P, SDIP-64P	+2.2 to +5.5	-40 to +85	12	2	Yes	2 ch.	1 ch.	-
	MB89F538L *	MB89F538L * 48 2048 0.32 52 QFP-64P, LQFP-64P, SDIP-64P, BCC-64P +2.4 to +		+2.4 to +3.6	-40 to +85	12	2	Yes	2 ch.	1 ch.	-			
	MB89F538	48	2048	0.32	52	QFP-64P, LQFP-64P, SDIP-64P	+3.5 to +5.5	-40 to +85	12	2	Yes	2 ch.	1 ch.	-
	MB89557A	32	1024	0.32	66	TQFP-100P, LQFP-100P	Vcc1=+2.2 to +3.6 Vcc2=+2.7 to +5.5	-40 to +85	16	2	-	2 ch.	(1 ch.)	32seg x 4com
550 series	MB89558A	48	2048	0.32	66	TQFP-100P, LQFP-100P	Vcc1=+2.2 to +3.6 Vcc2=+2.7 to +5.5	-40 to +85	16	2	-	2 ch.	(1 ch.)	32seg x 4com
	MB89P558A	48	2048	0.32	66	TQFP-100P, LQFP-100P	+2.7 to +5.5	-40 to +85	16	2	-	2 ch.	(1 ch.)	32seg x 4com

Buzzer output	Output Compare	Input Capture	MPG / PPG	PWM timer	PWC Timer	ADC	8-bit Timer	16-bit Timer	Watch Prescaler	Special Features	F ² MC-8L	Page
-	-	-	3 ch.	2 ch.	1 ch.	10 bit x 8ch.	-	Yes	Yes		MB89537	
-	-	-	3 ch.	2 ch.	1 ch.	10 bit x 8ch.	-	Yes	Yes		MB89537C	
-	-	-	3 ch.	2 ch.	1 ch.	10 bit x 8ch.	-	Yes	Yes		MB89537H	
-	-	-	3 ch.	2 ch.	1 ch.	10 bit x 8ch.	-	Yes	Yes		MB89537HC	30
-	-	-	3 ch.	2 ch.	1 ch.	10 bit x 8ch.	-	Yes	Yes		MB89538	
-	-	-	3 ch.	2 ch.	1 ch.	10 bit x 8ch.	-	Yes	Yes		MB89538C	
-	-	-	3 ch.	2 ch.	1 ch.	10 bit x 8ch.	-	Yes	Yes		MB89538H	
-	-	-	3 ch.	2 ch.	1 ch.	10 bit x 8ch.	-	Yes	Yes		MB89538HC	30
-	-	-	3 ch.	2 ch.	1 ch.	10 bit x 8ch.	-	Yes	Yes		MB89P538	
-	-	-	3 ch.	2 ch.	1 ch.	10 bit x 8ch.	-	Yes	Yes		MB89535A	
-	-	-	3 ch.	2 ch.	1 ch.	10 bit x 8ch.	-	Yes	Yes		MB89537A	
-	-	-	3 ch.	2 ch.	1 ch.	10 bit x 8ch.	-	Yes	Yes		MB89537AC	
-	-	-	3 ch.	2 ch.	1 ch.	10 bit x 8ch.	-	Yes	Yes		MB89538A	28
-	-	-	3 ch.	2 ch.	1 ch.	10 bit x 8ch.	-	Yes	Yes		MB89538AC	
-	-	-	3 ch.	2 ch.	1 ch.	10 bit x 8ch.	-	Yes	Yes		MB89F538L *	
-	-	-	3 ch.	2 ch.	1 ch.	10 bit x 8ch.	-	Yes	Yes		MB89F538	
-	-	-	1 ch.	2 ch.	1 ch.	10 bit x 8ch.	(4)	3	Yes	DAC: 8bit x 2ch	MB89557A	
-	-	-	1 ch.	2 ch.	1 ch.	10 bit x 8ch.	(4)	3	Yes	DAC: 8bit x 2ch	MB89558A	50
-	-	-	1 ch.	2 ch.	1 ch.	10 bit x 8ch.	(4)	3	Yes	DAC: 8bit x 2ch	MB89P558A	

Standard Features : Power-on Reset, Standby Mode, Watchdog Timer Reset, Clock Gear The meaning of (x): It serve as both UART and 8-bit serial, or 8-bit Timer and 16-bit Timer.

(Continued)

F ² MC·	-8L	ROM (KB)	RAM (B)	Instruction Cycle (µs)	I/O Port	Package	Operating Voltage	Operating temperature range	Ext. Interrupts	Clock	I ² C	UART	8-bit serial	LCD controller / driver
	MB89567	32	1024	0.32	50	QFP-80P, LQFP-80P	+2.2 to +3.6	-40 to +85	12	2	-	2 ch.	1 ch.	24seg x 4com
	MB89567A	32	1024	0.32	50	QFP-80P, LQFP-80P	+2.2 to +5.5	-40 to +85	12	2	-	2 ch.	1 ch.	24seg x 4com
	MB89567AC	32	1024	0.32	50	QFP-80P, LQFP-80P	+2.2 to +5.5	-40 to +85	12	2	Yes	2 ch.	1 ch.	24seg x 4com
560 series	MB89567C	32	1024	0.32	50	QFP-80P, LQFP-80P	+2.2 to +3.6	-40 to +85	12	2	Yes	2 ch.	1 ch.	24seg x 4com
	MB89567H	32	1024	0.32	50	QFP-80P, LQFP-80P	+3.5 to +5.5	-40 to +85	12	2	-	2 ch.	1 ch.	24seg x 4com
	MB89567HC	32	1024	0.32	50	QFP-80P, LQFP-80P	+3.5 to +5.5	-40 to +85	12	2	Yes	2 ch.	1 ch.	24seg x 4com 24seg x 4com 24seg x 4com 24seg x 4com
	MB89P568	48	1024	0.32	50	QFP-80P, LQFP-80P	+2.7 to +5.5	-40 to +85	12	2	Yes	2 ch.	1 ch.	24seg x 4com
570	MB89577	32	3072	0.4	82	LQFP-100P, TQFP-100P	+2.2 to +3.7	-40 to +85	4	2	1 ch.	1 ch.	-	14seg x 4com
series	MB89P579A	60	3072	0.4	82	LQFP-100P, TQFP-100P	+2.2 to +3.7	-40 to +85	4	2	1 ch.	1 ch.	-	
	MB89583B	8	512	0.33	53	LQFP-64P	+3.0 to +5.5	-40 to +85	8	1	-	1 ch.	-	-
	MB89583BW	8	512	0.33	53	LQFP-64P	+3.0 to +5.5	-40 to +85	8	1	-	1 ch.	-	-
	MB89585B	16	1024	0.33	53	LQFP-64P	+3.0 to +5.5	-40 to +85	8	1	-	1 ch.	-	-
580B/ BW	MB89585BW	16	1024	0.33	53	LQFP-64P	+3.0 to +5.5	-40 to +85	8	1	-	1 ch.	-	-
series	MB89P585B	16	1024	0.33	53	LQFP-64P	+3.0 to +5.5	-40 to +85	8	1	-	1 ch.	-	-
	MB89P585BW	16	1024	0.33	53	LQFP-64P	+3.0 to +5.5	-40 to +85	8	1	-	1 ch.	-	-
	MB89589B	16	18K	0.33	53	LQFP-64P	+3.0 to +5.5	-40 to +85	8	1	-	1 ch.	-	-
	MB89P589B	16	18K	0.33	53	LQFP-64P	+3.0 to +5.5	-40 to +85	8	1	-	1 ch.	-	-
	MB89601R	4	80	0.5	33	LQFP-48P	+2.2 to +6.0	-40 to +85	1	1	-	-	1 ch.	-
600 series	MB89P601	89P601 4 80 0.5 33 LQFP-		LQFP-48P	+2.7 to +6.0	-40 to +85	1	1	-	-	1 ch.	-		
	MB89603	8	80	0.5	33	LQFP-48P	+2.7 to +6.0	-40 to +85	1	1	-	-	1 ch.	-
610	MB89613R	8	256	0.4	53	SH-DIP-64P, QFP-64P, LQFP-64P	+2.2 to +6.0	-40 to +85	4	1	-	-	2 ch.	-
series	MB89615R	16	512	0.4	53	SH-DIP-64P, QFP-64P, LQFP-64P	+2.2 to +6.0	-40 to +85	4	1	-	-	2 ch.	-

Buzzer output	Output Compare	Input Capture	944 / 94W	PWM timer	PWC Timer	ADC	8-bit Timer	16-bit Timer	Watch Prescaler	Special Features	F2MC-8L	Page	
-	-	-	2 ch.	2 ch.	1 ch.	10 bit x 8ch.	(2)	1	Yes	16bit timer=2 x 8 bit timer	MB89567		
-	-	-	2 ch.	2 ch.	1 ch.	10 bit x 8ch.	(2)	1	Yes	16bit timer=2 x 8 bit timer	MB89567A		
-	-	-	-	2 ch.	1 ch.	10 bit x 8ch.	(2)	1	Yes	16bit timer=2 x 8 bit timer	MB89567AC		
-	-	-	2 ch.	2 ch.	1 ch.	10 bit x 8ch.	(2)	1	Yes	16bit timer=2 x 8 bit timer	MB89567C	44	
-	-	-	2 ch.	2 ch.	1 ch.	10 bit x 8ch.	(2)	1	Yes	16bit timer=2 x 8 bit timer	MB89567H		
-	-	-	2 ch.	2 ch.	1 ch.	10 bit x 8ch.	(2)	1	Yes	16bit timer=2 x 8 bit timer	MB89567HC		
-	-	-	2 ch.	2 ch.	1 ch.	10 bit x 8ch.	(2)	1	Yes	16bit timer=2 x 8 bit timer	MB89P568		
-	-	-	-	-	-	10 bit x 12ch.	(2)	1	Yes	DAC: 8bit x 2ch.	MB89577	20	
-	-	-	-	-	-	10 bit x 12ch.	(2)	1	Yes	DAC: 8bit x 2ch.	MB89P579A	20	
-	-	-	-	2 ch.	-	-	-	-	-	USB Function	MB89583B		
-	-	-	-	2 ch.	-	-	-	-	-	USB Function	MB89583BW		
-	-	-	-	2 ch.	-	-	-	-	-	USB Function	MB89585B		
-	-	-	-	2 ch.	-	-	-	-	-	USB Function	MB89585BW	50	
-	-	-	-	2 ch.	-	-	-	-	-	USB Function	MB89P585B	58	
-	-	-	-	2 ch.	-	-	-	-	-	USB Function	MB89P585BW	ĺ	
-	-	-	-	2 ch.	-	-	-	-	-	USB Function	MB89589B		
-	-	-	-	2 ch.	-	-	-	-	-	USB Function	MB89P589B		
-	-	-	-	1 ch.	-	-	-	-	-		MB89601R		
-	-	-	-	1 ch.	-	-	-	-	-		MB89P601	12	
-	-	-	-	1 ch.	-	-	-	-	-		MB89603		
Yes	-	-	-	1 ch.	1 ch.	-	-	Yes	-	External bus	MB89613R	14	
Yes	-	-	-	1 ch.	1 ch.	-	-	Yes	-	External bus	MB89615R	14	

Standard Features : Power-on Reset, Standby Mode, Watchdog Timer Reset, Clock Gear

(Continued)

F ² MC	-8L	ROM (KB)	RAM (B)	Instruction Cycle (μs)	I/O Port	Package	Operating Voltage	Operating temperature range	Ext. Interrupts	Clock	1²C	UART	8-bit serial	LCD controller / driver
	MB89T623	Ext.	256	0.4	53	SH-DIP-64P, QFP-64P, LQFP-64P	+2.7 to +6.0	-40 to +85	4	1	-	-	2 ch.	-
	MB89623R	8	256	0.4	53	SH-DIP-64P, QFP-64P, LQFP-64P	+2.2 to +6.0	-40 to +85	4	1	-	-	2 ch.	-
	MB89T625	Ext.	512	0.4	53	SH-DIP-64P, QFP-64P, LQFP-64P	+2.7 to +6.0	-40 to +85	4	1	-	-	2 ch.	-
	MB89625R	16	512	0.4	53	SH-DIP-64P, QFP-64P, LQFP-64P	+2.2 to +6.0	-40 to +85	4	1	-	-	2 ch.	-
	MB89P625	16	512	0.4	53	SH-DIP-64P, QFP-64P, LQFP-64P	+2.7 to +6.0	-40 to +85	4	1	-	-	2 ch.	-
620	MB89626R	24	768	0.4	53	SH-DIP-64P, QFP-64P, LQFP-64P	+2.2 to +6.0	-40 to +85	4	1	-	-	2 ch.	-
series	MB89P627	32	1024	0.4	53	SH-DIP-64P, QFP-64P, LQFP-64P	+2.7 to +6.0	-40 to +85	4	1	-	-	2 ch.	-
	MB89T627R	Ext.	1024	0.4	53	SH-DIP-64P, QFP-64P, LQFP-64P	+2.7 to +6.0	-40 to +85	4	1	-	-	2 ch.	-
	MB89627R	32	1024	0.4	53	SH-DIP-64P, QFP-64P, LQFP-64P	+2.2 to +6.0	-40 to +85	4	1	-	-	2 ch.	-
	MB89628R	24	3072	0.4	53	SH-DIP-64P, QFP-64P	+2.2 to +6.0	-40 to +85	4	1	-	-	2 ch.	-
	MB89629R	32	3072	0.4	53	SH-DIP-64P, QFP-64P	+2.2 to +6.0	-40 to +85	4	1	-	-	2 ch.	-
	MB89P629	32	4096	0.4	53	SH-DIP-64P, QFP-64P	+2.7 to +6.0	-40 to +85	4	1	-	-	2 ch.	-
	MB89635	16	512	0.4	53	SH-DIP-64P, QFP-64P, LQFP-64P	+2.2 to +6.0	-40 to +85	4	2	-	1 ch.	1 ch.	-
	MB89635R	16	512	0.4	53	SH-DIP-64P, QFP-64P, LQFP-64P	+2.2 to +6.0	-40 to +85	4	2	-	1 ch.	1 ch.	-
	MB89T635	Ext.	512	0.4	53	SH-DIP-64P, QFP-64P, LQFP-64P	+2.7 to +6.0	-40 to +85	4	2	-	1 ch.	1 ch.	-
	MB89T635R	Ext.	512	0.4	53	SH-DIP-64P, QFP-64P, LQFP-64P	+2.7 to +6.0	-40 to +85	4	2	-	1 ch.	1 ch.	-
630	MB89636R	24	768	0.4	53	SH-DIP-64P, QFP-64P, LQFP-64P	+2.2 to +6.0	-40 to +85	4	2	-	1 ch.	1 ch.	-
series	MB89637	32	1024	0.4	53	SH-DIP-64P, QFP-64P, LQFP-64P	+2.2 to +6.0	-40 to +85	4	2	-	1 ch.	1 ch.	-
	MB89637R	32	1024	0.4	53	SH-DIP-64P, QFP-64P, LQFP-64P	+2.2 to +6.0	-40 to +85	4	2	-	1 ch.	1 ch.	-
	MB89T637	Ext.	1024	0.4	53	SH-DIP-64P, QFP-64P, LQFP-64P	+2.7 to +6.0	-40 to +85	4	2	-	1 ch.	1 ch.	-
		Ext.	1024	0.4	34	SH-DIP-64P, QFP-64P, LQFP-64P	+2.7 to +6.0	-40 to +85	4	2	-	1 ch.	1 ch.	-
	MB89P637	32	1024	0.4	53	SH-DIP-64P, QFP-64P	+2.7 to +6.0	-40 to +85	4	2	-	1 ch.	1 ch.	-

Buzzer output	Output Compare	Input Capture	MPG / PPG	PWM timer	PWC Timer	ADC	8-bit Timer	16-bit Timer	Watch Prescaler	Special Features	F²MC-8L	Page
Yes	-	-	-	1 ch.	1 ch.	8 bit x 8ch.	-	Yes	-	External bus	MB89T623	
Yes	-	-	-	1 ch.	1 ch.	8 bit x 8ch.	-	Yes	-	External bus	MB89623R	
Yes	-	-	-	1 ch.	1 ch.	8 bit x 8ch.	-	Yes	-	External bus	MB89T625	
Yes	-	-	-	1 ch.	1 ch.	8 bit x 8ch.	-	Yes	-	External bus	MB89625R	
Yes	-	-	-	1 ch.	1 ch.	8 bit x 8ch.	-	Yes	-	External bus	MB89P625	
Yes	-	-	-	1 ch.	1 ch.	8 bit x 8ch.	-	Yes	-	External bus	MB89626R	16
Yes	-	-	-	1 ch.	1 ch.	8 bit x 8ch.	-	Yes	-	External bus	MB89P627	10
Yes	-	-	-	1 ch.	1 ch.	8 bit x 8ch.	-	Yes	-	External bus	MB89T627R	
Yes	-	-	-	1 ch.	1 ch.	8 bit x 8ch.	-	Yes	-	External bus	MB89627R	
Yes	-	-	-	1 ch.	1 ch.	8 bit x 8ch.	-	Yes	-		MB89628R	
Yes	-	-	-	1 ch.	1 ch.	8 bit x 8ch.	-	Yes	-		MB89629R	
Yes	-	-	-	1 ch.	1 ch.	8 bit x 8ch.	-	Yes	-		MB89P629	
Yes	-	-	-	2 ch.	1 ch.	10 bit x 8ch.	-	Yes	Yes	Clock Timer, External bus	MB89635	
Yes	-	-	-	2 ch.	1 ch.	10 bit x 8ch.	-	Yes	Yes	Clock Timer, External bus	MB89635R	
Yes	-	-	-	2 ch.	1 ch.	10 bit x 8ch.	-	Yes	Yes	Clock Timer, External bus	MB89T635	
Yes	-	-	-	2 ch.	1 ch.	10 bit x 8ch.	-	Yes	Yes	Clock Timer, External bus	MB89T635R	
Yes	-	-	-	2 ch.	1 ch.	10 bit x 8ch.	-	Yes	Yes	Clock Timer, External bus	MB89636R	26
Yes	-	-	-	2 ch.	1 ch.	10 bit x 8ch.	-	Yes	Yes	Clock Timer, External bus	MB89637	20
Yes	-	-	-	2 ch.	1 ch.	10 bit x 8ch.	-	Yes	Yes	Clock Timer, External bus	MB89637R	
Yes	-	-	-	2 ch.	1 ch.	10 bit x 8ch.	-	Yes	Yes	Clock Timer, External bus	MB89T637	
Yes	-	-	-	2 ch.	1 ch.	10 bit x 8ch.	-	Yes	Yes	Clock Timer, External bus	MB89T637R	
Yes	-	-	-	2 ch.	1 ch.	10 bit x 8ch.	-	Yes	Yes	Clock Timer, External bus	MB89P637	

Standard Features : Power-on Reset, Standby Mode, Watchdog Timer Reset, Clock Gear The meaning of (x): It serve as both UART and 8-bit serial,or 8-bit Timer and 16-bit Timer.

(Continued)

F ² MC	-8L	ROM (KB)	RAM (B)	Instruction Cycle (µs)	I/O Port	Package	Operating Voltage	Operating temperature range	Ext. Interrupts	Clock	I ² C	UART	8-bit serial	LCD controller / driver
	MB89643	8	256	0.4	65	QFP-80P LQFP-80P	+2.2 to +6.0	-40 to +85	9	2	-	-	2 ch.	-
	MB89645	16	512	0.4	65	QFP-80P LQFP-80P	+2.2 to +6.0	-40 to +85	9	2	-	-	2 ch.	-
640 series	MB89646	24	768	0.4	65	QFP-80P LQFP-80P	+2.2 to +6.0	-40 to +85	9	2	-	-	2 ch.	-
	MB89647	32	1024	0.4	65	QFP-80P LQFP-80P	+2.2 to +6.0	-40 to +85	9	2	-	-	2 ch.	-
	MB89P647	32	1024	0.4	65	QFP-80P LQFP-80P	+2.7 to +6.0	-40 to +85	9	2	-	-	2 ch.	-
	MB89653AR	8	256	0.4	64	QFP-100P, LQFP-100P	+2.2 to +6.0	-40 to +85	16	2	-	-	1 ch.	32seg x 4com
	MB89655AR	16	512	0.4	64	QFP-100P, LQFP-100P	+2.2 to +6.0	-40 to +85	16	2	-	-	1 ch.	32seg x 4com
650 series	MB89656AR	24	768	0.4	64	QFP-100P, LQFP-100P	+2.2 to +6.0	-40 to +85	16	2	-	-	1 ch.	32seg x 4com
	MB89657AR	32	1024	0.4	64	QFP-100P, LQFP-100P	+2.2 to +6.0	-40 to +85	16	2	-	-	1 ch.	32seg x 4com
	MB89P657A	32	1024	0.4	64	QFP-100P, LQFP-100P	+2.7 to +6.0	-40 to +85	16	2	-	-	1 ch.	32seg x 4com
	MB89663	8	256	0.4	52	SH-DIP-64P, QFP-64P	+2.2 to +6.0	-40 to +85	4	1	-	1 ch.	1 ch.	-
	MB89663R	8	256	0.4	52	SH-DIP-64P, QFP-64P	+2.2 to +6.0	-40 to +85	4	1	-	1 ch.	1 ch.	-
660 series	MB89665	16	512	0.4	52	SH-DIP-64P, QFP-64P	+2.2 to +6.0	-40 to +85	4	1	-	1 ch.	1 ch.	-
	MB89665R	16	512	0.4	52	SH-DIP-64P, QFP-64P	+2.2 to +6.0	-40 to +85	4	1	-	1 ch.	1 ch.	-
	MB89P665	16	512	0.4	52	SH-DIP-64P, QFP-64P	+2.7 to +6.0	-40 to +85	4	1	-	1 ch.	1 ch.	-
	MB89673	8	384	0.4	69	QFP-80P LQFP-80P	+2.2 to +6.0	-40 to +85	8	1	-	1 ch.	1 ch.	-
	MB89673R	8	384	0.4	69	QFP-80P LQFP-80P	+2.2 to +6.0	-40 to +85	8	1	-	1 ch.	1 ch.	-
	MB89673AR	8	384	0.4	69	QFP-80P LQFP-80P	+2.2 to +6.0	-40 to +85	8	1	-	1 ch.	1 ch.	-
670	MB89675R	16	512	0.4	69	QFP-80P LQFP-80P	+2.2 to +6.0	-40 to +85	8	1	-	1 ch.	1 ch.	-
series	MB89675AR	16	512	0.4	69	QFP-80P LQFP-80P	+2.2 to +6.0	-40 to +85	8	1	-	1 ch.	1 ch.	-
	MB89677A	32	1024	0.4	69	QFP-80P LQFP-80P	+2.2 to +6.0	-40 to +85	8	1	-	1 ch.	1 ch.	-
	MB89677AR	32	1024	0.4	69	QFP-80P LQFP-80P	+2.2 to +6.0	-40 to +85	8	1	-	1 ch.	1 ch.	-
	MB89P677A	32	1024	0.4	69	QFP-80P LQFP-80P	+2.7 to +6.0	-40 to +85	8	1	-	1 ch.	1 ch.	-
680	MB89689	60	2048	0.5	85	QFP-100P	+2.2 to +6.0	-40 to +85	16	2	-	1 ch.	1 ch.	-
series	MB89P689	60	2048	0.5	85	QFP-100P	+2.7 to +6.0	-40 to +85	16	2	-	1 ch.	1 ch.	-
	MB89803	8	256	0.4	32	QFP-100P, LQFP-100P	+2.2 to +6.0	-40 to +85	5	1	-	1 ch.	-	70seg x 4com
800 series	MB89805	16	512	0.4	32	QFP-100P, LQFP-100P	+2.2 to +6.0	-40 to +85	5	1	-	1 ch.	-	70seg x 4com
	MB89P808	48	2048	0.4	32	QFP-100P, LQFP-100P	+2.7 to +6.0	-40 to +85	5	1	-	1 ch.	-	70seg x 4com

Buzzer output	Output Compare	Input Capture	949 / PPG	PWM timer	PWC Timer	ADC	8-bit Timer	16-bit Timer	Watch Prescaler	Special Features	F ² MC-8L	Page
Yes	-	-	-	2 ch.	1 ch.	8 bit x 8ch.	-	Yes	Yes	DAC: 8bit x 2ch, Clock Timer, External bus	MB89643	
Yes	-	-	-	2 ch.	1 ch.	8 bit x 8ch.	-	Yes	Yes	DAC: 8bit x 2ch, Clock Timer, External bus	MB89645	
Yes	-	-	-	2 ch.	1 ch.	8 bit x 8ch.	-	Yes	Yes	DAC: 8bit x 2ch, Clock Timer, External bus	MB89646	18
Yes	-	-	-	2 ch.	1 ch.	8 bit x 8ch.	-	Yes	Yes	DAC: 8bit x 2ch, Clock Timer, External bus	MB89647	
Yes	-	-	-	2 ch.	1 ch.	8 bit x 8ch.	-	Yes	Yes	DAC: 8bit x 2ch, Clock Timer, External bus	MB89P647	
Yes	-	-	-	2 ch.	-	8 bit x 8ch.	(4)	2	Yes		MB89653AR	
Yes	-	-	-	2 ch.	-	8 bit x 8ch.	(4)	2	Yes		MB89655AR	
Yes	-	-	-	2 ch.	-	8 bit x 8ch.	(4)	2	Yes		MB89656AR	48
Yes	-	-	-	2 ch.	-	8 bit x 8ch.	(4)	2	Yes		MB89657AR	
Yes	-	-	-	2 ch.	-	8 bit x 8ch.	(4)	2	Yes		MB89P657A	
-	2ch	2ch	-	1 ch.	-	8 bit x 8ch.	(2)	1	-		MB89663	
-	2ch	2ch	-	1 ch.	-	8 bit x 8ch.	(2)	1	-		MB89663R	
-	2ch	2ch	-	1 ch.	-	8 bit x 8ch.	(2)	1	-		MB89665	28
-	2ch	2ch	-	1 ch.	-	8 bit x 8ch.	(2)	1	-		MB89665R	
-	2ch	2ch	-	1 ch.	-	8 bit x 8ch.	(2)	1	-		MB89P665	
Yes	-	-	-	3 ch.	-	10 bit x 8ch.	(2)	1	-	Up/Down counter, External bus	MB89673	
Yes	-	-	-	3 ch.	-	10 bit x 8ch.	(2)	1	-	Up/Down counter, External bus	MB89673R	
Yes	-	-	-	6 ch.	-	10 bit x 8ch.	(2)	1	-	Up/Down counter, External bus	MB89673AR	
Yes	-	-	-	3 ch.	-	10 bit x 8ch.	(2)	1	-	Up/Down counter, External bus	MB89675R	30
Yes	-	-	-	6 ch.	-	10 bit x 8ch.	(2)	1	-	Up/Down counter, External bus	MB89675AR	30
Yes	-	-	-	6 ch.	-	10 bit x 8ch.	(2)	1	-	Up/Down counter, External bus	MB89677A	
Yes	-	-	-	6 ch.	-	10 bit x 8ch.	(2)	1	-	Up/Down counter, External bus	MB89677AR	
Yes	-	-	-	6 ch.	-	10 bit x 8ch.	(2)	1	-	Up/Down counter, External bus	MB89P677A	
Yes	-	-	-	1 ch.	-	8 bit x 8ch.	(2)	1	Yes	MSK Software Modem Output	MB89689	20
Yes	-	-	-	1 ch.	-	8 bit x 8ch.	(2)	1	Yes	MSK Software Modem Output	MB89P689	20
-	-	-	-	1 ch.	1 ch.	-	-	-	-		MB89803	
-	-	-	-	1 ch.	1 ch.	-	-	-	-		MB89805	48
-	-	-	-	1 ch.	1 ch.	-	-	-	-		MB89P808	
Ctord	·	1	1							1		ntinued)

Standard Features : Power-on Reset, Standby Mode, Watchdog Timer Reset, Clock Gear The meaning of (x): It serve as both UART and 8-bit serial,or 8-bit Timer and 16-bit Timer. * : Timer / counter with 8-bit capture + 8-bit timer. (Continued)

F²MC-8LFamily product list

291

F ² MC	-8L	ROM (KB)	RAM (B)	Instruction Cycle (µs)	I/O Port	Package	Operating Voltage	Operating temperature range	Ext. Interrupts	Clock	I ² C	UART	8-bit serial	LCD controller / driver
810	MB89816A	24	2048	0.8	53	QFP-64P	+2.2 to +6.0	-40 to +85	8	2	-	1 ch.	1 ch.	-
series	MB89P817A	32	2048	0.8	53	QFP-64P	+2.7 to +6.0	-40 to +85	8	2	-	1 ch.	1 ch.	-
	MB89821	4	128	0.8	32	LQFP-80P	+2.2 to +6.0	-40 to +85	2	1	-	1 ch.	1 ch.	50seg x 4com
820 series	MB89823	8	256	0.8	32	LQFP-80P	+2.2 to +6.0	-40 to +85	2	1	-	1 ch.	1 ch.	50seg x 4com
	MB89P825	16	256	0.8	32	LQFP-80P	+2.7 to +6.0	-40 to +85	2	1	-	1 ch.	1 ch.	50seg x 4com
	MB89855	16	512	0.4	53	SH-DIP-64P	+2.7 to +6.0	-40 to +85	4	1	-	1 ch.	1 ch.	-
	MB89855A	16	512	0.4	53	QFP-64P SH-DIP-64P	+2.7 to +6.0	-40 to +85	4	1	-	1 ch.	1 ch.	-
850	MB89T855	Ext.	512	0.4	53	SH-DIP-64P	+2.7 to +5.5	-40 to +85	4	1	-	1 ch.	1 ch.	-
series	MB89855R	16	512	0.4	53	QFP-64P SH-DIP-64P	+2.7 to +6.0	-40 to +85	4	1	-	1 ch.	1 ch.	-
	MB89857	32	1024	0.4	53	SH-DIP-64P	+2.7 to +6.0	-40 to +85	4	1	-	1 ch.	1 ch.	-
	MB89P857	32	1024	0.4	53	QFP-64P SH-DIP-64P	+2.7 to +5.5	-40 to +85	4	1	-	1 ch.	1 ch.	-
	MB89865	16	512	0.4	68	QFP-80P	+2.7 to +6.0	-40 to +85	4	1	-	1 ch.	1 ch.	-
860 series	MB89867	32	1024	0.4	68	QFP-80P	+2.7 to +6.0	-40 to +85	4	1	-	1 ch.	1 ch.	-
	MB89P867	32	1024	0.4	68	QFP-80P	+2.7 to +5.5	-40 to +85	4	1	-	1 ch.	1 ch.	-
870	MB89875	16	512	0.4	45	QFP-80P LQFP-80P	+2.2 to +6.0	-40 to +85	8	2	-	-	1 ch.	24seg x 4com
series	MB89P875	16	512	0.4	45	QFP-80P LQFP-80P	+2.7 to +6.0	-40 to +85	8	2	-	-	1 ch.	24seg x 4com
	MB89898	48	1536	0.5	85	QFP-100P	+2.2 to +6.0	-20 to +85	16	2	-	-	2 ch.	-
890 series	MB89899	60	2048	0.5	85	QFP-100P	+2.2 to +6.0	-20 to +85	16	2	-	-	2 ch.	-
	MB89P899	60	2048	0.5	85	QFP-100P	+2.7 to +6.0	-20 to +85	16	2	-	-	2 ch.	-
	MB89913	8	256	0.5	39	SH-DIP-48, QFP-48P	+3.8 to +5.5	-40 to +85	2	2	-	-	1 ch.	-
910 series	MB89915	16	512	0.5	39	SH-DIP-48, QFP-48P	+3.8 to +5.5	-40 to +85	2	2	-	-	1 ch.	-
	MB89P915	16	512	0.5	39	SH-DIP-48, QFP-48P	+3.8 to +5.5	-40 to +85	2	2	-	-	1 ch.	-
	MB89923	8	256	0.5	69	QFP-80P	+2.2 to +6.0	-40 to +85	4	1	-	1 ch.	1 ch.	28seg x 4com
920 series	MB89925	16	512	0.5	69	QFP-80P	+2.2 to +6.0	-40 to +85	4	1	-	1 ch.	1 ch.	28seg x 4com
	MB89P928	48	1024	0.5	69	QFP-80P	+2.7 to +6.0	-40 to +85	4	1	-	1 ch.	1 ch.	28seg x 4com
930A/	MB89935B	16	512	0.4	21	SSOP-30P	+2.2 to +5.5	-40 to +85	11	1	-	1 ch.	1 ch.	-
B series	MB89P935B	16	512	0.4	21	SSOP-30P	+2.7 to +5.5	-40 to +85	11	1	-	1 ch.	1 ch.	-
	MB89943	8	512	0.5	37	QFP-48P	+3.5 to +5.5	-40 to +85	3	1	-	-	-	17seg x 4com
940 series	MB89945	16	512	0.5	37	QFP-48P	+3.5 to +5.5	-40 to +85	3	1	-	-	-	17seg x 4com
001103	MB89P945	16	512	0.5	37	QFP-48P	+3.5 to +5.5	-40 to +85	3	1	-	-	-	17seg x 4com

Buzzer output	Output Compare	Input Capture	944 / 94W	PWM timer	PWC Timer	ADC	8-bit Timer	16-bit Timer	Watch Prescaler	Special Features	F ² MC-8L	Page
-	-	-	-	2 ch.	-	-	-	1	Yes		MB89816A	
-	-	-	-	2 ch.	-	-	-	1	Yes		MB89P817A	24
-	-	-	-	1 ch.	1 ch.	-	-	-	-	DTMF Generator	MB89821	
-	-	-	-	1 ch.	1 ch.	-	-	-	-	DTMF Generator	MB89823	42
-	-	-	-	1 ch.	1 ch.	-	-	-	-	DTMF Generator	MB89P825	
-	-	-	-	2 ch.	-	10 bit x 8ch.	-	-	-	Inverter control circuit, External bus	MB89855	
-	-	-	-	2 ch.	-	10 bit x 8ch.	-	-	-	Inverter control circuit, External bus	MB89855A	
-	-	-	-	2 ch.	-	10 bit x 8ch.	-	-	-	Inverter control circuit, External bus	MB89T855	
-	-	-	-	2 ch.	-	10 bit x 8ch.	-	-	-	Inverter control circuit, External bus	MB89855R	56
-	-	-	-	2 ch.	-	10 bit x 8ch.	-	-	-	Inverter control circuit, External bus	MB89857	
-	-	-	-	2 ch.	-	10 bit x 8ch.	-	-	-	Inverter control circuit, External bus	MB89P857	
-	-	-	-	2 ch.	-	10 bit x 8ch.	-	-	-	Inverter control circuit, External bus	MB89865	
-	-	-	-	2 ch.	-	10 bit x 8ch.	-	-	-	Inverter control circuit, External bus	MB89867	56
-	-	-	-	2 ch.	-	10 bit x 8ch.	-	-	-	Inverter control circuit, External bus	MB89P867	
Yes	-	-	-	1 ch.	-	10 bit x 8ch.	(2)	1	Yes		MB89875	46
Yes	-	-	-	1 ch.	-	10 bit x 8ch.	(2)	1	Yes		MB89P875	46
Yes	-	-	-	1 ch.	-	8 bit x 8ch.	(2)	1	Yes	DTMF Generator	MB89898	
Yes	-	-	-	1 ch.	-	8 bit x 8ch.	(2)	1	Yes	DTMF Generator	MB89899	54
Yes	-	-	-	1 ch.	-	8 bit x 8ch.	(2)	1	Yes	DTMF Generator	MB89P899	
Yes	-	-	-	1 ch.	-	8 bit x 8ch.	-	Yes	Yes	VFD Driver, Low Voltage Detect Reset	MB89913	
Yes	-	-	-	1 ch.	-	8 bit x 8ch.	-	Yes	Yes	VFD Driver, Low Voltage Detect Reset	MB89915	52
Yes	-	-	-	1 ch.	-	8 bit x 8ch.	-	Yes	Yes	VFD Driver, Low Voltage Detect Reset	MB89P915	
Yes	2 ch.	2 ch.	-	2 ch.	-	10 bit x 8ch.	-	-	-	Low Voltage Detect Reset	MB89923	
Yes	2 ch.	2 ch.	-	2 ch.	-	10 bit x 8ch.	-	-	-	Low Voltage Detect Reset	MB89925	46
Yes	2 ch.	2 ch.	-	2 ch.	-	10 bit x 8ch.	-	-	-	Low Voltage Detect Reset	MB89P928	
Yes	-	1 ch.	12 bit x 1ch	1 ch.	-	10 bit x 8ch.	1	1 *	-		MB89935B	
Yes	-	1 ch.	12 bit x 1ch	1 ch.	-	10 bit x 8ch.	1	1 *	-		MB89P935B	22
-	-	-	-	2 ch.	-	8 bit x 2ch.	(2)	1	-	Low Voltage Reset, Ext. Voltage Moniter	MB89943	
-	-	-	-	2 ch.	-	8 bit x 2ch.	(2)	1	-	Low Voltage Reset, Ext. Voltage Moniter	MB89945	32
-	-	-	-	2 ch.	-	8 bit x 2ch.	(2)	1	-	Low Voltage Reset, Ext. Voltage Moniter	MB89P945	
Ctor -						Mada Watabda	1		L			ntinued)

(Continued)

F²MC-8LFamily product list

(Continued)

(Contin	, ac a)													
F ² MC	-8L	ROM (KB)	(B) MAR	Instruction Cycle (μs)	I/O Port	Package	Operating Voltage	Operating temperature range	Ext. Interrupts	Clock	1²C	UART	8-bit serial	LCD controller / driver
	MB89951	4	128	0.8	33	LQFP-64P	+2.2 to +6.0	-40 to +85	2	1	-	1 ch.	1 ch.	42seg x 4com
950	MB89953	8	256	0.8	33	LQFP-64P	+2.2 to +6.0	-40 to +85	2	1	-	1 ch.	1 ch.	42seg x 4com
series	MB89953A	8	256	0.8	33	LQFP-64P	+2.2 to +6.0	-40 to +85	2	1	-	1 ch.	1 ch.	42seg x 4com
	MB89P955	16	512	0.8	33	LQFP-64P	+2.7 to +6.0	-40 to +85	2	1	-	1 ch.	1 ch.	42seg x 4com
	MB89965	16	512	0.4	35	QFP-48P, LQFP-48P	+3.5 to +5.5	-40 to +85	11	2	-	-	1 ch.	-
960	MB89965C	16	512	0.4	35	QFP-48P, LQFP-48P	+3.5 to +5.5	-40 to +85	11	2	Yes	-	1 ch.	-
series	MB89P965A	16	512	0.4	35	QFP-48P, LQFP-48P	+3.5 to +5.5	-40 to +85	11	2	Yes	-	1 ch.	-
	MB89F969A	60	1024	0.4	35	LQFP-64P	+3.5 to +5.5	-40 to +85	11	2	Yes	-	1 ch.	-
980	MB89983	8	256	0.95	47	LQFP-64P	+2.2 to +6.0	-40 to +85	12	2	-	-	-	14seg x 4com
series	MB89P985	16	512	0.95	47	LQFP-64P	+2.7 to +6.0	-40 to +85	12	2	-	-	-	14seg x 4com
990 series	MB89997	32	128	0.95	22	SH-DIP-28P, SOP-28P	+2.2 to +6.0	-40 to +85	11	1	-	-	-	-

Buzzer output	Output Compare	Input Capture	949 / PPG	PWM timer	PWC Timer	ADC	8-bit Timer	16-bit Timer	Watch Prescaler	Special Features	F²MC-8L	Page
-	-	-	-	1 ch.	1 ch.	-	-	-	-		MB89951	
-	-	-	-	1 ch.	1 ch.	-	-	-	-		MB89953	34
-	-	-	-	1 ch.	1 ch.	-	-	-	-		MB89953A	01
-	-	-	-	1 ch.	1 ch.	-	-	-	-		MB89P955	
-	-	-	-	-	-	10 bit x 4ch.	(2)	1	Yes		MB89965	
-	-	-	-	-	-	10 bit x 4ch.	(2)	1	Yes		MB89965C	12
-	-	-	-	-	-	10 bit x 4ch.	(2)	1	Yes		MB89P965A	12
-	-	-	-	-	-	10 bit x 4ch.	(2)	1	Yes		MB89F969A	
Yes	-	-	-	2 ch.	-	8 bit x 4ch.	(2)	1	Yes	Remote-control Carrier Frequency	MB89983	36
Yes	-	-	-	2 ch.	-	8 bit x 4ch.	(2)	1	Yes	Remote-control Carrier Frequency	MB89P985	50
-	-	-	-	-	-	-	(2)	1	-	Remote-control Carrier Frequency	MB89997	6

Standard Features : Power-on Reset, Standby Mode, Watchdog Timer Reset, Clock Gear The meaning of (x): It serve as both UART and 8-bit serial,or 8-bit Timer and 16-bit Timer. * : Timer / counter with 8-bit capture + 8-bit timer.

16-bit Proprietary F²MC-16L Family

F ² MC-1	6L	ROM (KB)	RAM (KB)	Instruction Cycle (ns)	I/O Port	Package	Operating Voltage	Operating temperature range	Ext. Interrupts	Clock	I ² C	UART	8-bit serial	LCD controller / driver
610	MB90611A	-	1	62.5	57	QFP-100P, LQFP-100P	+2.7 to +5.5	-40 to +85	8	1	-	3 ch.	(3)	-
series	MB90613A	-	3	62.5	57	QFP-100P, LQFP-100P	+2.7 to +5.5	-40 to +85	8	1	-	3 ch.	(3)	-
	MB90622A	32	1.64	83.3	59	LQFP-100P	4 to 5.5	-40 to +85	8	2	-	1 ch.	1 ch.	32seg × 4com
620 series	MB90623A	48	2	83.3	59	LQFP-100P	4 to 5.5	-40 to +85	8	2	-	1 ch.	1 ch.	32seg × 4com
	MB90P623A	48	2	83.3	59	LQFP-100P	4 to 5.5	-40 to +85	8	2	-	1 ch.	1 ch.	32seg × 4com
	MB90632A	32	1	62.5	82	LQFP-100P	+2.7 to +5.5	-40 to +85	8	1	-	2 ch.	2 ch.	-
630 series	MB90634A	64	2	62.5	82	LQFP-100P	+2.7 to +5.5	-40 to +85	8	1	-	2 ch.	2 ch.	-
	MB90P634A	64	3	62.5	82	LQFP-100P	+2.7 to +5.5	-40 to +85	8	1	-	2 ch.	2 ch.	-
640	MB90641A	64	2	58.8	83	QFP-100P, LQFP-100P	+4.5 to +5.5	-40 to +85	8	1	-	2 ch.	-	-
series	MB90P641A	64	2	58.8	83	QFP-100P, LQFP-100P	+4.5 to +5.5	-40 to +85	8	1	-	2 ch.	-	-
	MB90652A	64	3	62.5	79	QFP-100P, LQFP-100P	+2.2 to +3.6	-40 to +85	8	2	Yes	1 ch.	2 ch.	-
650	MB90653A	128	5	62.5	79	QFP-100P, LQFP-100P	+2.2 to +3.6	-40 to +85	8	2	Yes	1 ch.	2 ch.	-
series	MB90654A	256	8	62.5	79	QFP-100P, LQFP-100P	+2.2 to +3.6	-40 to +85	8	2	Yes	1 ch.	2 ch.	-
	MB90F654A	256	8	62.5	79	QFP-100P, LQFP-100P	+2.4 to +3.6	-40 to +85	8	2	Yes	1 ch.	2 ch.	-
	MB90662A	32	1.64	62.5	51	SDIP-64P, LQFP-64P	+2.7 to +5.5	-40 to +85	8	1	-	1 ch.	-	-
660 series	MB90663A	48	2	62.5	51	SDIP-64P, LQFP-64P	+2.7 to +5.5	-40 to +85	8	1	-	1 ch.	-	-
	MB90P663A	48	2	62.5	51	SDIP-64P, LQFP-64P	+2.7 to +5.5	-40 to +85	8	1	-	1 ch.	-	-
	MB90671	16	0.64	62.5	65	QFP-80P, LQFP-80P	+2.7 to +5.5	-40 to +85	4	1	-	2 ch.	-	-
	MB90672	32	1.64	62.5	65	QFP-80P, LQFP-80P	+2.7 to +5.5	-40 to +85	4	1	-	2 ch.	-	-
670 series	MB90673	48	2	62.5	65	QFP-80P, LQFP-80P	+2.7 to +5.5	-40 to +85	4	1	-	2 ch.	-	-
	MB90T673	-	2	62.5	65	QFP-80P, LQFP-80P	+2.7 to +5.5	-40 to +85	4	1	-	2 ch.	-	-
	MB90P673	48	2	62.5	65	SDIP-80P, LQFP-80P	+2.7 to +5.5	-40 to +85	4	1	-	2 ch.	-	-
	MB90676	32	1.64	62.5	84	QFP-100P, LQFP-100P	+2.7 to +5.5	-40 to +85	4	1	Yes	2 ch.	-	-
	MB90677	48	2	62.5	84	QFP-100P, LQFP-100P	+2.7 to +5.5	-40 to +85	4	1	Yes	2 ch.	-	-
675 series	MB90678	64	3	62.5	84	QFP-100P, LQFP-100P	+2.7 to +5.5	-40 to +85	4	1	Yes	2 ch.	-	-
	MB90T678	-	3	62.5	84	QFP-100P, LQFP-100P	+2.7 to +5.5	-40 to +85	4	1	Yes	2 ch.	-	-
	MB90P678	64	3	62.5	84	QFP-100P, LQFP-100P	+2.7 to +5.5	-40 to +85	4	1	Yes	2 ch.	-	-

Up/down counter	Output Compare	Input Capture	PPG (2 × 8bit or 1 × 16bit)	PWM Timer	PWC Timer	ADC	8-bit Timer	16-bit Timer	Clock Prescaler	Special Features	F²MC-16L	Page
-	-	-	1 ch.	-	-	10 bit \times 8 ch.	-	2 ch.	-	Multi/Non-multi Prexed Bus	MB90611A	00
-	-	-	1 ch.	-	-	10 bit \times 8 ch.	-	2 ch.	-	Multi/Non-multi Prexed Bus	MB90613A	86
-	-	-	16 bit 2 ch.	-	-	10 bit $ imes$ 4 ch.	-	3 ch.	-		MB90622A	
-	-	-	16 bit 2 ch.	-	-	10 bit \times 4 ch.	-	3 ch.	-		MB90623A	88
-	-	-	16 bit 2 ch.	-	-	10 bit \times 4 ch.	-	3 ch.	-		MB90P623A	
Yes	4 ch.	2 ch.	1 ch.	-	-	10 bit \times 8 ch.	-	Free Run Timer	-	DAC: 8 bit \times 2 ch.	MB90632A	
Yes	4 ch.	2 ch.	1 ch.	-	-	10 bit \times 8 ch.	-	Free Run Timer	-	DAC: 8 bit \times 2 ch.	MB90634A	90
Yes	4 ch.	2 ch.	1 ch.	-	-	10 bit \times 8 ch.	-	Free Run Timer	-	DAC: 8 bit \times 2 ch.	MB90P634A	
-	-	-	1 ch.	-	-	-	-	5 ch.	-		MB90641A	96
-	-	-	1 ch.	-	-	-	-	5 ch.	-		MB90P641A	86
Yes	4 ch.	2 ch.	1 ch.	-	-	10 bit \times 8 ch.	-	Free Run Timer	Yes	DAC: 8 bit \times 2 ch.	MB90652A	
Yes	4 ch.	2 ch.	1 ch.	-	-	10 bit \times 8 ch.	-	Free Run Timer	Yes	DAC: 8 bit \times 2 ch.	MB90653A	90
Yes	4 ch.	2 ch.	1 ch.	-	-	10 bit $ imes$ 8 ch.	-	Free Run Timer	Yes	DAC: 8 bit \times 2 ch.	MB90654A	90
Yes	4 ch.	2 ch.	1 ch.	-	-	10 bit \times 8 ch.	-	Free Run Timer	Yes	DAC: 8 bit \times 2 ch.	MB90F654A	
-	-	-	-	8bit 1ch	-	10 bit $ imes$ 8 ch.	-	4 ch.	-	Inverter Motor Control	MB90662A	
-	-	-	-	8bit 1ch	-	10 bit \times 8 ch.	-	4 ch.	-	Inverter Motor Control	MB90663A	88
-	-	-	-	8bit 1ch	-	10 bit \times 8 ch.	-	4 ch.	-	Inverter Motor Control	MB90P663A	
-	8 ch.	4 ch.	1 ch.	-	-	10 bit \times 8 ch.	-	2 ch.	-		MB90671	
-	8 ch.	4 ch.	1 ch.	-	-	10 bit \times 8 ch.	-	2 ch.	-		MB90672	
-	8 ch.	4 ch.	1 ch.	-	-	10 bit \times 8 ch.	-	2 ch.	-		MB90673	84
-	8 ch.	4 ch.	1 ch.	-	-	10 bit \times 8 ch.	-	2 ch.	-		MB90T673	
-	8 ch.	4 ch.	1 ch.	-	-	10 bit \times 8 ch.	-	2 ch.	-		MB90P673	
-	8 ch.	4 ch.	1 ch.	-	-	10 bit \times 8 ch.	-	2 ch.	-		MB90676	
-	8 ch.	4 ch.	1 ch.	-	-	10 bit $ imes$ 8 ch.	-	2 ch.	-		MB90677	
-	8 ch.	4 ch.	1 ch.	-	-	10 bit $ imes$ 8 ch.	-	2 ch.	-		MB90678	84
-	8 ch.	4 ch.	1 ch.	-	-	10 bit $ imes$ 8 ch.	-	2 ch.	-		MB90T678	
-	8 ch.	4 ch.	1 ch.	-	-	10 bit $ imes$ 8 ch.	-	2 ch.	-		MB90P678	

F²MC-16L Family product list

Standard Features : Power-on Reset, Standby Mode, Watchdog Timer Reset, PLL Clock Multiplier (or Clock Gear)

16-bit Proprietary F²MC-16LX Family

F ² MC-16L	х	ROM (KB)	RAM (KB)	Instruction Cycle (ns)	I/O Port	Package	Operating Voltage (V)	Operating temperature range	Ext. Interrupts	Clock	ВС	UART	8-bit serial	LCD controller / driver
330	MB90333 *	256	16	41.6	94	LQFP-120P	+3.0 to +3.6	-40 to +85 (USB operation : 0 to 70)	8	2	3 ch.	4 ch.	1 ch.	-
series	MB90F334 *	384	24	41.6	94	LQFP-120P	+3.0 to +3.6	-40 to +85 (USB operation : 0 to 70)	8	2	3 ch.	4 ch.	1 ch.	-
335	MB90337 *	64	4	41.6	45	LQFP-64P	+3.0 to +3.6	-40 to +85 (USB operation : 0 to 70)	8	1	1 ch.	2 ch.	1 ch.	-
series	MB90F337 *	64	4	41.6	45	LQFP-64P	+3.0 to +3.6	-40 to +85 (USB operation : 0 to 70)	8	1	1 ch.	2 ch.	1 ch.	-
	MB90341 **	128	15.7	42.0	80	QFP-100P LQFP-100P	+3.5 to +5.5	-40 to +105	16	2	-	4 ch.	-	-
	MB90341S **	128	15.7	42.0	82	QFP-100P LQFP-100P	+3.5 to +5.5	-40 to +105	16	1	-	4 ch.	-	-
	MB90341C **	128	15.7	42.0	80	QFP-100P LQFP-100P	+3.5 to +5.5	-40 to +105	16	2	2 ch.	4 ch.	-	-
	MB90341CS **	128	15.7	42.0	82	QFP-100P LQFP-100P	+3.5 to +5.5	-40 to +105	16	1	2 ch.	4 ch.	-	-
	MB90342 **	256	15.7	42.0	80	QFP-100P LQFP-100P	+3.5 to +5.5	-40 to +105	16	2	-	4 ch.	-	-
	MB90342S **	256	15.7	42.0	82	QFP-100P LQFP-100P	+3.5 to +5.5	-40 to +105	16	1	-	4 ch.	-	-
	MB90342C **	256	15.7	42.0	80	QFP-100P LQFP-100P	+3.5 to +5.5	-40 to +105	16	2	2 ch.	4 ch.	-	-
	MB90342CS **	256	15.7	42.0	82	QFP-100P LQFP-100P	+3.5 to +5.5	-40 to +105	16	1	2 ch.	4 ch.	-	-
	MB90F342 **	256	15.7	42.0	80	QFP-100P LQFP-100P	+3.5 to +5.5	-40 to +105	16	2	-	4 ch.	-	-
	MB90F342S **	256	15.7	42.0	82	QFP-100P LQFP-100P	+3.5 to +5.5	-40 to +105	16	1	-	4 ch.	-	-
	MB90F342C **	256	15.7	42.0	80	QFP-100P LQFP-100P	+3.5 to +5.5	-40 to +105	16	2	2 ch.	4 ch.	-	-
340/S	MB90F342CS **	256	15.7	42.0	82	QFP-100P LQFP-100P	+3.5 to +5.5	-40 to +105	16	1	2 ch.	4 ch.	-	-
series	MB90343 **	384	20	42.0	80	QFP-100P LQFP-100P	+3.5 to +5.5	-40 to +105	16	2	-	4 ch.	-	-
	MB90343S **	384	20	42.0	82	QFP-100P LQFP-100P	+3.5 to +5.5	-40 to +105	16	1	-	4 ch.	-	-
	MB90343C **	384	20	42.0	80	QFP-100P LQFP-100P	+3.5 to +5.5	-40 to +105	16	2	2 ch.	4 ch.	-	-
	MB90343CS **	384	20	42.0	82	QFP-100P LQFP-100P	+3.5 to +5.5	-40 to +105	16	1	2 ch.	4 ch.	-	-
	MB90344 **	384	30	42.0	80	QFP-100P LQFP-100P	+3.5 to +5.5	-40 to +105	16	2	-	4 ch.	-	-
	MB90344S **	384	30	42.0	82	QFP-100P LQFP-100P	+3.5 to +5.5	-40 to +105	16	1	-	4 ch.	-	-
	MB90344C **	384	30	42.0	80	QFP-100P LQFP-100P	+3.5 to +5.5	-40 to +105	16	2	2 ch.	4 ch.	-	-
	MB90344CS **	384	30	42.0	82	QFP-100P LQFP-100P	+3.5 to +5.5	-40 to +105	16	1	2 ch.	4 ch.	-	-
	MB90F344 **	384	30	42.0	80	QFP-100P LQFP-100P	+3.5 to +5.5	-40 to +105	16	2	-	4 ch.	-	-
	MB90F344S **	384	30	42.0	82	QFP-100P LQFP-100P	+3.5 to +5.5	-40 to +105	16	1	-	4 ch.	-	-
	MB90F344C **	384	30	42.0	80	QFP-100P LQFP-100P	+3.5 to +5.5	-40 to +105	16	2	2 ch.	4 ch.	-	-
	MB90F344CS **	384	30	42.0	82	QFP-100P LQFP-100P	+3.5 to +5.5	-40 to +105	16	1	2 ch.	4 ch.	-	-

* : Under development

- 4 ch, 4 ch, 8 bit, - 1 ch, 10 bit × 16 ch, - 3 ch, Yes USB full speed function MB907334* - 4 ch, 4 ch, 8 bit, - 1 ch, 10 bit × 16 ch, - 3 ch, Yes USB full speed function MB907334* - - 8 bit, - 1 ch, - - 1 ch, - USB full speed function MB907337* - - 8 bit, - 1 ch, - 1 ch, - USB full speed function MB907337* - 8 ch,	Page
- 4 ch. 4 ch. 6 ch. - 1 ch. 0 bit x 16 ch. - 3 ch. 1 res USB full speed function MB90337 * - - 8 bit 6 ch. - 1 ch. - - 1 ch. - USB full speed function MB90337 * - 8 ch. 8 ch. 8 ch. 1 ch. - 1 ch. - USB full speed function MB90341 ** - 8 ch. 8 ch. 8 ch. 1 ch. - 1 ch. - USB full speed function MB90341 ** - 8 ch. 8 ch. 8 ch. 1 ch. - 1 ch. - USB full speed function MB90341 ** - 8 ch. 8 ch. <td< td=""><td>110</td></td<>	110
- - 6 ch. - 1 ch. - 1 ch. - 0 SB bit speed function MB90337* - - 8 bit 6 ch. - 1 ch. - - 1 ch. - USB full speed function MB90341** - 8 ch. 8 bit 1 ch. - 10 bit × 16 ch. - 4 ch. Yes CAN × 2 ch. MB90341S** - 8 ch. 8 ch. 8 ch. 8 ch. 8 ch. 8 ch. 8 bit 1 ch. - 10 bit × 24 ch. 4 ch. Yes CAN × 2 ch. MB90341C** - 8 ch. <	110
- - - - - - - 1 ch. - OSB full speed function MB90343 ** - 8 ch. 8 ch. 8 bit 16 ch. - - 10 bit × 16 ch. - 4 ch. Yes CAN × 2 ch. MB90341 ** - 8 ch. 8 ch. 8 bit 16 ch. - - 10 bit × 16 ch. - 4 ch. Yes CAN × 2 ch. MB90341C ** - 8 ch. 8 ch. 8 bit 16 ch. - 10 bit × 24 ch. - 4 ch. Yes CAN × 2 ch. MB90341C ** - 8 ch. 8 ch. 8 ch. 8 ch. 8 ch. 8 bit 16 ch. - 10 bit × 16 ch. - 4 ch. Yes CAN × 2 ch. MB90342 ** - 8 ch. 8 ch. 8 bit 16 ch. - 10 bit × 16 ch. 4 ch. Yes CAN × 2 ch. MB90342 ** - 8 ch. 8 ch. 8 bit 16 ch. - 10 bit × 16 ch. 4 ch. Yes CAN × 2 ch. MB90342 ** - 8 ch. 8 ch. 8 bit 16 ch. - 10 bit × 16 ch.	440
- 8 ch. 8 ch. 1 6 ch. - - 1 0 bit × 16 ch. - 4 ch. 7 tes CAN × 2 ch. MB90341*** - 8 ch. 8 ch. 6 ch. - - 1 0 bit × 16 ch. - 4 ch. - CAN × 2 ch. MB90341*** - 8 ch. 8 ch. 8 bit - - 1 0 bit × 24 ch. - 4 ch. - CAN × 2 ch. MB90341C*** - 8 ch. 8 ch. 6 ch. 1 6 ch. - - 1 0 bit × 24 ch. - 4 ch. - CAN × 2 ch. MB90341C*** - 8 ch. 8 ch. 8 bit - - 1 0 bit × 24 ch. - 4 ch. - CAN × 2 ch. MB90342*** - 8 ch. 8 ch. 8 bit - - 10 bit × 16 ch. - 4 ch. Yes CAN × 2 ch. MB90342C*** - 8 ch. 8 ch. 8 bit - - 10 bit × 24 ch. - 4 ch. Yes CAN × 2 ch. MB90342C*** - 8 ch. 8 ch. 6 bit <td>110</td>	110
8 ch. 8 ch. 8 bit 16 ch. - 10 bit × 16 ch. - 4 ch. - CAN × 2 ch. MB90341S ** - 8 ch. 8 ch. 8 bit 16 ch. - - 10 bit × 24 ch. - 4 ch. Yes CAN × 2 ch. MB90341C ** - 8 ch. 8 ch. 8 bit 16 ch. - - 10 bit × 24 ch. - 4 ch. - CAN × 2 ch. MB90341C ** - 8 ch. 8 ch. 8 bit 16 ch. - - 10 bit × 24 ch. - 4 ch. - CAN × 2 ch. MB90342 ** - 8 ch. 8 ch. 6 ch. - - 10 bit × 24 ch. - 4 ch. - CAN × 2 ch. MB90342C ** - 8 ch. 8 ch. 6 bit 16 ch. - - 10 bit × 24 ch. - 4 ch. Yes CAN × 2 ch. MB90342C ** - 8 ch. 8 ch. 6 bit 16 ch. - - 10 bit × 24 ch. - 4 ch. Yes CAN × 2 ch. MB907342C ** - 8 ch. 8 ch. 8 bit -	
8 ch. 8 ch. 8 bit 16 ch. - 10 bit × 24 ch. - 4 ch. Yes CAN × 2 ch. MB90341C ** - 8 ch. 8 bit 16 ch. - - 10 bit × 24 ch. - 4 ch. - CAN × 2 ch. MB90341C ** - 8 ch. 8 bit 16 ch. - - 10 bit × 24 ch. - 4 ch. Yes CAN × 2 ch. MB90342 ** - 8 ch. 8 bit 16 ch. - - 10 bit × 16 ch. - 4 ch. Yes CAN × 2 ch. MB90342 ** - 8 ch. 8 bit 16 ch. - - 10 bit × 24 ch. - 4 ch. Yes CAN × 2 ch. MB90342C ** - 8 ch. 8 bit 16 ch. - - 10 bit × 24 ch. - 4 ch. Yes CAN × 2 ch. MB90342C ** - 8 ch. 8 bit 16 ch. - - 10 bit × 24 ch. - 4 ch. Yes CAN × 2 ch. MB907342C ** - 8 ch. 8 bit 16 ch. - - 10 bit × 16 ch. - 4 ch. CAN × 2 ch. MB90734	
- 8 ch. 8 ch. 8 bit 16 ch. - - 10 bit × 24 ch. - 4 ch. - CAN × 2 ch. MB90341CS ** - 8 ch. 8 bit 16 ch. - - 10 bit × 16 ch. - 4 ch. Yes CAN × 2 ch. MB90342 ** - 8 ch. 8 bit 16 ch. - - 10 bit × 16 ch. - 4 ch. Yes CAN × 2 ch. MB90342C ** - 8 ch. 8 bit 16 ch. - - 10 bit × 24 ch. - 4 ch. Yes CAN × 2 ch. MB90342C ** - 8 ch. 8 ch. 8 bit 16 ch. - - 10 bit × 24 ch. - 4 ch. Yes CAN × 2 ch. MB907342C ** - 8 ch. 8 ch. 8 bit 16 ch. - - 10 bit × 24 ch. - 4 ch. Yes CAN × 2 ch. MB907342C ** - 8 ch. 8 ch. 8 bit 16 ch. - - 10 bit × 24 ch. - 4 ch. Yes CAN × 2 ch. MB90F342C ** - 8 ch. 8 ch. 8 bit 16 ch. - <t< td=""><td></td></t<>	
- 8 ch. 8 ch. 8 bit 16 ch. - 10 bit × 16 ch. - 4 ch. Yes CAN × 2 ch. MB90342 ** - 8 ch. 8 bit 16 ch. - - 10 bit × 16 ch. - 4 ch. - CAN × 2 ch. MB90342S ** - 8 ch. 8 bit 16 ch. - - 10 bit × 24 ch. - 4 ch. - CAN × 2 ch. MB90342C ** - 8 ch. 8 bit 16 ch. - - 10 bit × 24 ch. - 4 ch. - CAN × 2 ch. MB90342CS ** - 8 ch. 8 bit 16 ch. - - 10 bit × 24 ch. - 4 ch. - CAN × 2 ch. MB90F342 ** - 8 ch. 8 bit 16 ch. - - 10 bit × 16 ch. - 4 ch. Yes CAN × 2 ch. MB90F342 ** - 8 ch. 8 bit 16 ch. - - 10 bit × 24 ch. - 4 ch. Yes CAN × 2 ch. MB90F342 ** - 8 ch. 8 bit 16 ch. - - 10 bit × 24 ch. - 4 ch. Yes CAN	
- 8 ch. 8 ch. 8 bit 16 ch. - - 10 bit × 16 ch. - 4 ch. - CAN × 2 ch. MB90342S ** - 8 ch. 8 ch. 8 bit 16 ch. - - 10 bit × 24 ch. - 4 ch. Yes CAN × 2 ch. MB90342C ** - 8 ch. 8 ch. 8 bit 16 ch. - - 10 bit × 24 ch. - 4 ch. Yes CAN × 2 ch. MB90342C ** - 8 ch. 8 ch. 8 bit 16 ch. - - 10 bit × 24 ch. - 4 ch. Yes CAN × 2 ch. MB907342S ** - 8 ch. 8 ch. 8 bit 16 ch. - - 10 bit × 16 ch. - 4 ch. - CAN × 2 ch. MB90F342S ** - 8 ch. 8 ch. 8 bit 16 ch. - - 10 bit × 24 ch. - 4 ch. - CAN × 2 ch. MB90F342C ** - 8 ch. 8 ch. 8 bit 16 ch. - 10 bit × 24 ch. - 4 ch. - CAN × 2 ch. MB90343 ** - 8 ch. 8 ch. 8 bi	
- 8 ch. 8 ch. 8 bit 16 ch. - - 10 bit $\times 24$ ch. - 4 ch. Yes CAN $\times 2$ ch. MB90342C ** - 8 ch. 8 ch. 8 bit 16 ch. - - 10 bit $\times 24$ ch. - 4 ch. - CAN $\times 2$ ch. MB90342C ** - 8 ch. 8 ch. 8 bit 16 ch. - - 10 bit $\times 16$ ch. - 4 ch. Yes CAN $\times 2$ ch. MB907342S ** - 8 ch. 8 ch. 8 ch. 8 bit 16 ch. - - 10 bit $\times 24$ ch. - 4 ch. Yes CAN $\times 2$ ch. MB907342S ** - 8 ch. 8 ch. 8 bit 16 ch. - - 10 bit $\times 24$ ch. - 4 ch. Yes CAN $\times 2$ ch. MB907342C ** - 8 ch. 8 ch. 8 bit 16 ch. - - 10 bit $\times 24$ ch. - 4 ch. Yes CAN $\times 2$ ch. MB907342C ** - 8 ch. 8 ch. 8 bit 16 ch. - - 10 bit $\times 24$ ch. - CAN $\times 2$ ch. MB90343C ** - 8 ch.	
- 8 ch. 8 ch. 8 bit 16 ch. - - 10 bit × 24 ch. - 4 ch. - CAN × 2 ch. MB90342CS ** - 8 ch. 8 ch. 8 bit 16 ch. - - 10 bit × 16 ch. - 4 ch. Yes CAN × 2 ch. MB907342 ** - 8 ch. 8 ch. 8 bit 16 ch. - - 10 bit × 16 ch. - 4 ch. Yes CAN × 2 ch. MB907342C ** - 8 ch. 8 ch. 8 bit 16 ch. - - 10 bit × 16 ch. - 4 ch. Yes CAN × 2 ch. MB907342C ** - 8 ch. 8 ch. 8 bit 16 ch. - - 10 bit × 24 ch. - 4 ch. Yes CAN × 2 ch. MB907342C ** - 8 ch. 8 ch. 16 ch. - - 10 bit × 24 ch. - 4 ch. Yes CAN × 2 ch. MB907342C ** - 8 ch. 8 ch. 16 ch. - - 10 bit × 24 ch. - 4 ch. Yes CAN × 2 ch. MB90343 ** - 8 ch. 8 ch.	
- 8 ch. 8 ch. 8 bit 16 ch. - - 10 bit × 16 ch. - 4 ch. Yes CAN × 2 ch. MB90F342 ** - 8 ch. 8 bit 16 ch. - - 10 bit × 16 ch. - 4 ch. - CAN × 2 ch. MB90F342 ** - 8 ch. 8 bit 16 ch. - - 10 bit × 16 ch. - 4 ch. Yes CAN × 2 ch. MB90F342C ** - 8 ch. 8 ch. 8 bit 16 ch. - - 10 bit × 24 ch. - 4 ch. Yes CAN × 2 ch. MB90F342C ** - 8 ch. 8 ch. 8 bit 16 ch. - - 10 bit × 24 ch. - 4 ch. Yes CAN × 2 ch. MB90F342C ** - 8 ch. 8 ch. 8 bit 16 ch. - - 4 ch. Yes CAN × 2 ch. MB90F342 ** - 8 ch. 8 ch. 8 bit 16 ch. - - 4 ch. Yes CAN × 2 ch. MB90343 ** - 8 ch. 8 ch. 8 bit 16 ch. - - 10 bit × 24 ch. 4 ch. CAN ×	
- 8 ch. 8 ch. 8 bit 16 ch. - 10 bit × 16 ch. - 4 ch. - CAN × 2 ch. MB90F342S ** - 8 ch. 8 ch. 8 bit 16 ch. - - 10 bit × 16 ch. - 4 ch. Yes CAN × 2 ch. MB90F342C ** - 8 ch. 8 ch. 8 bit 16 ch. - - 10 bit × 24 ch. - 4 ch. - CAN × 2 ch. MB90F342C ** - 8 ch. 8 ch. 8 bit 16 ch. - - 10 bit × 24 ch. - 4 ch. - CAN × 2 ch. MB90F342CS ** - 8 ch. 8 ch. 8 bit 16 ch. - - 10 bit × 16 ch. - 4 ch. Yes CAN × 2 ch. MB90343 ** - 8 ch. 8 ch. 8 bit 16 ch. - - 10 bit × 24 ch. - 4 ch. Yes CAN × 2 ch. MB90343C ** - 8 ch. 8 ch. 8 bit 16 ch. - - 10 bit × 24 ch. - 4 ch. Yes CAN × 2 ch. MB90343C ** - 8 ch. 8 ch.	
- 8 ch. 8 ch. 8 bit 16 ch. 16 ch. 16 ch. - - 10 bit × 24 ch. 16 ch. 1	
- 8 ch. 8 ch. 8 bit 16 ch. - - 10 bit $\times 24$ ch. - 4 ch. - CAN $\times 2$ ch. MB90F342CS ** - 8 ch. 8 ch. 8 bit 16 ch. - - 10 bit $\times 16$ ch. - 4 ch. Yes CAN $\times 2$ ch. MB90F342CS ** - 8 ch. 8 ch. 8 bit 16 ch. - - 10 bit $\times 16$ ch. - 4 ch. Yes CAN $\times 2$ ch. MB90343S ** - 8 ch. 8 ch. 8 bit 16 ch. - - 10 bit $\times 16$ ch. - 4 ch. Yes CAN $\times 2$ ch. MB90343S ** - 8 ch. 8 ch. 8 bit 16 ch. - - 10 bit $\times 24$ ch. - 4 ch. Yes CAN $\times 2$ ch. MB90343C ** - 8 ch. 8 ch. 8 bit 16 ch. - - 10 bit $\times 24$ ch. - 4 ch. Yes CAN $\times 2$ ch. MB90343C ** - 8 ch. 8 ch. 8 bit 16 ch. - - 10 bit $\times 24$ ch. - CAN $\times 2$ ch. MB90344C ** - 8 ch. 8 ch.	
- 8 ch. 8 ch. 8 bit 16 ch. - - 10 bit × 16 ch. - 4 ch. Yes CAN × 2 ch. MB90343 ** - 8 ch. 8 bit 16 ch. - - 10 bit × 16 ch. - 4 ch. - CAN × 2 ch. MB90343S ** - 8 ch. 8 bit 16 ch. - - 10 bit × 16 ch. - 4 ch. - CAN × 2 ch. MB90343C ** - 8 ch. 8 ch. 8 bit 16 ch. - - 10 bit × 24 ch. - 4 ch. Yes CAN × 2 ch. MB90343C ** - 8 ch. 8 ch. 8 bit 16 ch. - - 10 bit × 24 ch. - 4 ch. Yes CAN × 2 ch. MB90343C ** - 8 ch. 8 ch. 8 bit 16 ch. - - 10 bit × 24 ch. - 4 ch. - CAN × 2 ch. MB90344C ** - 8 ch. 8 ch. 8 bit 16 ch. - 10 bit × 16 ch. - 4 ch. - CAN × 2 ch. MB90344S ** - 8 ch. 8 ch. 8 bit 16 ch. - 10 b	110
- 8 ch. 8 ch. 8 bit 16 ch. - - 10 bit × 16 ch. - 4 ch. - CAN × 2 ch. MB90343S ** - 8 ch. 8 ch. 8 bit 16 ch. - - 10 bit × 24 ch. - 4 ch. Yes CAN × 2 ch. MB90343S ** - 8 ch. 8 ch. 8 bit 16 ch. - - 10 bit × 24 ch. - 4 ch. Yes CAN × 2 ch. MB90343C ** - 8 ch. 8 ch. 8 bit 16 ch. - - 10 bit × 24 ch. - 4 ch. - CAN × 2 ch. MB90343C ** - 8 ch. 8 ch. 8 bit 16 ch. - - 10 bit × 24 ch. - 4 ch. - CAN × 2 ch. MB90344C ** - 8 ch. 8 ch. 8 bit 16 ch. - - 10 bit × 16 ch. - 4 ch. - CAN × 2 ch. MB90344S ** - 8 ch. 8 ch. 8 bit 16 ch. - - 10 bit × 24 ch. - 4 ch. - CAN × 2 ch. MB90344C ** - 8 ch. 8 ch.	110
- 8 ch. 8 ch. 8 bit 16 ch. - - 10 bit $\times 24$ ch. - 4 ch. Yes CAN $\times 2$ ch. MB90343C ** - 8 ch. 8 ch. 8 bit 16 ch. - - 10 bit $\times 24$ ch. - 4 ch. - CAN $\times 2$ ch. MB90343C ** - 8 ch. 8 ch. 8 bit 16 ch. - - 10 bit $\times 24$ ch. - 4 ch. - CAN $\times 2$ ch. MB90343C ** - 8 ch. 8 ch. 8 bit 16 ch. - - 10 bit $\times 16$ ch. - 4 ch. Yes CAN $\times 2$ ch. MB90344S ** - 8 ch. 8 ch. 8 bit 16 ch. - - 10 bit $\times 16$ ch. - 4 ch. - CAN $\times 2$ ch. MB90344S ** - 8 ch. 8 ch. 8 bit 16 ch. - - 10 bit $\times 24$ ch. - CAN $\times 2$ ch. MB90344C ** - 8 ch. 8 ch. 8 bit 16 ch. - - 10 bit $\times 24$ ch. - 4 ch. - CAN $\times 2$ ch. MB90344C ** - 8 ch. 8 ch. 8	
- 8 ch. 8 ch. 8 bit 16 ch. - - 10 bit × 24 ch. - 4 ch. - CAN × 2 ch. MB90343CS ** - 8 ch. 8 bit 16 ch. - - 10 bit × 16 ch. - 4 ch. Yes CAN × 2 ch. MB90343CS ** - 8 ch. 8 bit 16 ch. - - 10 bit × 16 ch. - 4 ch. Yes CAN × 2 ch. MB903445 ** - 8 ch. 8 ch. 8 bit 16 ch. - - 4 ch. - CAN × 2 ch. MB90344S ** - 8 ch. 8 ch. 8 bit 16 ch. - - 4 ch. - CAN × 2 ch. MB90344C ** - 8 ch. 8 ch. 8 bit 16 ch. - - 4 ch. Yes CAN × 2 ch. MB90344C ** - 8 ch. 8 bit 16 ch. - - 10 bit × 24 ch. - 4 ch. Yes CAN × 2 ch. MB90344C ** - 8 ch. 8 bit 16 ch. - - 10 bit × 24 ch. - CAN × 2 ch. MB90344C ** - 8 ch.	
- 8 ch. 8 ch. 8 bit 16 ch. - - 10 bit × 16 ch. - 4 ch. Yes CAN × 2 ch. MB90344 ** - 8 ch. 8 ch. 8 bit 16 ch. - - 10 bit × 16 ch. - 4 ch. Yes CAN × 2 ch. MB90344 ** - 8 ch. 8 ch. 8 bit 16 ch. - - 10 bit × 16 ch. - 4 ch. - CAN × 2 ch. MB90344S ** - 8 ch. 8 ch. 8 bit 16 ch. - - 10 bit × 24 ch. - 4 ch. Yes CAN × 2 ch. MB90344C ** - 8 ch. 8 ch. 8 bit 16 ch. - - 10 bit × 24 ch. - 4 ch. Yes CAN × 2 ch. MB90344C ** - 8 ch. 8 bit 16 ch. - - 10 bit × 24 ch. - 4 ch. Yes CAN × 2 ch. MB90344CS **	
- 8 ch. 8 ch. 8 bit 16 ch. - - 10 bit × 16 ch. - 4 ch. - CAN × 2 ch. MB90344S ** - 8 ch. 8 ch. 8 bit 16 ch. - - 10 bit × 24 ch. - 4 ch. Yes CAN × 2 ch. MB90344C ** - 8 ch. 8 bit 16 ch. - - 10 bit × 24 ch. - 4 ch. Yes CAN × 2 ch. MB90344C ** - 8 ch. 8 bit 16 ch. - - 10 bit × 24 ch. - 4 ch. - CAN × 2 ch. MB90344CS **	
- 8 ch. 8 bit 16 ch. - - 10 bit \times 24 ch. - 4 ch. Yes CAN \times 2 ch. MB90344C ** - 8 ch. 8 bit 16 ch. - - 10 bit \times 24 ch. - 4 ch. Yes CAN \times 2 ch. MB90344C ** - 8 ch. 8 bit 16 ch. - - 10 bit \times 24 ch. - 4 ch. - CAN \times 2 ch. MB90344CS **	
- 8 ch. 8 bit 16 ch. - - 10 bit × 24 ch. - 4 ch. - CAN × 2 ch. MB90344CS **	
8 bit 9	
$- 8 \text{ ch.} 8 \text{ ch.} 8 \text{ ch.} 6 \text{ bh} 10 \text{ bit} \times 16 \text{ ch.} - 4 \text{ ch.} Yes CAN \times 2 \text{ ch.} MB90F344 **$	
- 8 ch. 8 bit 16 ch. - - 10 bit × 16 ch. - 4 ch. - CAN × 2 ch. MB90F344S **	
- 8 ch. 8 bit 16 ch. - - 10 bit × 24 ch. - 4 ch. Yes CAN × 2 ch. MB90F344C **	
- 8 ch. 8 bit 16 ch. - - 10 bit × 24 ch. - 4 ch. - CAN × 2 ch. MB90F344CS **	

Standard Features : Power-on Reset, Standby Mode, Watchdog Timer Reset, PLL Clock Multiplier (or Clock Gear)

(Continued)

F ² MC-16L	x	ROM (KB)	RAM (KB)	Instruction Cycle (ns)	I/O Port	Package	Operating Voltage (V)	Operating temperature range	Ext. Interrupts	Clock	I²C	UART	8-bit serial	LCD controller / driver
	MB90346 *	64	15.7	42.0	80	QFP-100P LQFP-100P	+3.5 to +5.5	-40 to +105	16	2	-	4 ch.	-	-
	MB90346S *	64	15.7	42.0	82	QFP-100P LQFP-100P	+3.5 to +5.5	-40 to +105	16	1	-	4 ch.	-	-
	MB90346C *	64	15.7	42.0	80	QFP-100P LQFP-100P	+3.5 to +5.5	-40 to +105	16	2	2 ch.	4 ch.	-	-
	MB90346CS *	64	15.7	42.0	82	QFP-100P LQFP-100P	+3.5 to +5.5	-40 to +105	16	1	2 ch.	4 ch.	-	-
	MB90347 *	128	6	42.0	80	QFP-100P LQFP-100P	+3.5 to +5.5	-40 to +105	16	2	-	4 ch.	-	-
	MB90347S *	128	6	42.0	82	QFP-100P LQFP-100P	+3.5 to +5.5	-40 to +105	16	1	-	4 ch.	-	-
	MB90347C *	128	6	42.0	80	QFP-100P LQFP-100P	+3.5 to +5.5	-40 to +105	16	2	2 ch.	4 ch.	-	-
	MB90347CS *	128	6	42.0	82	QFP-100P LQFP-100P	+3.5 to +5.5	-40 to +105	16	1	2 ch.	4 ch.	-	-
	MB90F347 *	128	6	42.0	80	QFP-100P LQFP-100P	+3.5 to +5.5	-40 to +105	16	2	-	4 ch.	-	-
345/S	MB90F347S *	128	6	42.0	82	QFP-100P LQFP-100P	+3.5 to +5.5	-40 to +105	16	1	-	4 ch.	-	-
series	MB90F347C *	128	6	42.0	80	QFP-100P LQFP-100P	+3.5 to +5.5	-40 to +105	16	2	2 ch.	4 ch.	-	-
	MB90F347CS *	128	6	42.0	82	QFP-100P LQFP-100P	+3.5 to +5.5	-40 to +105	16	1	2 ch.	4 ch.	-	-
	MB90348 **	128	15.7	42.0	80	QFP-100P LQFP-100P	+3.5 to +5.5	-40 to +105	16	2	-	4 ch.	-	-
	MB90348S **	128	15.7	42.0	82	QFP-100P LQFP-100P	+3.5 to +5.5	-40 to +105	16	1	-	4 ch.	-	-
	MB90348C **	128	15.7	42.0	80	QFP-100P LQFP-100P	+3.5 to +5.5	-40 to +105	16	2	2 ch.	4 ch.	-	-
	MB90348CS **	128	15.7	42.0	82	QFP-100P LQFP-100P	+3.5 to +5.5	-40 to +105	16	1	2 ch.	4 ch.	-	-
	MB90349 **	256	15.7	42.0	80	QFP-100P LQFP-100P	+3.5 to +5.5	-40 to +105	16	2	-	4 ch.	-	-
	MB90349S **	256	15.7	42.0	82	QFP-100P LQFP-100P	+3.5 to +5.5	-40 to +105	16	1	-	4 ch.	-	-
	MB90349C **	256	15.7	42.0	80	QFP-100P LQFP-100P	+3.5 to +5.5	-40 to +105	16	2	2 ch.	4 ch.	-	-
	MB90349CS **	256	15.7	42.0	82	QFP-100P LQFP-100P	+3.5 to +5.5	-40 to +105	16	1	2 ch.	4 ch.	-	-
370	MB90372	64	6	62.5	120	LQFP-144P	+3.0 to +3.6	-40 to +85	4	2	2 ch.	3 ch.	-	9seg× 4com
series	MB90F372	64	6	62.5	120	LQFP-144P	+3.0 to +3.6	-40 to +85	4	2	2 ch.	3 ch.	-	-
	MB90387	64	2	62.5	34	LQFP-48P	+3.5 to +5.5	-40 to +85	4	2	-	1 ch.	-	-
385	MB90387S	64	2	62.5	36	LQFP-48P	+3.5 to +5.5	-40 to +85	4	1	-	1 ch.	-	-
series	MB90F387	64	2	62.5	34	LQFP-48P	+3.5 to +5.5	-40 to +85	4	2	-	1 ch.	-	-
	MB90F387S	64	2	62.5	36	LQFP-48P	+3.5 to +5.5	-40 to +85	4	1	-	1 ch.	-	-
390 series	MB90F394H *	384	10K	50	96	LQFP-120P	+3.5 to +5.5	-40 to +85	8	1	-	3 ch.	1 ch.	-
	MB90M407	96	4	59.5	26	QFP-100P	+3.0 to +3.6	-40 to +85	4	1	1 ch.	2 ch.	2 ch.	-
M405 series	MB90M408	128	4	59.5	26	QFP-100P	+3.0 to +3.6	-40 to +85	4	1	1 ch.	2 ch.	2 ch.	-
	MB90MF408	128	4	59.5	26	QFP-100P	+3.0 to +3.6	-40 to +85	4	1	1 ch.	2 ch.	2 ch.	-

* : Under development

Up/down counter	Output Compare	Input Capture	8/16 bit PPG	PWM Timer	PWC Timer	ADC	8-bit Timer	16-bit Timer	Clock Prescaler	Special Features	F²MC-16LX	Page
-	8 ch.	8 ch.	8 bit 16 ch.	-	-	10 bit \times 16 ch.	-	4 ch.	Yes	$CAN \times 1$ ch.	MB90346 *	
-	8 ch.	8 ch.	8 bit 16 ch.	-	-	10 bit $ imes$ 16 ch.	-	4 ch.	-	$CAN \times 1$ ch.	MB90346S *	ĺ
-	8 ch.	8 ch.	8 bit 16 ch.	-	-	10 bit $ imes$ 24 ch.	-	4 ch.	Yes	$CAN \times 1$ ch.	MB90346C *	ĺ
-	8 ch.	8 ch.	8 bit 16 ch.	-	-	10 bit $ imes$ 24 ch.	-	4 ch.	-	$CAN \times 1$ ch.	MB90346CS *	
-	8 ch.	8 ch.	8 bit 16 ch.	-	-	10 bit $ imes$ 16 ch.	-	4 ch.	Yes	$CAN \times 1$ ch.	MB90347 *	
-	8 ch.	8 ch.	8 bit 16 ch.	-	-	10 bit $ imes$ 16 ch.	-	4 ch.	-	$CAN \times 1$ ch.	MB90347S *	Ì
-	8 ch.	8 ch.	8 bit 16 ch.	-	-	10 bit $ imes$ 24 ch.	-	4 ch.	Yes	$CAN \times 1$ ch.	MB90347C *	
-	8 ch.	8 ch.	8 bit 16 ch.	-	-	10 bit $ imes$ 24 ch.	-	4 ch.	-	$CAN \times 1$ ch.	MB90347CS *	Ì
-	8 ch.	8 ch.	8 bit 16 ch.	-	-	10 bit $ imes$ 16 ch.	-	4 ch.	Yes	$CAN \times 1$ ch.	MB90F347 *	Ì
-	8 ch.	8 ch.	8 bit 16 ch.	-	-	10 bit $ imes$ 16 ch.	-	4 ch.	-	$CAN \times 1$ ch.	MB90F347S *	110
-	8 ch.	8 ch.	8 bit 16 ch.	-	-	10 bit $ imes$ 24 ch.	-	4 ch.	Yes	$CAN \times 1$ ch.	MB90F347C *	110
-	8 ch.	8 ch.	8 bit 16 ch.	-	-	10 bit $ imes$ 24 ch.	-	4 ch.	-	$CAN \times 1$ ch.	MB90F347CS *	ĺ
-	8 ch.	8 ch.	8 bit 16 ch.	-	i -	10 bit $ imes$ 16 ch.	-	4 ch.	Yes	$CAN \times 1$ ch.	MB90348 **	ĺ
-	8 ch.	8 ch.	8 bit 16 ch.	-	-	10 bit $ imes$ 16 ch.	-	4 ch.	-	$CAN \times 1$ ch.	MB90348S **	ĺ
-	8 ch.	8 ch.	8 bit 16 ch.	-	i -	10 bit $ imes$ 24 ch.	-	4 ch.	Yes	$CAN \times 1$ ch.	MB90348C **	
-	8 ch.	8 ch.	8 bit 16 ch.	-	i -	10 bit $ imes$ 24 ch.	-	4 ch.	-	$CAN \times 1$ ch.	MB90348CS **	
-	8 ch.	8 ch.	8 bit 16 ch.	-	-	10 bit $ imes$ 16 ch.	-	4 ch.	Yes	$CAN \times 1$ ch.	MB90349 **	
-	8 ch.	8 ch.	8 bit 16 ch.	-	i -	10 bit $ imes$ 16 ch.	-	4 ch.	-	$CAN \times 1$ ch.	MB90349S **	
-	8 ch.	8 ch.	8 bit 16 ch.	-	-	10 bit $ imes$ 24 ch.	-	4 ch.	Yes	$CAN \times 1$ ch.	MB90349C **	
-	8 ch.	8 ch.	8 bit 16 ch.	-	-	10 bit $ imes$ 24 ch.	-	4 ch.	-	$CAN \times 1$ ch.	MB90349CS **	
-	-	-	16 bit 3 ch.	-	-	10 bit \times 8 ch.		4 ch.	Yes		MB90372	120
-	-	-	16 bit 3 ch.	-	-	10 bit \times 8 ch.		4 ch.	Yes		MB90F372	120
-	-	4 ch.	8 bit 4 ch.	-	-	10 bit \times 8 ch.	-	2 ch.	Yes	CAN	MB90387	
-	-	4 ch.	8 bit 4 ch.	-	-	10 bit \times 8 ch.	-	2 ch.	-	CAN	MB90387S	108
-	-	4 ch.	8 bit 4 ch.	-	-	10 bit \times 8 ch.	-	2 ch.	Yes	CAN	MB90F387	100
-	-	4 ch.	8 bit 4 ch.	-	-	10 bit \times 8 ch.	-	2 ch.	-	CAN	MB90F387S	
-	8 ch.	6 ch.	8 bit 12 ch.	-	-	10 bit \times 8 ch.	-	2 ch.	Yes	CAN	MB90F394H *	118
-	1 ch.	2 ch.	-	-	-	10 bit $ imes$ 16 ch.	-	3 ch.	-	FL Controller	MB90M407	
-	1 ch.	2 ch.	-	-	-	10 bit $ imes$ 16 ch.	-	3 ch.	-	FL Controller	MB90M408	124
-	1 ch.	2 ch.	-	-	-	10 bit $ imes$ 16 ch.	-	3 ch.	-	FL Controller	MB90MF408	

(Continued)

F ² MC-16L	x	ROM (KB)	RAM (KB)	Instruction Cycle (ns)	I/O Port	Package	Operating Voltage (V)	Operating temperature range	Ext. Interrupts	Clock	I²C	UART	8-bit serial	LCD controller / driver
	MB90423GA	128	6	62.5	58	QFP-100P LQFP-100P	+4.5 to +5.5	-40 to +85	8	1	-	2 ch.	-	24seg × 4com
	MB90423GB	641 28	6	62.5	58	QFP-100P LQFP-100P	+4.5 to +5.5	-40 to +85	8	2	-	2 ch.	-	24seg × 4com
420G/GA	MB90423GC	128	6	62.5	58	QFP-100P LQFP-100P	+4.5 to +5.5	-40 to +85	8	2	-	2 ch.	-	24seg × 4com
series	MB90F423GA	128	6	62.5	58	QFP-100P LQFP-100P	+4.5 to +5.5	-40 to +85	8	1	-	2 ch.	-	24seg × 4com
	MB90F423GB	128	6	62.5	58	QFP-100P LQFP-100P	+4.5 to +5.5	-40 to +85	8	2	-	2 ch.	-	24seg × 4com
	MB90F423GC	128	6	62.5	58	QFP-100P LQFP-100P	+4.5 to +5.5	-40 to +85	8	2	-	2 ch.	-	24seg × 4com
	MB90427GA	64	4	62.5	58	QFP-100P LQFP-100P	+4.5 to +5.5	-40 to +85	8	1	-	2 ch.	-	24seg × 4com
	MB90427GB	64	4	62.5	58	QFP-100P LQFP-100P	+4.5 to +5.5	-40 to +85	8	2	-	2 ch.	-	24seg × 4com
	MB90427GC	64	4	62.5	58	QFP-100P LQFP-100P	+4.5 to +5.5	-40 to +85	8	2	-	2 ch.	-	24seg × 4com
	MB90428GA	128	6	62.5	58	QFP-100P LQFP-100P	+4.5 to +5.5	-40 to +85	8	1	-	2 ch.	-	24seg × 4com
420G/GA series	MB90428GB	128	6	62.5	58	QFP-100P LQFP-100P	+4.5 to +5.5	-40 to +85	8	2	-	2 ch.	-	24seg × 4com
361163	MB90428GC	128	6	62.5	58	QFP-100P LQFP-100P	+4.5 to +5.5	-40 to +85	8	2	-	2 ch.	-	24seg × 4com
	MB90F428GA	128	6	62.5	58	QFP-100P LQFP-100P	+4.5 to +5.5	-40 to +85	8	1	-	2 ch.	-	24seg × 4com
	MB90F428GB	128	6	62.5	58	QFP-100P LQFP-100P	+4.5 to +5.5	-40 to +85	8	2	-	2 ch.	-	24seg × 4com
	MB90F428GC	128	6	62.5	58	QFP-100P LQFP-100P	+4.5 to +5.5	-40 to +85	8	2	-	2 ch.	-	24seg × 4com
	MB90437L	64	2	62.5	80	QFP-100P LQFP-100P	+3.5 to +5.5	-40 to +85	8	2	-	2 ch.	1 ch.	-
	MB90437LS	64	2	62.5	80	QFP-100P LQFP-100P	+3.5 to +5.5	-40 to +85	8	1	-	2 ch.	1 ch.	-
	MB90438L	128	4	62.5	80	QFP-100P LQFP-100P	+3.5 to +5.5	-40 to +85	8	2	-	2 ch.	1 ch.	-
	MB90438LS	128	4	62.5	80	QFP-100P LQFP-100P	+3.5 to +5.5	-40 to +85	8	1	-	2 ch.	1 ch.	-
435	MB90439	256	6	62.5	80	QFP-100P LQFP-100P	+4.5 to +5.5	-40 to +85	8	2	-	2 ch.	1 ch.	-
series	MB90439S	256	6	62.5	80	QFP-100P LQFP-100P	+4.5 to +5.5	-40 to +85	8	1	-	2 ch.	1 ch.	-
	MB90F438L	128	4	62.5	80	QFP-100P LQFP-100P	+3.5 to +5.5	-40 to +85	8	2	-	2 ch.	1 ch.	-
	MB90F438LS	128	4	62.5	80	QFP-100P LQFP-100P	+3.5 to +5.5	-40 to +85	8	1	-	2 ch.	1 ch.	-
	MB90F439	256	6	62.5	80	QFP-100P LQFP-100P	+4.5 to +5.5	-40 to +85	8	2	-	2 ch.	1 ch.	-
	MB90F439S	256	6	62.5	80	QFP-100P LQFP-100P	+4.5 to +5.5	-40 to +85	8	1	-	2 ch.	1 ch.	-
440G	MB90443G *	128	6	62.5	81	QFP-100P LQFP-100P	+4.5 to +5.5	-40 to +105	8	2	-	2 ch.	1 ch.	-
series	MB90F443G	128	6	62.5	81	QFP-100P LQFP-100P	+4.5 to +5.5	-40 to +105	8	2	-	2 ch.	1 ch.	-

* : Under development

Up/down counter	Output Compare	Input Capture	8/16 bit PPG	PWM Timer	PWC Timer	ADC	8-bit Timer	16-bit Timer	Clock Prescaler	Special Features	F²MC-16LX	Page
-	-	4 ch.	16 bit 3 ch.	-	-	10 bit \times 8 ch.	-	2 ch.	Yes	CAN	MB90423GA	
-	-	4 ch.	16 bit 3 ch.	-	-	10 bit \times 8 ch.	-	2 ch.	Yes	CAN	MB90423GB	
-	-	4 ch.	16 bit 3 ch.	-	-	10 bit \times 8 ch.	-	2 ch.	Yes	CAN	MB90423GC	110
-	-	4 ch.	16 bit 3 ch.	-	-	10 bit \times 8 ch.	-	2 ch.	Yes	CAN	MB90F423GA	
-	-	4 ch.	16 bit 3 ch.	-	-	10 bit \times 8 ch.	-	2 ch.	Yes	CAN	MB90F423GB	ĺ
-	-	4 ch.	16 bit 3 ch.	-	-	10 bit \times 8 ch.	-	2 ch.	Yes	CAN	MB90F423GC	
-	-	4 ch.	16 bit 3 ch.	-	-	10 bit \times 8 ch.	-	2 ch.	Yes	CAN	MB90427GA	
-	-	4 ch.	16 bit 3 ch.	-	-	10 bit \times 8 ch.	-	2 ch.	Yes	CAN	MB90427GB	
-	-	4 ch.	16 bit 3 ch.	-	-	10 bit \times 8 ch.	-	2 ch.	Yes	CAN	MB90427GC	
-	-	4 ch.	16 bit 3 ch.	-	-	10 bit \times 8 ch.	-	2 ch.	Yes	CAN	MB90428GA	
-	-	4 ch.	16 bit 3 ch.	-	-	10 bit \times 8 ch.	-	2 ch.	Yes	CAN	MB90428GB	110
-	-	4 ch.	16 bit 3 ch.	-	-	10 bit \times 8 ch.	-	2 ch.	Yes	CAN	MB90428GC	
-	-	4 ch.	16 bit 3 ch.	-	-	10 bit \times 8 ch.	-	2 ch.	Yes	CAN	MB90F428GA	ĺ
-	-	4 ch.	16 bit 3 ch.	-	-	10 bit \times 8 ch.	-	2 ch.	Yes	CAN	MB90F428GB	ĺ
-	-	4 ch.	16 bit 3 ch.	-	-	10 bit \times 8 ch.	-	2 ch.	Yes	CAN	MB90F428GC	ĺ
-	4 ch.	8 ch.	8/16 bit 4 ch.	-	-	10 bit \times 8 ch.	-	2 ch.			MB90437L	
-	4 ch.	8 ch.	8/16 bit 4 ch.	-	-	10 bit \times 8 ch.	-	2 ch.			MB90437LS	ĺ
-	4 ch.	8 ch.	8/16 bit 4 ch.	-	-	10 bit \times 8 ch.	-	2 ch.			MB90438L	ĺ
-	4 ch.	8 ch.	8/16 bit 4 ch.	-	-	10 bit \times 8 ch.	-	2 ch.			MB90438LS	ĺ
-	4 ch.	8 ch.	8/16 bit 4 ch.	-	-	10 bit \times 8 ch.	-	2 ch.			MB90439	102
-	4 ch.	8 ch.	8/16 bit 4 ch.	-	-	10 bit \times 8 ch.	-	2 ch.			MB90439S	102
-	4 ch.	8 ch.	8/16 bit 4 ch.	-	-	10 bit \times 8 ch.	-	2 ch.			MB90F438L	
-	4 ch.	8 ch.	8/16 bit 4 ch.	-	-	10 bit \times 8 ch.	-	2 ch.			MB90F438LS	
-	4 ch.	8 ch.	8/16 bit 4 ch.	-	-	10 bit \times 8 ch.	-	2 ch.			MB90F439	
-	4 ch.	8 ch.	8/16 bit 4 ch.	-	-	10 bit \times 8 ch.	-	2 ch.			MB90F439S	
-	4 ch.	8 ch.	8/16 bit 4 ch.	-	-	10 bit \times 8 ch.	-	2 ch.	Yes	CAN	MB90443G *	112
-	4 ch.	8 ch.	8/16 bit 4 ch.	-	-	10 bit \times 8 ch.	-	2 ch.	Yes	CAN	MB90F443G	112

303

F²MC-16L	x	ROM (KB)	RAM (KB)	Instruction Cycle (ns)	I/O Port	Package	Operating Voltage (V)	Operating temperature range	Ext. Interrupts	Clock	I²C	UART	8-bit serial	LCD controller / driver
	MB90455	24	2	62.5	34	LQFP-48P	+3.5 to +5.5	-40 to +85	4	2	-	1 ch.	-	-
	MB90455S	24	2	62.5	36	LQFP-48P	+3.5 to +5.5	-40 to +85	4	1	-	1 ch.	-	-
	MB90456	32	2	62.5	34	LQFP-48P	+3.5 to +5.5	-40 to +85	4	2	-	1 ch.	-	-
	MB90456S	32	2	62.5	36	LQFP-48P	+3.5 to +5.5	-40 to +85	4	1	-	1 ch.	-	-
	MB90457	64	2	62.5	34	LQFP-48P	+3.5 to +5.5	-40 to +85	4	2	-	1 ch.	-	-
455	MB90457S	64	2	62.5	36	LQFP-48P	+3.5 to +5.5	-40 to +85	4	1	-	1 ch.	-	-
series	MB90F455	24	2	62.5	34	LQFP-48P	+3.5 to +5.5	-40 to +85	4	2	-	1 ch.	-	-
	MB90F455S	24	2	62.5	36	LQFP-48P	+3.5 to +5.5	-40 to +85	4	1	-	1 ch.	-	-
	MB90F456	32	2	62.5	34	LQFP-48P	+3.5 to +5.5	-40 to +85	4	2	-	1 ch.	-	-
	MB90F456S	32	2	62.5	36	LQFP-48P	+3.5 to +5.5	-40 to +85	4	1	-	1 ch.	-	-
	MB90F457	64	2	62.5	34	LQFP-48P	+3.5 to +5.5	-40 to +85	4	2	-	1 ch.	-	-
	MB90F457S	64	2	62.5	36	LQFP-48P	+3.5 to +5.5	-40 to +85	4	1	-	1 ch.	-	-
460	MB90462	64	2	62.5	51	QFP-64P LQFP-64P SH-DIP-64P	+4.5 to +5.5	-40 to +85	8	1	-	2 ch.	-	-
series	MB90F462	64	2	62.5	51	QFP-64P LQFP-64P SH-DIP-64P	+4.5 to +5.5	-40 to +85	8	1	-	2 ch.	-	-
	MB90473	128	10	50	84	QFP-100P LQFP-100P	+1.8 to +3.6	-40 to +85	8	2	1 ch.	1 ch.	2 ch.	-
	MB90474	256	16	50	84	QFP-100P LQFP-100P	+1.8 to +3.6	-40 to +85	8	2	1 ch.	1 ch.	2 ch.	-
470	MB90477	256	8	50	84	QFP-100P LQFP-100P	+1.8 to +3.6	-40 to +85	8	2	1 ch.	1 ch.	2 ch.	-
series	MB90478	256	8	50	84	QFP-100P LQFP-100P	+1.8 to +3.6	-40 to +85	8	2	-	1 ch.	2 ch.	-
	MB90F474H	256	16	50	84	QFP-100P LQFP-100P	+3.0 to +3.6	-40 to +85	8	2	1 ch.	1 ch.	2 ch.	-
	MB90F474L	256	16	50	84	QFP-100P LQFP-100P	+2.4 to +3.6	-40 to +85	8	2	1 ch.	1 ch.	2 ch.	-
480	MB90F481	192	4	40	84	QFP-100P LQFP-100P	+2.7 to +3.6	-40 to +85	8	2	-	1 ch.	2 ch.	-
series	MB90F482	256	6	40	84	QFP-100P LQFP-100P	+2.7 to +3.6	-40 to +85	8	2	-	1 ch.	2 ch.	-
	MB90497G	64	4	62.5	49	QFP-64P LQFP-64P	+4.5 to +5.5	-40 to +85	8	2	-	2 ch.	-	-
495 series	MB90F497G	64	4	62.5	49	QFP-64P LQFP-64P	+4.5 to +5.5	-40 to +85	8	2	-	2 ch.	-	-
	MB90F498G	128	4	62.5	49	QFP-64P LQFP-64P	+4.5 to +5.5	-40 to +85	8	2	-	2 ch.	-	-
5005	MB90522B	64	4	62.5	85	QFP-120P	+3.0 to +5.5	-40 to +85	8	2	-	1 ch.	2 ch.	32seg× 4com
520B series	MB90523B	128	4	62.5	85	QFP-120P LQFP-120P	+3.0 to +5.5	-40 to +85	8	2	-	1 ch.	2 ch.	32seg × 4com
	MB90F523B	128	4	62.5	85	LQFP-120P	+3.0 to +5.5	-40 to +85	8	2	-	1 ch.	2 ch.	32seg × 4com

Up/down counter	Output Compare	Input Capture	8/16 bit PPG	PWM Timer	PWC Timer	ADC	8-bit Timer	16-bit Timer	Clock Prescaler	Special Features	F²MC-16LX	Page
-	-	4 ch.	8 bit 4 ch.	-	-	10 bit \times 8 ch.	-	2 ch.			MB90455	
-	-	4 ch.	8 bit 4 ch.	-	-	10 bit \times 8 ch.	-	2 ch.			MB90455S	
-	-	4 ch.	8 bit 4 ch.	-	-	10 bit \times 8 ch.	-	2 ch.			MB90456	
-	-	4 ch.	8 bit 4 ch.	-	-	10 bit \times 8 ch.	-	2 ch.			MB90456S	
-	-	4 ch.	8 bit 4 ch.	-	-	10 bit \times 8 ch.	-	2 ch.			MB90457	
-	-	4 ch.	8 bit 4 ch.	-	-	10 bit \times 8 ch.	-	2 ch.			MB90457S	96
-	-	4 ch.	8 bit 4 ch.	-	-	10 bit \times 8 ch.	-	2 ch.			MB90F455	
-	-	4 ch.	8 bit 4 ch.	-	-	10 bit \times 8 ch.	-	2 ch.			MB90F455S	
-	-	4 ch.	8 bit 4 ch.	-	-	10 bit \times 8 ch.	-	2 ch.			MB90F456	
-	-	4 ch.	8 bit 4 ch.	-	-	10 bit \times 8 ch.	-	2 ch.			MB90F456S	
-	-	4 ch.	8 bit 4 ch.	-	-	10 bit \times 8 ch.	-	2 ch.			MB90F457	
-	-	4 ch.	8 bit 4 ch.	-	-	10 bit \times 8 ch.	-	2 ch.			MB90F457S	
-	6 ch.	4 ch.	16 bit 3 ch.	-	2 ch.	10 bit $ imes$ 8 ch.	-	2 ch.	-	Wave Generator	MB90462	98
-	6 ch.	4 ch.	16 bit 3 ch.	-	2 ch.	10 bit \times 8 ch.	-	2 ch.	-	Wave Generator	MB90F462	
Yes	6 ch.	2 ch.	3 ch.	-	3 ch.	10 bit \times 8 ch.	-	1 ch.	Yes		MB90473	
Yes	6 ch.	2 ch.	3 ch.	-	3 ch.	10 bit \times 8 ch.	-	1 ch.	Yes		MB90474	
Yes	6 ch.	2 ch.	3 ch.	-	3 ch.	10 bit \times 8 ch.	-	1 ch.	Yes		MB90477	104
Yes	6 ch.	2 ch.	3 ch.	-	3 ch.	10 bit \times 8 ch.	-	1 ch.	Yes		MB90478	104
Yes	6 ch.	2 ch.	3 ch.	-	3 ch.	10 bit \times 8 ch.	-	1 ch.	Yes		MB90F474H	
Yes	6 ch.	2 ch.	3 ch.	-	3 ch.	10 bit \times 8 ch.	-	1 ch.	Yes		MB90F474L	
Yes	6 ch.	2 ch.	3 ch.	-	-	10 bit \times 8 ch.	-	1 ch.	Yes	CAN	MB90F481	106
Yes	6 ch.	2 ch.	3 ch.	-	-	10 bit \times 8 ch.	-	1 ch.	Yes	CAN	MB90F482	100
-	-	4 ch.	1 ch.	-	-	10 bit \times 8 ch.	-	2 ch.	Yes	CAN	MB90497G	
-	-	4 ch.	1 ch.	-	-	10 bit \times 8 ch.	-	2 ch.	Yes	CAN	MB90F497G	108
-	-	4 ch.	1 ch.	-	-	10 bit \times 8 ch.	-	2 ch.	Yes	CAN	MB90F498G	
Yes	8 ch.	2 ch.	1 ch.	-	-	10 bit \times 8 ch.	-	2 ch.	Yes		MB90522B	
Yes	8 ch.	2 ch.	1 ch.	-	-	10 bit \times 8 ch.	-	2 ch.	Yes	DAC: 8 bit × 2ch., Clock Timer	MB90523B	122
Yes	8 ch.	2 ch.	1 ch.	-	-	10 bit $ imes$ 8 ch.	-	2 ch.	Yes	DAC: 8 bit \times 2 ch., Clock Timer	MB90F523B	

(Continued)

(Continued)

F ² MC-16L	x	ROM (KB)	RAM (KB)	Instruction Cycle (ns)	I/O Port	Package	Operating Voltage (V)	Operating temperature range	Ext. Interrupts	Clock	I²C	UART	8-bit serial	LCD controller / driver
	MB90543G *	128	6	62.5	81	QFP-100P LQFP-100P	+3.5 to +5.5	-40 to +85	8	2	-	2 ch.	1 ch.	-
540G/GS	MB90543GS *	128	6	62.5	81	QFP-100P LQFP-100P	+3.5 to +5.5	-40 to +85	8	1	-	2 ch.	1 ch.	-
series	MB90F543G	128	6	62.5	81	QFP-100P LQFP-100P	+4.5 to +5.5	-40 to +85	8	2	-	2 ch.	1 ch.	-
	MB90F543GS	128	6	62.5	81	QFP-100P LQFP-100P	+4.5 to +5.5	-40 to +85	8	1	-	2 ch.	1 ch.	-
	MB90F546G	256	8	62.5	81	QFP-100P LQFP-100P	+4.5 to +5.5	-40 to +85	8	2	-	2 ch.	1 ch.	-
	MB90F546GS	256	8	62.5	81	QFP-100P LQFP-100P	+4.5 to +5.5	-40 to +85	8	1	-	2 ch.	1 ch.	-
	MB90547G	64	2	62.5	81	QFP-100P LQFP-100P	+3.5 to +5.5	-40 to +85	8	2	-	2 ch.	1 ch.	-
	MB90547GS	64	2	62.5	81	QFP-100P LQFP-100P	+3.5 to +5.5	-40 to +85	8	1	-	2 ch.	1 ch.	-
	MB90548G	128	4	62.5	81	QFP-100P LQFP-100P	+3.5 to +5.5	-40 to +85	8	2	-	2 ch.	1 ch.	-
	MB90548GS	128	4	62.5	81	QFP-100P LQFP-100P	+3.5 to +5.5	-40 to +85	8	1	-	2 ch.	1 ch.	-
545G	MB90F548G	128	4	62.5	81	QFP-100P LQFP-100P	+4.5 to +5.5	-40 to +85	8	2	-	2 ch.	1 ch.	-
series	MB90F548GL	128	4	62.5	81	QFP-100P LQFP-100P	+3.5 to +5.5	-40 to +85	8	2	-	2 ch.	1 ch.	-
	MB90F548GLS	128	4	62.5	81	QFP-100P LQFP-100P	+3.5 to +5.5	-40 to +85	8	1	-	2 ch.	1 ch.	-
	MB90F548GS	128	4	62.5	81	QFP-100P LQFP-100P	+4.5 to +5.5	-40 to +85	8	1	-	2 ch.	1 ch.	-
	MB90549G	256	6	62.5	81	QFP-100P LQFP-100P	+4.5 to +5.5	-40 to +85	8	2	-	2 ch.	1 ch.	-
	MB90549GS	256	6	62.5	81	QFP-100P LQFP-100P	+4.5 to +5.5	-40 to +85	8	1	-	2 ch.	1 ch.	-
	MB90F549G	256	6	62.5	81	QFP-100P LQFP-100P	+4.5 to +5.5	-40 to +85	8	2	-	2 ch.	1 ch.	-
	MB90F549GS	256	6	62.5	81	QFP-100P LQFP-100P	+4.5 to +5.5	-40 to +85	8	1	-	2 ch.	1 ch.	-
	MB90552B	64	2	62.5	83	QFP-100P, LQFP-100P	+3.5 to +5.5	-40 to +85	8	1	2 ch.	1 ch.	2 ch.	-
550A/B	MB90553B	128	4	62.5	83	QFP-100P, LQFP-100P	+3.5 to +5.5	-40 to +85	8	1	2 ch.	1 ch.	2 ch.	-
series	MB90P553A	128	4	62.5	83	QFP-100P, LQFP-100P	+4.5 to +5.5	-40 to +85	8	1	2 ch.	1 ch.	2 ch.	-
	MB90F553A	128	4	62.5	83	QFP-100P, LQFP-100P	+4.5 to +5.5	-40 to +85	8	1	2 ch.	1 ch.	2 ch.	-
	MB90561A	32	1	62.5	51	QFP-64P, LQFP-64P, SH-DIP-64P	+3.0 to +5.5	-40 to +85	8	1	-	2 ch.	-	-
560 series	MB90562A	64	2	62.5	51	QFP-64P, LQFP-64P, SH-DIP-64P	+3.0 to +5.5	-40 to +85	8	1	-	2 ch.	-	-
	MB90F562B	64	2	62.5	51	QFP-64P, LQFP-64P, SH-DIP-64P	+4.5 to +5.5	-40 to +85	8	1	-	2 ch.	-	-
	MB90567	96	4	62.5	51	QFP-64P, LQFP-64P	+2.7 to +3.6	-40 to +85	8	1	-	2 ch.	-	-
565 series	MB90568	128	4	62.5	51	QFP-64P, LQFP-64P	+2.7 to +3.6	-40 to +85	8	1	-	2 ch.	-	-
	MB90F568	128	4	62.5	51	QFP-64P, LQFP-64P	+2.7 to +3.6	-40 to +85	8	1	-	2 ch.	-	-

Up/down counter	Output Compare	Input Capture	8/16 bit PPG	PWM Timer	PWC Timer	ADC	8-bit Timer	16-bit Timer	Clock Prescaler	Special Features	F ² MC-16LX	Page
-	4 ch.	8 ch.	4 ch.	-	-	10 bit \times 8 ch.	-	2 ch.	Yes	CAN	MB90543G *	
-	4 ch.	8 ch.	4 ch.	-	-	10 bit \times 8 ch.	-	2 ch.	-	CAN	MB90543GS *	
-	4 ch.	8 ch.	4 ch.	-	-	10 bit \times 8 ch.	-	2 ch.	Yes	CAN	MB90F543G	114
-	4 ch.	8 ch.	4 ch.	-	-	10 bit × 8 ch.	-	2 ch.	-	CAN	MB90F543GS	
-	4 ch.	8 ch.	4 ch.	-	-	10 bit \times 8 ch.	-	2 ch.	Yes	CAN	MB90F546G	
-	4 ch.	8 ch.	4 ch.	-	-	10 bit × 8 ch.	-	2 ch.	-	CAN	MB90F546GS	
-	4 ch.	8 ch.	4 ch.	-	-	10 bit \times 8 ch.	-	2 ch.	Yes	CAN	MB90547G	
-	4 ch.	8 ch.	4 ch.	-	-	10 bit \times 8 ch.	-	2 ch.	-	CAN	MB90547GS	
-	4 ch.	8 ch.	4 ch.	-	-	10 bit \times 8 ch.	-	2 ch.	Yes	CAN	MB90548G	
-	4 ch.	8 ch.	4 ch.	-	-	10 bit \times 8 ch.	-	2 ch.	-	CAN	MB90548GS	
-	4 ch.	8 ch.	4 ch.	-	-	10 bit \times 8 ch.	-	2 ch.	Yes	CAN	MB90F548G	110
-	4 ch.	8 ch.	4 ch.	-	-	10 bit \times 8 ch.	-	2 ch.	Yes	CAN	MB90F548GL	116
-	4 ch.	8 ch.	4 ch.	-	-	10 bit \times 8 ch.	-	2 ch.	-	CAN	MB90F548GLS	
-	4 ch.	8 ch.	4 ch.	-	-	10 bit \times 8 ch.	-	2 ch.	-	CAN	MB90F548GS	ĺ
-	4 ch.	8 ch.	4 ch.	-	-	10 bit \times 8 ch.	-	2 ch.	Yes	CAN	MB90549G	
-	4 ch.	8 ch.	4 ch.	-	-	10 bit \times 8 ch.	-	2 ch.	-	CAN	MB90549GS	ĺ
-	4 ch.	8 ch.	4 ch.	-	-	10 bit \times 8 ch.	-	2 ch.	Yes	CAN	MB90F549G	
-	4 ch.	8 ch.	4 ch.	-	-	10 bit \times 8 ch.	-	2 ch.	-	CAN	MB90F549GS	
-	4 ch.	4 ch.	3 ch.	-	-	10 bit \times 8 ch.	-	2 ch.	-		MB90552B	
-	4 ch.	4 ch.	3 ch.	-	-	10 bit \times 8 ch.	-	2 ch.	-		MB90553B	100
-	4 ch.	4 ch.	3 ch.	-	-	10 bit \times 8 ch.	-	2 ch.	-		MB90P553A	100
-	4 ch.	4 ch.	3 ch.	-	-	10 bit \times 8 ch.	-	2 ch.	-		MB90F553A	
-	6 ch.	4 ch.	3 ch.	-	-	10 bit \times 8 ch.	-	2 ch.	-	Wave Generator	MB90561A	
-	6 ch.	4 ch.	3 ch.	-	-	10 bit × 8 ch.	-	2 ch.	-	Wave Generator	MB90562A	98
-	6 ch.	4 ch.	3 ch.	-	-	10 bit \times 8 ch.	-	2 ch.	-	Wave Generator	MB90F562B	
-	6 ch.	4 ch.	3 ch.	-	-	10 bit \times 8 ch.	-	2 ch.	-		MB90567	
-	6 ch.	4 ch.	3 ch.	-	-	10 bit \times 8 ch.	-	2 ch.	-		MB90568	100
-	6 ch.	4 ch.	3 ch.	-	-	10 bit $ imes$ 8 ch.	-	2 ch.	-		MB90F568	

F ² MC-16L)	x	ROM (KB)	RAM (KB)	Instruction Cycle (ns)	I/O Port	Package	Operating Voltage (V)	Operating temperature range	Ext. Interrupts	Clock	I²C	UART	8-bit serial	LCD controller / driver
	MB90573C	128	6	62.5	97	QFP-120P, LQFP-120P	+3.0 to +5.5	-40 to +85	8	2	1 ch.	2 ch.	3 ch.	-
570/A/C series	MB90574C	256	10	62.5	97	QFP-120P, LQFP-120P	+3.0 to +5.5	-40 to +85	8	2	1 ch.	2 ch.	3 ch.	-
	MB90F574A	256	10	62.5	97	QFP-120P, LQFP-120P	+4.5 to +5.5	-40 to +85	8	2	1 ch.	2 ch.	3 ch.	-
	MB90583C	128	6	62.5	77	QFP-100P, LQFP-100P	+3.0 to +5.5	-40 to +85	8	2	-	5 ch.	-	-
	MB90583CA	128	6	62.5	77	QFP-100P, LQFP-100P	+3.0 to +5.5	-40 to +85	8	1	-	5 ch.	-	-
	MB90F583C	128	6	62.5	77	QFP-100P, LQFP-100P	+4.5 to +5.5	-40 to +85	8	2	-	5 ch.	-	-
580/C/CA	MB90F583CA	128	6	62.5	77	QFP-100P, LQFP-100P	+4.5 to +5.5	-40 to +85	8	1	-	5 ch.	-	-
series	MB90F584C	256	6	62.5	77	QFP-100P, LQFP-100P	+4.5 to +5.5	-40 to +85	8	2	-	5 ch.	-	-
	MB90F584CA	256	6	62.5	77	QFP-100P, LQFP-100P	+4.5 to +5.5	-40 to +85	8	1	-	5 ch.	-	-
	MB90587C	64	4	62.5	77	QFP-100P, LQFP-100P	+3.0 to +5.5	-40 to +85	8	2	-	5 ch.	-	-
	MB90587CA	64	4	62.5	77	QFP-100P, LQFP-100P	+3.0 to +5.5	-40 to +85	8	1	-	5 ch.	-	-
	MB90591G	384	8	62.5	78	QFP-100P	+4.5 to +5.5	-40 to +80	8	1	-	3 ch.	1 ch.	-
	MB90F591G	384	8	62.5	78	QFP-100P	+4.5 to +5.5	-40 to +80	8	1	-	3 ch.	1 ch.	-
590 series	MB90594G	256	6	62.5	78	QFP-100P	+4.5 to +5.5	-40 to +80	8	1	-	3 ch.	1 ch.	-
	MB90F594G	256	6	62.5	78	QFP-100P	+4.5 to +5.5	-40 to +80	8	1	-	3 ch.	1 ch.	-
595	MB90598G	128	4	62.5	78	QFP-100P	+4.5 to +5.5	-40 to +80	8	1	-	2 ch.	1 ch.	-
series	MB90F598G	128	4	62.5	78	QFP-100P	+4.5 to +5.5	-40 to +80	8	1	-	2 ch.	1 ch.	-
	MB90803 *	128	4	40.0	70	QFP-100P	+3.0 to +3.6	-40 to +85	4	1 or 2	1 ch.	2 ch.	2 ch.	48seg× 4com
800 series	MB90804 **	256	4	40.0	70	QFP-100P	+3.0 to +3.6	-40 to +85	4	1 or 2	1 ch.	2 ch.	2 ch.	48seg× 4com
	MB90F804	256	4	40.0	70	QFP-100P	+3.0 to +3.6	-40 to +85	4	1 or 2	1 ch.	2 ch.	2 ch.	48seg × 4com
	MB90867 *	128	6	42.0	80	QFP-100P LQFP-100P	+3.5 to +5.5	-40 to +105	16	2	-	4 ch.	-	-
860	MB90867S *	128	6	42.0	82	QFP-100P LQFP-100P	+3.5 to +5.5	-40 to +105	16	1	-	4 ch.	-	-
series	MB90F867	128	6	42.0	80	QFP-100P LQFP-100P	+3.5 to +5.5	-40 to +105	16	2	-	4 ch.	-	-
	MB90F867S	128	6	42.0	82	QFP-100P LQFP-100P	+3.5 to +5.5	-40 to +105	16	1	-	4 ch.	-	-
890	MB90F897	64	2	62.5	34	LQFP-48P	+3.5 to +5.5	-40 to +105	4	2	-	2 ch.	-	-
series	MB90F897S	64	2	62.5	36	LQFP-48P	+3.5 to +5.5	-40 to +105	4	1	-	2 ch.	-	-

* : Under development ** : Under planning

Up/down counter	Output Compare	Input Capture	8/16 bit PPG	PWM Timer	PWC Timer	ADC	8-bit Timer	16-bit Timer	Clock Prescaler	Special Features	F ² MC-16LX	Page
Yes	4 ch.	2 ch.	1 ch.	-	-	10 bit \times 8 ch.	-	-	Yes	DAC: 8 bit \times 2 ch., Clock Timer	MB90573C	
Yes	4 ch.	2 ch.	1 ch.	-	-	10 bit \times 8 ch.	-	-	Yes	DAC: 8 bit \times 2 ch., Clock Timer	MB90574C	106
Yes	4 ch.	2 ch.	1 ch.	-	-	10 bit $ imes$ 8 ch.	-	-	Yes	DAC: 8 bit \times 2 ch., Clock Timer	MB90F574A	
-	2 ch.	4 ch.	1 ch.	-	1 ch.	10 bit $\times8$ ch.	-	3 ch.	Yes	IE Bus, DAC: 8 bit × 2ch.	MB90583C	
-	2 ch.	4 ch.	1 ch.	-	1 ch.	10 bit \times 8 ch.	-	3 ch.	-	IE Bus, DAC: 8 bit × 2ch.	MB90583CA	
-	2 ch.	4 ch.	1 ch.	-	1 ch.	10 bit \times 8 ch.	-	3 ch.	Yes	IE Bus, DAC: 8 bit × 2ch.	MB90F583C	
-	2 ch.	4 ch.	1 ch.	-	1 ch.	10 bit \times 8 ch.	-	3 ch.	-	IE Bus, DAC: 8 bit × 2ch.	MB90F583CA	104
-	2 ch.	4 ch.	1 ch.	-	1 ch.	10 bit \times 8 ch.	-	3 ch.	Yes	IE Bus, DAC: 8 bit × 2ch.	MB90F584C	104
-	2 ch.	4 ch.	1 ch.	-	1 ch.	10 bit \times 8 ch.	-	3 ch.	-	IE Bus, DAC: 8 bit × 2ch.	MB90F584CA	
-	2 ch.	4 ch.	1 ch.	-	1 ch.	10 bit \times 8 ch.	-	3 ch.	Yes	IE Bus, DAC: 8bit × 2ch.	MB90587C	
-	2 ch.	4 ch.	1 ch.	-	1 ch.	10 bit \times 8 ch.	-	3 ch.	-	IE Bus, DAC: 8bit \times 2ch.	MB90587CA	-
-	6 ch.	6 ch.	6 ch.	-	-	10 bit \times 8 ch.	-	-	-	Stteper Motor Controller 4 ch., CAN 2 ch., Sound Generator	MB90591G	
-	6 ch.	6 ch.	6 ch.	-	-	10 bit \times 8 ch.	-	-	-	Stteper Motor Controller 4 ch., CAN 2 ch., Sound Generator	MB90F591G	
-	6 ch.	6 ch.	6 ch.	-	-	10 bit × 8 ch.	-	-	-	Stteper Motor Controller 4 ch., CAN 2 ch/, Sound Generator, 2 ch. Clock Timer	MB90594G	118
-	6 ch.	6 ch.	6 ch.	-	-	10 bit × 8 ch.	-	-	-	Stteper Motor Controller 4 ch., CAN 2 ch., Sound Generator, 2 ch. Clock Timer	MB90F594G	
-	4 ch.	4 ch.	6 ch.	-	-	10 bit \times 8 ch.	-	-	-	Stteper Motor Controller 4 ch., CAN 1 ch., 2 ch. Clock Timer	MB90598G	
-	4 ch.	4 ch.	6 ch.	-	-	10 bit \times 8 ch.	-	-	-	Stteper Motor Controller 4 ch., CAN 1 ch., 2 ch. Clock Timer	MB90F598G	112
-	2 ch.	2 ch.	2 ch.	-	-	10 bit $ imes$ 12 ch.	-	3 ch.	Yes		MB90803 *	
-	2 ch.	2 ch.	2 ch.	-	-	10 bit $ imes$ 12 ch.	-	3 ch.	Yes		MB90804 **	112
-	2 ch.	2 ch.	2 ch.	-	-	10 bit $ imes$ 12 ch.	-	3 ch.	Yes		MB90F804	
-	8 ch.	8 ch.	16 ch.	-	-	10 bit $ imes$ 24 ch.	-	4 ch.	Yes		MB90867 *	
-	8 ch.	8 ch.	16 ch.	-	-	10 bit \times 24 ch.	-	4 ch.	-		MB90867S *	112
-	8 ch.	8 ch.	16 ch.	-	-	10 bit $ imes$ 24 ch.	-	4 ch.	Yes		MB90F867	
-	8 ch.	8 ch.	16 ch.	-	-	10 bit $ imes$ 24 ch.	-	4 ch.	-		MB90F867S	
-	-	4 ch.	4 ch.	-	-	10 bit \times 8 ch.	-	2 ch.	Yes	CAN	MB90F897	112
-	-	4 ch.	4 ch.	-	-	10 bit \times 8 ch.	-	2 ch.	-	CAN	MB90F897S	

Standard Features : Power-on Reset, Standby Mode, Watchdog Timer Reset, PLL Clock Multiplier (or Clock Gear)

16-bit Proprietary F²MC-16F Family

F ² MC-1	6F	ROM (KB)	RAM (KB)	Instruction Cycle (ns)	I/O Port	Package	Operating Voltage	Operating temperature range	Ext. Interrupts	Clock	12C	UART	8-bit serial	LCD controller / driver
	MB90214	64	3	62.5	65	QFP-80P	+5 ±10%	-40 to +105 (ext bus: -40 to +70)	4	1	-	3 ch.	-	-
210 series	MB90P214B	64	4	62.5	65	QFP-80P	+5 ±10%	-40 to +105 (ext bus: -40 to +70)	4	1	-	3 ch.	-	-
	MB90W214B	64	4	62.5	65	QFP-80C	+5 ± 10 %	-40 to +105 (ext bus: -40 to +70)	4	1	-	3 ch.	-	-
	MB90223	64	3	83.4	102	QFP-120P	+5 ± 10 %	-40 to +105 (ext bus: -40 to +70)	8	1	-	4 ch.	-	-
	MB90224	96	4.5	62.5	102	QFP-120P	+5 ± 10 %	-40 to +105 (ext bus: -40 to +70)	8	1	-	4 ch.	-	-
220	MB90P224A	96	4.5	62.5	102	QFP-120P	+5 ±10%	-40 to +85 (ext bus: -40 to +70)	8	1	-	4 ch.	-	-
series	MB90P224B	96	4.5	62.5	102	QFP-120P	+5 ± 10 %	-40 to +85 (ext bus: -40 to +70)	8	1	-	4 ch.	-	-
	MB90W224A	96	4.5	62.5	102	QFP-120P	+5 ± 10 %	-40 to +85 (ext bus: -40 to +70)	8	1	-	4 ch.	-	-
	MB90W224B	96	4.5	62.5	102	QFP-120P	+5 ± 10 %	-40 to +105 (ext bus: -40 to +70)	8	1	-	4 ch.	-	-
	MB90233	48	2	62.5	84	QFP-100P, LQFP-100P	+5 ± 10 %	-40 to +105 (ext bus: -40 to +70)	4	1	-	1 ch.	1 ch.	-
230	MB90234	96	3	62.5	84	QFP-100P, LQFP-100P	+5 ± 10 %	-40 to +105 (ext bus: -40 to +70)	4	1	-	1 ch.	1 ch.	-
series	MB90P234	96	3	62.5	84	QFP-100P, LQFP-100P	+5 ± 10 %	-40 to +105 (ext bus: -40 to +70)	4	1	-	1 ch.	1 ch.	-
	MB90W234	96	3	62.5	84	QFP-100P, LQFP-100P	+5 ± 10 %	-40 to +105 (ext bus: -40 to +70)	4	1	-	1 ch.	1 ch.	-
	MB90F244	128	1.125	40	63	TQFP-80P	$+3.3 \pm 0.3, +5 \pm 0.5$	0 to +70	4	1	-	1 ch.	1 ch.	-
240 series	MB90F245	192	1.5	31.25	58	TQFP-80P	+3.3 ± 0.3	0 to +70	4	1	-	1 ch.	1 ch.	-
	MB90246A	-	4	62.5	57	LQFP-100P	+5 ± 10 %, +3 ± 10 %	-30 to +70	4	1	-	1 ch.	2 ch.	-

Up/down counter	Output Compare	Input Capture	PPG (2 × 8bit or 1 × 16bit)	PWM Timer	PWC Timer	ADC	8-bit Timer	16-bit Timer	Clock Prescaler	Special Features	F²MC-16F	Page
-	-	-	1 ch.	-	4 ch.	10 bit \times 8 ch.	-	4 ch.	-		MB90214	
-	-	-	1 ch.	-	4 ch.	10 bit $ imes$ 8 ch.	-	4 ch.	-		MB90P214B	130
-	-	-	1 ch.	-	4 ch.	10 bit \times 8 ch.	-	4 ch.	-		MB90W214B	
-	8 ch.	4 ch.	2 ch.	-	4 ch.	10 bit $ imes$ 16 ch.	-	6 ch.	-		MB90223	
-	8 ch.	4 ch.	2 ch.	-	4 ch.	10 bit $ imes$ 16 ch.	-	6 ch.	-		MB90224	
-	8 ch.	4 ch.	2 ch.	-	4 ch.	10 bit $ imes$ 16 ch.	-	6 ch.	-		MB90P224A	136
-	8 ch.	4 ch.	2 ch.	-	4 ch.	10 bit $ imes$ 16 ch.	-	6 ch.	-		MB90P224B	130
-	8 ch.	4 ch.	2 ch.	-	4 ch.	10 bit $ imes$ 16 ch.	-	6 ch.	-		MB90W224A	
-	8 ch.	4 ch.	2 ch.	-	4 ch.	10 bit $ imes$ 16 ch.	-	6 ch.	-		MB90W224B	
-	6 ch.	4 ch.	1 ch.	6 ch.	-	10 bit \times 8 ch.	-	-	-	E^2 PROM I/F 1 ch., DAC 8 bit × 2 ch., Level Comparator	MB90233	
-	6 ch.	4 ch.	1 ch.	6 ch.	-	10 bit $ imes$ 8 ch.	-	-	-	$E^{2}PROM I/F 1 ch., DAC 8 bit \times 2 ch.,$ Level Comparator	MB90234	404
-	6 ch.	4 ch.	1 ch.	6 ch.	-	10 bit $ imes$ 8 ch.	-	-	-	E^2 PROM I/F 1 ch., DAC 8 bit × 2 ch., Level Comparator	MB90P234	134
-	6 ch.	4 ch.	1 ch.	6 ch.	-	10 bit \times 8 ch.	-	-	-	E^2 PROM I/F 1 ch., DAC 8 bit × 2 ch., Level Comparator	MB90W234	
-	-	4 ch.	-	-	-	10 bit \times 8 ch.	-	3 ch.	-		MB90F244	
-	-	4 ch.	-	-	-	10 bit \times 8 ch.	-	3 ch.	-		MB90F245	132
-	-	2 ch.	-	4 ch.	-	10 bit × 8 ch.	-	3 ch.	-	Products-sum unit, DAC 8 bit \times 3 ch.	MB90246A	

F²MC-16F Family product list

Standard Features : Power-on Reset, Standby Mode, Watchdog Timer Reset, PLL Clock Multiplier (or Clock Gear)

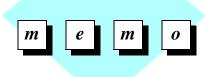
Microcontrollers (32-bit Proprietary FR Family)

32-bit FR Family

32-bit FR	ROM (KB)	RAM (KB)	Cashe (KB)	Instruction Cycle (ns)	I/O Port	Package	Operating Voltage (V)	Operating temperature range (°C)	Ext. Interrupts	Clock	PLL clock	Ext. bus	DRAM controller	SDRAM I/F	I²C	UART	Serial	RTG	CAN	DMAC	Software DMA transfer	Sound generator	Up/down counter
MB91101A	-	2	1	20	50	QFP-100 SQFP-100	5.0 ± 10% 2.7 to 3.6	0 to 70	5	1	Yes	Yes	Yes	-	-	3	-	-	-	8	-	-	-
MB91106A	127	2	-	20	78	QFP-100 LQFP-100	3.0 to 3.6	0 to 70	5	1	Yes	Yes	Yes	-	-	3	-	-	-	8	-	-	-
MB91107	-	128	1	20	69	LQFP-120	3.0 to 3.6	0 to 70	9	1	Yes	Yes	Yes	-	-	3	-	-	-	8	-	-	-
MB91108	-	160	1	20	69	LQFP-120	3.0 to 3.6	0 to 70	9	1	Yes	Yes	Yes	-	-	3	-	-	-	8	-	-	-
MB91F109	254	4	-	40	78	QFP-100 SQFP-100	3.0 to 3.6	0 to 70	5	1	Yes	Yes	Yes	-	-	3	-	-	-	8	-	-	-
MB91110	-	21	1	20	68	LQFP-144	3.0 to 3.6	0 to 70	9	1	Yes	Yes	Yes	-	-	1	-	-	-	5	Yes	-	-
MB91121	-	5	1	20	64	LQFP-120	3.0 to 3.6	0 to 70	9	1	Yes	Yes	Yes	-	-	3	-	-	-	8	Yes	-	-
MB91F127	256	14	-	37	83	LQFP-100	3.0 to 3.6	-30 to 70	6	1	Yes	Yes	-	-	-	3	-	-	-	5	-	-	-
MB91F128	510	14	-	37	83	LQFP-100	3.0 to 3.6	-30 to 70	6	1	Yes	Yes	-	-	-	3	-	-	-	5	-	-	-
MB91133A	254	8	-	31	116	LQFP-144 FBGA-144	5.0 ± 10% 2.7 to 3.6	0 to 70	24	2	Yes	Yes	-	-	-	5	-	-	-	8	-	-	2
MB91F133	254	8	-	31	116	LQFP-144 FBGA-144	5.0 ± 10% 3.0 to 3.6	0 to 70	24	2	Yes	Yes	-	-	-	5	-	-	-	8	-	-	2
MB91151A	-	34	1	28	112	LQFP-144	3.15 to 3.6	0 to 70	16	1	Yes	Yes	-	-	-	4	-	-	-	8	-	-	2
MB91154	384	22	-	31	112	LQFP-144	3.15 to 3.6	0 to 70	16	2	Yes	Yes	-	-	1	4	-	-	-	8	-	-	2
MB91155	510	34	-	31	112	LQFP-144	3.15 to 3.6	0 to 70	16	2	Yes	Yes	-	-	1	4	-	-	-	8	-	-	2
MB91F155A	510	34	-	31	112	LQFP-144	3.15 to 3.6	0 to 70	16	2	Yes	Yes	-	-	1	4	-	-	-	8	-	-	2
MB91F158	510	34	-	31	112	LQFP-144	3.15 to 3.6	0 to 70	16	1	Yes	Yes	-	-	-	2	-	-	-	-	-	-	2
MB91232L *	192	16	-	31	96	LQFP-120	3.0 to 3.6	-40 to 85	16	2	Yes	-	-	-	-	4	-	-	-	-	-	-	2
MB91233L *	256	16	-	31	96	LQFP-120	3.0 to 3.6	-40 to 85	16	2	Yes	-	-	-	-	4	-	-	-	-	-	-	2
MB91F233	256	16	-	31	96	LQFP-120	3.0 to 3.6	-40 to 85	16	2	Yes	-	-	-	-	4	-	-	-	-	-	-	2
MB91F233L	256	16	-	31	96	LQFP-120	3.0 to 3.6	-40 to 85	16	2	Yes	-	-	-	-	4	-	-	-	-	-	-	2
MB91263 *	128	8	-	31	78	QFP-100	4.0 to 5.5	-40 to 85	10	1	Yes	-	-	-	-	3	-	-	-	5	-	-	2
MB91F264	256	8	-	31	78	QFP-100	4.0 to 5.5	-40 to 85	10	1	Yes	-	-	-	-	3	-	-	-	5	-	-	2
MB91302A	4	4	4	15	80	LQFP-144	3.0 to 3.6	0 to 70	9	1	Yes	Yes	-	Yes	2	3	-	-	-	5	-	-	-
MB91306R	-	64	1	16	69	LQFP-120	3.0 to 3.6 1.65 to 1.95	0 to 70	9	1	Yes	Yes	-	-	1	3	-	-	-	5	Yes	-	-
MB91307B	-	128	1	16	69	LQFP-120	3.0 to 3.6	0 to 70	9	1	Yes	Yes	-	-	1	3	-	-	-	5	Yes	-	-
MB91307R	-	128	1	16	69	LQFP-120	3.0 to 3.6 1.65 to 1.95	0 to 70	9	1	Yes	Yes	-	-	1	3	-	-	-	5	Yes	-	-
MB91340	64	116	-	16	107	LQFP-176	3.0 to 3.6 2.3 to 2.7	-10 to 70	9	1	Yes	Yes	-	-	1	3	-	-	-	5	Yes	-	4
MB91352A *	384	16	-	20	82	LQFP120	3.0 to 3.6	0 to 70	9	2	Yes	Yes	-	-	1	4	2	-	-	5	-	-	1
MB91353A *	512	24	-	20	82	LQFP-120	3.0 to 3.6	0 to 70	9	2	Yes	Yes	-	-	1	4	2	-	-	5	-	-	1
MB91F353A	512	24	-	20	84	LQFP-120	3.0 to 3.6	0 to 70	9	2	Yes	Yes	-	-	1	4	1	-	-	5	-	-	1
MB91354A	384	16	-	20	126	LQFP-176	3.0 to 3.6	0 to 70	17	2	Yes	Yes	-	-	1	5	3	-	-	5	-	-	2
MB91355A	512	24	-	20	126	LQFP-176	3.0 to 3.6	0 to 70	17	2	Yes	Yes	-	-	1	5	3	-	-	5	-	-	2
MB91F355A	512	24	-	20	126	LQFP-176	3.0 to 3.6	0 to 70	17	2	Yes	Yes	-	-	1	5	3	-	-	5	-	-	2
MB91F362GA	512	20	-	16	102	QFP-208	4.25 to 5.25	-40 to 85	8	2	Yes	Yes	-	-	1	3	2	1	3	5	-	1	-
MB91F365GB	512	36	-	16	80	QFP-120	4.25 to 5.25	-40 to 85	8	1	Yes	-	-	-	1	2	2	-	2	5	-	1	-
MB91F366GB	512	36	-	16	80	QFP-120	4.25 to 5.25	-40 to 85	8	2	Yes	-	-	-	1	2	2	-	2	5	-	1	-
MB91F367GB	512	36	-	16	80	QFP-120	4.25 to 5.25	-40 to 85	8	1	Yes	-	-	-	1	1	2	-	2	5	-	-	-
MB91F368GB	512	36	-	16	80	QFP-120	4.25 to 5.25	-40 to 85	8	2	Yes	-	-	-	1	1	2	-	2	5	-	-	-
MB91F369GA	512	36	-	16	54	QFP-160	4.25 to 5.25	-40 to 85	8	2	Yes	Yes	-	-	1	1	2	-	2	5	-	1	-

* : Under development

Output Compare	Input Capture	Clock Prescaler	FG	Output waveform generator	Waveform data t ransmitter	Stepping motor controller	Level comparator	Alarm comparator	PPG	PWM timer	PWC timer	A/D converter	D/A converter	16-bit reload timer	Up counter	DSP	LCDC	Watch Dog Timer	Watch timer	Bit search module	Power-on reset	Power-down reset	Software reset	Standby mode	Evaluation device	Part number	Page
-	-	-	-	-	-	-	-	-	-	4	-	4	-	3	-	-	-	Yes	-	Yes	Yes	-	Yes	Yes	MB91V101A	MB91101A	
-	-	-	-	-	-	-	-	-	-	4	-	4	-	3	-	-	-	Yes	-	Yes	Yes	-	Yes	Yes	MB91V106A	MB91106A	
-	-	-	-	-	-	-	-	-	-	4	-	4	-	3	-	-	-	Yes	-	Yes	Yes	-	Yes	Yes	MB91V108	MB91107	
-	-	-	-	-	-	-	-	-	-	4	-	4	-	3	-	-	-	Yes	-	Yes	Yes	-	Yes	Yes	MB91V108	MB91108	
-	-	-	-	-	-	-	-	-	-	4	-	4	-	3	-	-	-	Yes	-	Yes	Yes	-	Yes	Yes	MB91V106A	MB91F109	
-	-	-	-	-	-	-	-	-	6	-	-	8	-	2	-	-	-	Yes	-	Yes	Yes	-	Yes	Yes	MB91V110	MB91110	174
-	-	-	-	-	-	-	-	-	-	4	-	8	-	3	-	Yes	-	Yes	-	Yes	Yes	-	Yes	Yes	MB91V121	MB91121	
4	4	-	-	-	-	-	-	-	4	-	-	8	-	3	-	-	-	Yes	-	Yes	Yes	-	Yes	Yes	MB91FV129	MB91F127	
4	4	-	-	-	-	-	-	-	4	-	-	8	-	3	-	-	-	Yes	-	Yes	Yes	-	Yes	Yes	MB91FV129	MB91F128	
8	4	-	-	Yes	-	-	Yes	-	6	-	-	8	3	5	-	-	-	Yes	-	Yes	Yes	-	Yes	Yes	MB91FV130	MB91133	
8	4	-	-	Yes	-	-	Yes	-	6	-	-	8	3	5	-	-	-	Yes	-	Yes	Yes	-	Yes	Yes	MB91FV130	MB91F133A	
8	4	-	-	-	-	-	-	-	6	-	-	8	3	4	-	-	-	Yes	-	Yes	Yes	-	Yes	Yes	MB91FV151A	MB91151A	176
8	4	-	-	-	-	-	-	-	6	-	-	8	3	4	-	-	-	Yes	Yes	Yes	Yes	-	Yes	Yes	MB91FV150	MB91154	
8	4	-	-	-	-	-	-	-	6	-	-	8	3	4	-	-	-	Yes	Yes	Yes	Yes	-	Yes	Yes	MB91FV150	MB91155	170
8	4	-	-	-	-	-	-	-	6	-	-	8	3	4	-	-	-	Yes	Yes	Yes	Yes	-	Yes	Yes	MB91FV150	MB91F155A	176
4	4	-	-	-	-	-	-	-	4	-	-	8	3	2	-	-	-	Yes	-	Yes	Yes	-	Yes	Yes	MB91FV150	MB91F158	
4	2	-	-	-	-	-	-	-	6	-	2	8	2	4	-	-	Yes	Yes	Yes	Yes	-	-	Yes	Yes	MB91V230	MB91232L *	180
4	2	-	-	-	-	-	-	-	6	-	2	8	2	4	-	-	Yes	Yes	Yes	Yes	-	-	Yes	Yes	MB91V230	MB91233L *	180
4	2	-	-	-	-	-	-	-	6	-	2	8	2	4	-	-	Yes	Yes	Yes	Yes	-	-	Yes	Yes	MB91V230	MB91F233	180
4	2	-	-	-	-	-	-	-	6	-	2	8	2	4	-	-	Yes	Yes	Yes	Yes	-	-	Yes	Yes	MB91V230	MB91F233L	180
6	4	-	-	Yes	-	-	-	-	8	-	2	12	-	3	-	Yes	-	Yes	-	Yes	-	-	Yes	Yes	MB91V260	MB91263 *	180
6	4	-	-	Yes	-	-	-	-	8	-	2	12	-	3	-	Yes	-	Yes	-	Yes	-	-	Yes	Yes	MB91V260	MB91F264	
-	4	-	-	-	-	-	-	-	4	-	-	4	-	3	-	-	-	Yes	-	Yes	-	-	Yes	Yes	MB91V301A	MB91302A	
-	-	-	-	-	-	-	-	-	-	-	-	4	-	3	-	-	-	Yes	-	Yes	-	-	Yes	Yes	MB91V307R	MB91306R	
-	-	-	-	-	-	-	-	-	-	-	-	4	-	3	-	-	-	Yes	-	Yes	-	-	Yes	Yes	MB91V307R	MB91307B	
-	-	-	-	-	-	-	-	-	-	-	-	4	-	3	-	-	-	Yes	-	Yes	-	-	Yes	Yes	MB91V307R	MB91307R	
8	4	-	-	-	2	-	-	-	-	-	-	8	3	4	1	-	-	Yes	-	Yes	-	-	Yes	Yes	MB91V340	MB91340	100
2	4	-	-	-	-	-	-	-	3	-	-	8	2	4	-	-	-	Yes	Yes	Yes	-	-	Yes	Yes	MB91V350A	MB91352A *	180
2	4	-	-	-	-	-	-	-	3	-	-	8	2	4	-	-	-	Yes	Yes	Yes	-	-	Yes	Yes	MB91V350A	MB91353A *	
2	4	-	-	-	-	-	-	-	3	-	-	8	2	4	-	-	-	Yes	Yes	Yes	-	-	Yes	Yes	MB91V350A	MB91F353A	
8	4	-	-	-	-	-	-	-	6	-	2	12	3	4	-	-	-	Yes	Yes	Yes	-	-	Yes	Yes	MB91V350A	MB91354A	
8	4	-	-	-	-	-	-	-	6	-	2	12	3	4	-	-	-	Yes	Yes	Yes	-	-	Yes	Yes	MB91V350A	MB91355A	
8	4	-	-	-	-	-	-	-	6	-	-	12	3	4	-	-	-	Yes	Yes	Yes	-	-	Yes	Yes	MB91V350A	MB91F355A	
4	4	-	-	-	-	4	-	1	8	-	-	16	2	6	-	-	-	Yes	Yes	Yes	-	Yes	Yes	Yes	MB91FV360	MB91F362GA	
2	4	-	-	-	-	4	-	1	8	-	-	8	2	6	-	-	-	Yes	Yes	Yes	-	Yes	Yes	Yes	MB91FV360GA	MB91F365GB	
2	4	-	-	-	-	4	-	1	8	-	-	8	-	6	-	-	-	Yes	Yes	Yes	-	Yes	Yes	Yes	MB91FV360GA	MB91F366GB	170
2	4	-	-	-	-	-	-	1	4	-	-	8	-	3	-	-	-	Yes	Yes	Yes	-	Yes	Yes	Yes	MB91FV360GA	MB91F367GB	178
2	4	-	-	-	-	-	-	1	4	-	-	8	-	3	-	-	-	Yes	Yes	Yes	-	Yes	Yes	Yes	MB91FV360GA	MB91F368GB	
-	-	-	-	-	-	-	-	1	4	-	-	10	-	6	-	-	-	Yes	Yes	Yes	-	Yes	Yes	Yes	MB91FV360	MB91F369GA	



32-bit SPARClite

	Part Number	MB86831	MB86832	MB86833	MB86834	MB86836
	Performance [VAXMIPS]	80 (66 MHz)	97 (80 MHz)	80 (66 MHz)	130 (108 MHz)	109 (90 MHz)
	Internal supply voltage [V]	3.3	3.3	3.3	2.5	3.3
	External supply voltage [V]	3.3/5	3.3/5	3.3/5	3.3	3.3/5
	Internal FPU	66	80	66	108	90
	FPU performance (peak) [MFLOPS]	0	0	0	0	0
	Operating frequency [MHz]	256M	256M/ (4G)	16M/ (256M)	256M/ (4G)	256M
s	PLL	16	16/ (1)	16/ (1)	16/ (1)	16
tion	Address space [B]	136 (32 bit)	136 (32 bit)	136 (32 bit)	136 (32 bit)	136 (32 bit)
func	Number of address spaces [space]	8	8	8	8	8
Processor functions	Number of internal general-purpose registers	4K/2K	8K/8K	1K/1K	1K/1K	8K/8K
Pro	Number of register windows	0	0	—	0	0
	Internal cache (instruction/data) [B]	0	0	0	0	0
	Cache function (2-way set associative)	_		_		—
	Cache function (burst mode)	_		_		—
	Number of interrupt channels (channels/levels)	8/15	8/15	8/15	8/15	8/15
	Process (gate width/number of AI wiring layers)	0.35 μm/2layer	0.35 μm/2layer	0.35 μm/2layer	0.25 μm/2layer	0.35 μm/2layer
	Package	QFP-176P	QFP-176P	QFP-144P	QFP-176P	BGA-144P
	Chip select generation [lines]	6	6	6	6	6
	Wait state generation	0	0	0	0	0
	Page mode DRAM support	0	0	0	0	0
	DRAM refresh counter	0	0	0	0	0
es	Clock generation	_		_		—
levic	8/16-bit boot ROM interface	0	0	0	0	0
peripheral devices	8/16-bit bus interface	0	0	0	0	0
iphe	SRAM interface	_		_	_	_
lal	DRAM controller (direct connection of DRAM)	0	0	0	0	—
Interr	SDRAM controller	_	_	_		—
	Interrupt controller (number of interrupt channels)	8	8	8	8	8
	Emulator (ICE) support	_	0	_	_	—
	Other	—	—	—	—	—
	Performance	—		_		JTAG
	Page			266		

		C	Development Tools				
	Target Microco	ntroller	Fujit	su ICE	Yokogawa Dig	ital Computer ICE *4	
Series name	Product name	Package (Lead pitch, body size)	Probe	Equipment common to series	Pod	Equipment common to series	
MB89051	MB89051 *1 MB89F051	LQFP-64P (0.65 mm, 12 × 12 mm) FPT-64P-M09	Cable : MB2144-210A + Header : MB2144- 227-01		Not supported		
MB89120	MB89121	QFP-48P (0.8mm, 10 × 10mm) FPT-48P-M13	MB2144-203	*	PF034 (operates 3 to 5V)		
MD004004	MB89123A	QFP-48P (0.8mm, 10 × 10mm) FPT-48P-M13	ND0444.000		PF034		
MB89120A	MB89125A	QFP-48P (0.8mm, 10 × 10mm) FPT-48P-M13	MB2144-203		(operates 3 to 5V)		
MB89130	MB89131	QFP-48P (0.8mm, 10 × 10mm) FPT-48P-M13	MD2144 202		PF034		
MD09130	MB89P131 MB89P135A	QFP-48P (0.8mm, 10 × 10mm) FPT-48P-M13	MB2144-203		(operates 3 to 5V)		
	MD804024	QFP-48P (0.8mm, 10 × 10mm) FPT-48P-M13		*			
	MB89133A	SHDIP-48P DIP-48P-M01		• Main unit : MB2141B		• advice (main unit) : AD200 • • • Dummy target (option) : /DUT	
MD004004		QFP-48P (0.8mm, 10 × 10mm) FPT-48P-M13	ND0444.000	Pod : MB2144-508 (operates at 3 to 5V)	PF034		
MB89130A	MB89P133A	SHDIP-48P DIP-48P-M01	MB2144-203	Emulator debugger software : SOFTUNE	(operates 3 to 5V)		
	MB89135A	QFP-48P (0.8mm, 10 × 10mm) FPT-48P-M13		• • RS-232C cable or LAN cable			
	MB89P135A	QFP-48P (0.8mm, 10 × 10mm) FPT-48P-M13					
	MB89143A MB89144A	SH-DIP-64P DIP-64P-M01	MB2144-201		PF031 (operates at 3 to 5V)		
MB89140 MB89140A	MB89145 MB89146 MB89P147	QFP-64P (1.0mm, 14 × 20mm) FPT-64P-M06	MB2144-202	*	PF032 (operates 3 to 5V)		
	MB89W147	SH-DIP-64C DIP-64C-A06	MB2144-201		PF031 (operates 3 to 5V)		

ç	
ē	≧
/ar	am
ş	
ar	-8L F
Ι	3
Ĕ	S
ğ	2
片	ш.
ŝ	

Developme	ent Tools	Equip	ment for Program to OTP/	/EPROM		
Evaluation Device	IC Package Conversion Adapter * ³	Microcontroller Subject to Program	EPROM Programmer	IC Package Conversion Adapter *3	Target Microcontroller	
(Lead pitch, body size)	(Converting foot patterns of evaluation device)	Product name		(for Program to OTP/ EPROM)	Product name	
*2	Unnecessary	MB89F051	General-purpose EPROM Programmer * ¹⁰	FLASH-64QF2-32DP- 8LF3	MB89051 *1 MB89F051	
	Unnecessary	MB89P131		ROM-48QF2-28DP-8L	MB89121	
	Unnecessary	MB89P133A		ROM-48QF2-28DP-8L	MB89123A	
	Unnecessary	MB89P135A		ROM-48QF2-28DP-8L	MB89125A	
Piggyback and evalua- tion (separately available) MB89PV130A, MQP- 48C-P01	Unnecessary	MB89P131 MB89P135		ROM-48QF2-28DP-8L	MB89131	
	Unnecessary	MB89P131 MB89P135		ROM-48QF2-28DP-8L	MB89P131 MB89P135A	
	Unnecessary	MB89P133A		ROM-48QF2-28DP-8L	MB89133A	
(0.8mm, 15 × 15mm) *6	48QF-48SD-8L	MB89P133A		ROM-48SD-28DP-8L2	MD09133A	
	Unnecessary	MB89P133A		ROM-48QF2-28DP-8L	MB89P133A	
	48QF-48SD-8L	MB89P133A	General-purpose EPROM Programmer * ⁷ (capable of program-	ROM-48SD-28DP-8L2		
	Unnecessary	MB89P135A	ming to MBM27C256A)	ROM-48QF2-28DP-8L	MB89135A	
	Unnecessary	MB89P135A		ROM-48QF2-28DP-8L	MB89P135A	
Piggyback and evalua- tion (separately avail- able) MB89PV140, MDIP-64C-P02		MDood / Z		ROM-64SD-28DP-8L4	MB89143A MB89144A	
Piggyback and evalua- tion (separately avail- able) MB89PV140 MQP-64C-P01 (1.0mm, 16 × 22mm) *6	Unnecessary	MB89P147		ROM-64QF-28DP-8L4	MB89145 MB89146 MB89P147	
Piggyback and evalua- tion (separately avail- able) MB89PV140 MDIP-64C-P02		MB89P147		ROM-64SD-28DP-8L4	MB89W147	

	Development Tools											
	Target Microco	ntroller	Fuji	itsu ICE	Yokogawa Dig	gital Computer ICE *4						
Series name	Product name	Package (Lead pitch, body size)	Probe	Equipment common to series	Pod	Equipment common to series						
	MB89151 MB89152	LQFP-80P (0.5mm, 12 × 12mm) FPT-80P-M05										
MB89150	MB89153 MB89154 MB89155	LQFP-80P (0.65mm, 14 × 14mm) FPT-80P-M11	MB2144-202		PF032 (operates 3 to 5V)							
	MB89P155 -101 to 105	QFP-80P (0.8mm, 14 × 20mm) FPT-80P-M06										
	MB89151A MB89152A	LQFP-80P (0.5mm, 12 × 12mm) FPT-80P-M05										
MB89150A	MB89153A	LQFP-80P (0.65mm, 14 × 14mm) FPT-80P-M11	MB2144-202		PF032 (operates 3 to 5V)							
	MB89P155 -201 to 205	QFP-80P (0.8mm, 14 × 20mm) FPT-80P-M06										
	MB89161	LQFP-80P (0.5mm, 12 × 12mm) FPT-80P-M05										
MB89160	MB89163 MB89165 MB89P165 -101 to 105	LQFP-80P (0.65mm, 14 × 14mm) FPT-80P-M11	MB2144-202	• Main unit:	PF032 (operates							
	-101 10 105	QFP-80P (0.8mm, 14 × 20mm) FPT-80P-M06		MB2141B • Pod :	3 to 5V)	advice						
	MB89W165	QFP-80C (0.8mm, 14 × 20mm) FPT-80C-A02		MB2144-508 (operates at 3 to 5V)		 advice (main unit) : AD200 Dummy target (option) : /DUT 						
	MB89161A	LQFP-80P (0.5mm, 12 × 12mm) FPT-80P-M05		Emulator debugger software : SOFTUNE RS-232C cable or LAN cable								
MB89160A	MB89163A MB89165A MB89P165 -201 to 205	LQFP-80P (0.65mm, 14 × 14mm) FPT-80P-M11	MB2144-202		PF032 (operates 3 to 5V)							
	-201 (0 205	QFP-80P (0.8mm, 14 × 20mm) FPT-80P-M06										
MB89170	MB89173 MB89173L MB89P173 MB89174A MB89174L MB89P175A	QFP-48P (0.8mm, 12 × 12mm) FPT-48P-M16	MB2144-203		PF034 (operates 3 to 5V)							
	MB89181 MB89182 MB89183	LQFP-64P (0.65mm, 12 × 12mm) FPT-64P-M09			PF032							
MB89180	MB89184 MB89185 MB89P185	QFP-64P (1.0mm, 14 × 20mm) FPT-64P-M06	MB2144-202		(operates 3 to 5V)							
	MB89191	SOP-28P (17.75 × 8.6 mm) FPT-28P-M17										
MB89190	MB89193 MB89193 MB89195 MB89P195	SH-DIP-28P DIP-28P-M03	MB2144-203		PF034 (operates 3 to 5V)							
		DIP-28P DIP-28P-M05										

Developme	ent Tools	Equip	ment for Program to OTP	/EPROM	
Evaluation Device (Lead pitch,	IC Package Conversion Adapter *3	Microcontroller Subject to Program	EPROM Programmer	IC Package Conversion Adapter *3	Target Microcontroller
body size)	(Converting foot patterns of evaluation device)	Product name		(for Program to OTP/ EPROM)	Product name
Piggyback and evalua- tion (separately avail-	80QF-80QF2-8L-UP 80QF-80QF2-8L-DWN			ROM-80SQF-28DP-8L	MB89151 MB89152
able) MB89PV150-101 to 105 MQP-80C-P01	80QF-80QF2-8L-UP 80QF-80QF2-8L-DWN	MB89P155-101 to 105		ROM-80QF2-28DP-8L2	MB89153 MB89154 MB89155 MB89P155
(0.8mm, 16 × 22mm) *6	Unnecessary			ROM-80QF-28DP-8L3	-101 to 105
Piggyback and evalua- tion (separately avail-	80QF-80QF2-8L-UP			ROM-80SQF-28DP-8L	MB89151A MB89152A
able) MB89PV150-101 to 105 MQP-80C-P01	80QF-80QF2-8L-DWN MB89P155-201 to 205			ROM-80QF2-28DP-8L2	MB89153A MB89154A MB89155A MB89P155
(0.8mm, 16 × 22mm) *6	Unnecessary			ROM-80QF-28DP-8L3	-201 to 205
	80QF-80QF2-8L-UP			ROM-80SQF-28DP-8L	MB89161
Piggyback and evalua- tion (separately avail- able) MB89PV160-101 to 105 MQP-80C-P01 (0.8mm, 16 × 22mm) *6	80QF-80QF2-8L-DWN	MB89P165-101 to 105		ROM-80QF2-28DP-8L2	MB89163 MB89165 MB89P165 -101 to 105
	Unnecessary		General-purpose EPROM Programmer *7 (capable of program- ming to MBM27C256A)	ROM-80QF-28DP-8L3	
	Unnecessary	MB89W165		ROM-80QF-28DP-8L3	MB89W165
Piggyback and evalua- tion (separately avail-	80QF-80QF2-8L-UP 80QF-80QF2-8L-DWN			ROM-80SQF-28DP-8L	MB89161A
able) MB89PV160-101 to 105 MQP-80C-P01	80QF-80QF2-8L-UP 80QF-80QF2-8L-DWN	MB89P165-201 to 205		ROM-80QF2-28DP-8L2	MB89163A MB89165A MB89P165 -201 to 205
(0.8mm, 16 × 22mm) *6	Unnecessary			ROM-80QF-28DP-8L3	-20110 203
Piggyback and evalua- tion (separately avail- able) MB89PV170A MQP-48C-P01 (0.8mm, 15 × 15mm) *6	Unnecessary	MB89P173 MB89P175A		ROM-48QF-28DP-8L	MB89173 MB89173L MB89P173 MB89174A MB89174L MB89P175A
Piggyback and evalua- tion (separately avail- able)	Not supported	MD00D405		ROM-64QF2-28DP-8L2	MB89181 MB89182 MB89183
MB89PV180 MQP-64C-P01 (1.0mm, 16 × 22mm) *6	Unnecessary	MB89P185		ROM-64QF-28DP-8L3	MB89184 MB89185 MB89P185
Piggyback and evalua- tion (separately avail-	48QF-28SOP-8L			ROM-28SOP-28DP-8L	· MB89191
tion (separately avail- able) MB89PV190 MQP-48C-P01 (0.8mm, 15 × 15mm) *6	48QF-28SD-8L	MB89P195	General-purpose EPROM Programmer *8	OTP product unprovided	MB89193 MB89195 MB89P195
				ROM-28DP-28DP-8L	

		C	Development Tools			
	Target Microco	ontroller	Fujit	su ICE	Yokogawa Dig	jital Computer ICE *4
Series name	Product name	Package (Lead pitch, body size)	Probe	Equipment common to series	Pod	Equipment common to series
	MB89191A/H	SOP-28P (17.75 × 8.6 mm) FPT-28P-M17			PF034	
MB89190A	MB89193A/H MB89195A MB89P195A	SH-DIP-28P DIP-28P-M03	MB2144-203		(operates 3 to 5V)	
		DIP-28P DIP-28P-M05				
MB89210	MB89215 MB89P215	SSOP-30P (0.65mm, 5.6 × 9.7mm) FPT-30P-M02	MB2144-203		PF034 (operates 3 to 5V)	
MB89470	MB89475 MB89P475	LQFP-48P (0.5mm, 7 × 7mm) FPT-48P-M05	MB2144-203		PF034 (operates 3 to 5V)	
MB89480	MB89485 MB89P485	LQFP-64P (0.65mm, 12 × 12mm) FPT-64P-M09	MB2144-201	*	PF031 (operates	
	MB89485L MB89P485L	SH-DIP-64P DIP-64P-M01		• Main unit: MB2141B	3 to 5V)	
	MB89535A MB89537	SH-DIP-64P DIP-64P-M01		Pod : MB2144-508 (operates at 3 to 5V) Emulator debugger software : SOFTUNE		advice (main unit) : AD200 Dummy target (option) : /DUT
	MB89537A MB89537AC MB89537C MB89537H	LQFP-64P (0.5mm, 10 × 10mm) FPT-64P-M03	MB2144-201	• RS-232C cable or LAN cable	PF031 (operates 3 to 5V)	
MB89530	MB89537HC MB89538 MB89538A MB89538AC MB89538C MB89538H MB89538H	LQFP-64P (0.65mm, 12 × 12mm) FPT-64P-M09				
	MB89538HC MB89P538 MB89F538 MB89F538L *1	QFP-64P (1.0mm, 14 × 20mm) FPT-64P-M06	MB2144-202		PF032 (operates 3 to 5V)	
	MB89535A MB89F538L *1					
MB89550A	MB89557A MB89558A MB89P558A	TQFP-100P (0.4mm, 12 × 12mm) FPT-100P-M18 LQFP-100P (0.5mm, 14 × 14mm) FPT-100P-M05	MB2144-203		PF034 (operates 3 to 5V)	

ē	
re	_ I
<u>c</u> u	Fan
Irdw	-
т	혀
Ħ	Q
g	20
д	-

Developmer	nt Tools	Equip	/EPROM			
Evaluation Device (Lead pitch,	IC Package Conversion Adapter * ³	Microcontroller Subject to Program	EPROM Programmer	IC Package Conversion Adapter *3	Target Microcontroller	
body size)	(Converting foot patterns of evaluation device)	Product name		(for Program to OTP/ EPROM)	Product name	
Piggyback and evalua-	48QF-28SOP-8L			ROM-28SOP-28DP-8L		
tion (separately avail- able) MB89PV190A MQP-48C-P01	48QF-28SD-8L	MB89P195A	General-purpose EPROM Programmer *8	OTP product unprovided	MB89191A/H MB89193A/H MB89195A MB89P195A	
(0.8mm, 15 × 15mm) *6	48QF-28DP-8L			ROM-28DP-28DP-8L		
MB89PV210 MQFP-48C-P01 (0.8mm, 15 × 15mm) * ⁶	48QF-30SOP-8L2	MB89P215	Serial programmer made by Yokogawa Dig- ital Computer Corpora- tion	ROM3-FPT30M02-8L3	MB89215 MB89P215	
MB89PV470 MQP-48C-P01 (0.8 mm, 15 × 15 mm) *6	48QF-48SQF-8L-UP + 48QF-48SQF-8L-DWN	MB89P475	General-purpose EPROM Programmer *10	ROM2-48LQF-32DP- 8LA2	MB89475 MB89P475	
MB89PV480	64SD-64QF2-8L	MB89P485	General-purpose	ROM2-64QF2-32DP- 8LA3	MB89485 MB89P485	
MDIP-64C-P02	Unnecessary	MB89P485L	EPROM Programmer *10	ROM2-64SD-32DP- 8LA3	MB89485L MB89P485L	
	Unnecessary	MB89P538	General-purpose EPROM Programmer *7(capable of program- ming to MBM27C1001)	ROM-64SD-32DP-8LA2		
Piggyback and evalua-		MB89F538	General-purpose EPROM Programmer *10	FLASH-64SD-32DP-8LF	MB89535A MB89537	
tion (separately avail- able) MB89PV530	64SD-64SQF-8L	OTP and FLASH product unprovided	_	OTP and FLASH product unprovided	MB89537A MB89537AC MB89537C MB89537H	
MDIP-64C-P02	64SD-64QF2-8L	MB89P538	General-purpose EPROM Programmer * ⁷ (capable of program- ming to MBM27C1001)	ROM-64QF2-32DP-8LA	MB89537HC MB89538 MB89538A MB89538AC	
		MB89F538	General-purpose EPROM Programmer *10	FLASH-64QF2-32DP- 8LF2	MB89538C MB89538H MB89538HC	
	Unnecessary	MB89P538	General-purpose EPROM Programmer * ⁷ (capable of programming to MBM27C1001)	ROM-64QF-32DP-8LA2	MB899538 MB89F538 MB89F538L *1	
Piggyback and evalua- tion (separately avail- able) MB89PV530 MQP-64C-P01		MB89F538		FLASH-64QF-32DP-8LF		
(1.0mm, 16 × 22mm) *6	CST-64QF10-PB- 92855 + CST-64QF10-POD- 92854	MB89F538L	General-purpose EPROM Programmer *10	FLASH-64BCC-32DP- 8LF	MB89535A MB89F538L *1	
Piggyback and evalua- tion (separately avail- able)	tk and evalua- arately avail- 550A DC-P02		General-purpose EPROM Programmer *7	ROM-100TQF-32DP- 8LA	MB89557A	
able) MB89PV550A MQP-100C-P02 (0.5mm, 15 × 15mm) * ⁶			(capable of program- ming to MBM27C1001)	ROM-100SQF-32DP- 8LA2	MB89558A MB89P558A	

	Development Tools										
	Target Microco	ntroller	Fujit	su ICE	Yokogawa Dig	ital Computer ICE *4					
Series name	Product name	Package (Lead pitch, body size)	Probe	Equipment common to series	Pod	Equipment common to series					
	MB89567 MB89567A	LQFP-80P (0.5mm, 12 × 12mm) FPT-80P-M05									
MB89560	MB89567AC MB89567C MB89567H MB89567HC	QFP-80P (0.8mm, 14 × 20mm) FPT-80P-M06	MB2144-202		PF032 (operates 3 to 5V)						
	MB89P568	LQFP-80P (0.65mm, 14 × 14mm) FPT-80P-M11									
MB89570	MB89577	TQFP-100P (0.4mm, 12 × 12mm) FPT-100P-M18	MB2144-203		Not supported						
MD03370	MB89P579A	LQFP-100P (0.5mm, 14 × 14mm) FPT-100P-M05	WD2144-203		Not supported						
MD00500D	MB89583B MB89585B MB89P585B	LQFP-64 (0.5mm, 10 × 10mm) FPT-64P-M03	Cable : MB2144-210A + Header : MB2144-217-01 *5	T	Noteconstant						
MB89580B	MB89589B MB89P589B	LQFP-64 (0.65mm, 12 × 12mm) FPT-64P-M09	Cable : MB2144-210A + Header : MB2144-224-01 * ⁵	• Main unit: MB2141B	Not supported						
MB89580BW	MB89583BW MB89585BW MB89P585BW	LQFP-64 (0.5mm, 10 × 10mm) FPT-64P-M03	Cable : MB2144-210A + Header : MB2144-225-01 *5	Pod : MB2144-508 (operates at 3 to 5V) Emulator debugger software : SOFTUNE RS-232C cable	Not supported	 advice(main unit) : AD200 Dummy target (option) : /DUT 					
MB89600/R	MB89601R MB89603 MB89P601	LQFP-48P (0.5mm, 7 × 7mm) FPT-48P-M05	MB2144-201 or MB2144-202	or LAN cable	PF031 (operates 3 to 5V) or PF032 (operates 3 to 5V)						
	MB89613R MB89615R MB89P625	SH-DIP-64P DIP-64P-M01									
	MB89613R MB89615R	LQFP-64P (0.5mm, 10 × 10mm) FPT-64P-M03	MB2144-201		PF031 (operates 3 to 5V)						
MB89610/R		LQFP-64P (0.65mm, 12 × 12mm) FPT-64P-M09									
	MB89613R MB89615R MB89P625	QFP-64P (1.0mm, 14 × 20mm) FPT-64P-M06	MB2144-202		PF032 (operates 3 to 5V)						

Development Tools		Equipment for Program to OTP/EPROM			
Evaluation Device (Lead pitch, body size)	IC Package Conversion Adapter * ³	Microcontroller Subject to Program	EPROM Programmer	IC Package Conversion Adapter * ³ (for Program to OTP/ EPROM)	Target Microcontroller
	(Converting foot patterns of evaluation device)	Product name			Product name
Piggyback and evalua- tion (separately avail- able) MB89PV560 MQP-80C-P01 (0.8mm, 14 × 20mm) *6	80QF-80QF2-8L-UP 80QF-80SQF-8L-DWN	MB89P568	General-purpose EPROM Programmer *7 (capable of program- ming to MBM27C1001)	ROM-80SQF-32DP-8LA	MB89567 MB89567A MB89567AC MB89567C MB89567H MB89567HC MB89568
	Unnecessary			ROM-80QF-32DP-8LA2	
	80QF-80QF2-8L-UP 80QF-80SQF-8L-DWN			ROM-80QF2-32DP- 8LA2	
Piggyback and evalua- tion (separately avail- able) MB89PV570 MQP-100C-P02 (0.5mm, 15 × 15mm)	100SQF-100TQF-8L	MB89P579A	General-purpose EPROM Programmer *9	ROM2-100TQF2-32DP- 8LA	MB89577 MB89P579A
	Unnecessary			ROM2-100LQF-32DP- 8LA	
OTP evaluation MB89P585B LQFP64 Inplemented in probe header	Unnecessary	MB89P585B		ROM2-64LQF-32DP- 8LA	MB89583B MB89585B MB89P585B
OTP evaluation MB89P589B LQFP64 Inplemented in probe header		MB89P589B		ROM2-64QF2-32DP- 8LA2	MB89589B MB89P589B
OTP evaluation MB89P585BW LQFP64 Inplemented in probe header	Unnecessary	MB89P585BW	*9	ROM2-64LQF-32DP- 8LA	MB89583BW MB89585BW MB89P585BW
Piggyback and evalua- tion (separately avail- able) MB89PV620 MDIP-64C-P02 or MB89PV620 MQP-64C-P01 (1.0mm, 16 × 22mm) *6	Not supported	MB89P601	General-purpose EPROM Programmer *7 (capable of program- ming to MBM27C256A)	ROM-48SQF-28DP-8L	MB89601R MB89603 MB89P601
Piggyback and evalua- tion (separately avail- able) MB89PV620 MDIP-64C-P02 Piggyback and evalua- tion (separately avail- able) MB89PV620 MQP-64C-P01 (1.0mm, 16 × 22mm) *6	Unnecessary	MB89P625 MB89W625	General-purpose EPROM Programmer *7 (capable of programming to MBM27C256A)	ROM-64SD-28DP-8L	MB89613R MB89615R MB89P625
	64SD-64SQF-8L	_			MB89613R MB89615R
	64SD-64QF2-8L	MB89P625		ROM-64QF2-28DP-8L	MB89613R MB89615R MB89P625
	Unnecessary	MB89P625 MB89P627		ROM-64QF-28DP-8L	

		C	Development Tools			
	Target Microco	ntroller	Fujit	su ICE	Yokogawa Digital Computer ICE *4	
Series name	Product name	Package (Lead pitch, body size)	Probe	Equipment common to series	Pod	Equipment common to series
	MB89623R MB89T623 MB89T623R MB89625R MB89T625	SH-DIP-64P DIP-64P-M01 LQFP-64P (0.5mm, 10 × 10mm) FPT-64P-M03 LQFP-64P (0.65mm, 12 × 12mm) FPT-64P-M09	MB2144-201		PF031 (operates 3 to 5V)	
		QFP-64P (1.0mm, 14 × 20mm) FPT-64P-M06	MB2144-202	 Main unit : MB2141B Pod : MB2144-508 (operates at 3 to 5V) Emulator debugger software : SOFTUNE RS-232C cable or LAN cable 	PF032 (operates 3 to 5V)	• advice(main unit) : AD200 • Dummy target (option) : /DUT
MB89620/R	MB89P625 MB89626R MB89T626R MB89627R MB89T627R	SH-DIP-64P DIP-64P-M01 LQFP-64P (0.65mm, 12 × 12mm) FPT-64P-M09	• MB2144-201		PF031 (operates 3 to 5V)	
		QFP-64P (1.0mm, 14 × 20mm) FPT-64P-M06	MB2144-202		PF032 (operates 3 to 5V)	
	MB89P627 MB89P629 MB89628R MB89629R	QFP-64P (1.0mm, 14 × 20mm) FPT-64P-M06	MB2144-202		PF032 (operates 3 to 5V)	
	MB89W625 MB89W627 MB89W629	SH-DIP-64P DIP-64P-M01 SH-DIP-64P DIP-64C-A06	MB2144-201	•	PF031 (operates 3 to 5V)	

ē	
are	Jil
3	Fan
ģ	-
Hai	å
Ĕ	Q
d	25
, d	ш.

Developme	ent Tools	Equip				
Evaluation Device	IC Package Conversion Adapter * ³	Microcontroller Subject to Program	EPROM Programmer	IC Package Conversion Adapter *3	Target Microcontroller	
(Lead pitch, body size)	(Converting foot patterns of evaluation device)	Product name		(for Program to OTP/ EPROM)	Product name	
	Unnecessary	MB89P625/7 MB89W625/7		ROM-64SD-28DP-8L		
Piggyback and evalua- tion (separately avail- able) MB89PV620 MDIP-64C-P02	64SD-64SQF-8L	_		_	MB89623R MB89T623	
	64SD-64QF2-8L	MB89P625		ROM-64QF2-28DP-8L	MB89T623R MB89625R MB89T625	
Piggyback and evalua- tion (separately avail- able) MB89PV620 MQP-64C-P01 (1.0mm, 16 × 22mm) *6	Unnecessary	MB89P625 MB89P627		ROM-64QF-28DP-8L		
Piggyback and evalua- tion (separately avail-	Unnecessary		General-purpose EPROM Programmer *7 (capable of program-	ROM-64SD-28DP-8L	MB89P625 MB89626R MB89T626R MB89627R	
able) MB89PV620 MDIP-64C-P02	64SD-64QF2-8L	MB89P625	ming to MBM27C256A)	ROM-64QF2-28DP-8L		
Piggyback and evalua- tion (separately avail- able) MB89PV620 MQP-64C-P01 (1.0mm, 16 × 22mm) * ⁶	Unnecessary			ROM-64QF-28DP-8L	MB89T627R	
Piggyback and evalua- tion (separately avail- able) MB89PV620 MQP-64C-P01 (1.0mm, 16 × 22mm) *6	Unnecessary	MB89P627 MB89P629		ROM-64QF-28DP-8L	MB89P627 MB89P629 MB89628R MB89629R	
Piggyback and evalua- tion (separately avail-	Onnecessary			ROM-64SD-28DP-8L		
able) MB89PV620 MDIP-64C-P02		MB89W625 MB89W627 MB89W629		ROM-64SD-28DP-8L	MB89W625 MB89W627 MB89W629	

		٢	Development Tools			
Target Microcontroller			Fujit	su ICE	Yokogawa Dig	ital Computer ICE *4
Series name	Product name Product name body size)		Probe	Equipment common to series	Pod	Equipment common to series
	MB89635	SH-DIP-64P DIP-64P-M01 LQFP-64P	MB2144-201		PF031 (operates 3 to	
	MB89635R MB89T635 MB89T635R MB89636R	(0.65mm, 12 × 12mm) FPT-64P-M09			5V)	
	MB89T636R MB89637 MB89637R MB89T637R	QFP-64P (1.0mm, 14 × 20mm) FPT-64P-M06	MB2144-202		PF032 (operates 3 to 5V)	
MB89630/R		SH-DIP-64P DIP-64P-M01	MB2144-201		PF031 (operates 3 to 5V)	
	MB89P637	QFP-64P (1.0mm, 14 × 20mm) FPT-64P-M06	MB2144-202	• Main unit: MB2141B	PF032 (operates 3 to 5V)	 advice(main unit) : AD200 Dummy target (option) : /DUT
	MB89W637	SH-DIP-64C DIP-64C-A06	MB2144-201	 Pod : MB2144-508 (operates at 3 to 5V) Emulator debugger software : SOFTUNE 	PF031 (operates 3 to 5V)	
MB89640	MB89643 MB89645 MB89646	QFP-80P (0.8mm, 14 × 20mm) FPT-80P-M06	MB2144-202	• RS-232C cable or LAN cable	PF032 (operates 3 to	
	MB89647 MB89P647	LQFP-80P (0.65mm, 14 × 14mm) FPT-80P-M11	WD21777-202		5V)	
MB89650AR	MB89653AR MB89655AR MB89656AR	QFP-100P (0.65mm, 14 × 20mm) FPT-100P-M06	MB2144-203		PF034 (operates 3 to	
	MB89657AR MB89P657A	LQFP-100P (0.5mm, 14 × 14mm) FPT-100P-M05			5V)	
	MB89663/R MB89665/R MB89P665	SH-DIP-64P DIP-64P-M01	Cable : MB2144-210A +		Not supported	
MB89660/R	MB89W665	SH-DIP-64C DIP-64C-A06	Header : MB2144-216-01			
N/000600/R	MB89663/R MB89665/R MB89P665	QFP-64P (1.0mm, 14 × 20mm) FPT-64P-M06	Cable : MB2144-210A +		Not supported	
	MB89W665	QFP-64C (1.0mm, 14 × 20mm) FPT-64C-A02	Header : MB2144-215-01 * ⁵ (for QFP-64P)		Not supported	

Developme	ent Tools	Equip			
Evaluation Device (Lead pitch, body size)	IC Package Conversion Adapter * ³ (Converting foot	Microcontroller Subject to Program	EPROM Programmer	IC Package Conversion Adapter * ³ (for Program to OTP/	Target Microcontroller
body sizer	patterns of evaluation device)	Product name		EPROM)	Product name
Piggyback and evalua- tion (separately avail- able)	Unnecessary	MB89P637 MB89W637		ROM-64SD-28DP-8L	· MB89635
MB89PV630 MDIP-64C-P02	64SD-64QF2-8L	_		_	MB89635R MB89T635 MB89T635R
Piggyback and evalua- tion (separately avail- able) MB89PV630 MQP-64C-P01 (1.0mm, 16 × 22mm) *6	Unnecessary	MB89P637		ROM-64QF-28DP-8L	MB89636R MB89T636R MB89637 MB89637R MB89T637R
Piggyback and evalua- tion (separately avail- able) MB89PV630 MDIP-64C-P02	Unnecessary		General-purpose EPROM Programmer (capable of program- ming to MBM27C256A)	ROM-64SD-28DP-8L	
Piggyback and evalua- tion (separately avail- able) MB89PV630 MQP-64C-P01 (1.0mm, 16 × 22mm) * ⁶	Unnecessary	MB89P637		ROM-64QF-28DP-8L	MB89P637
Piggyback and evalua- tion (separately avail- able) MB89PV630 MDIP-64C-P02	Unnecessary	MB89W637		ROM-64SD-28DP-8L	MB89W637
Piggyback and evalua- tion (separately avail- able)	Unnecessary			ROM-80QF-28DP-8L2	MB89643 MB89645 MB89646
MBŚ9PV640 MQP-80C-P01 (0.8mm, 16 × 22mm) *6	80QF-80QF2-8L-UP 80QF-80QF2-8L-DWN	MB89P647		ROM-80QF2-28DP-8L	MB89647 MB89P647 MB89P647
Piggyback and evalua- tion (separately avail- able)	100SQF-100QF-8L	MB89P657A		ROM-100QF-28DP-8L2	MB89653AR MB89655AR MB89656AR
MB89PV650A MQP-100C-P02 (0.5mm, 15 × 15mm) *6	Unnecessary	MD091 007A	General-purpose EPROM Programmer (capable of program-	ROM-100SQF-28DP-8L	MB89657AR MB89P657A
OTP evaluation MB89P665 SH-DIP-64P	Unnecessary	MB89P665	ming to MBM27C256A)	ROM-64SD-28DP-8L	MB89663/R MB89665/R MB89P665
Inplemented in probe header	Chinobosodiy	MB89W665		ROM-64SD-28DP-8L	MB89W665
OTP evaluation MB89P665 QFP-64P	Unnecessary	MB89P665		ROM-64QF-28DP-8L	MB89663/R MB89665/R MB89P665
Inplemented in probe header		MB89W665		ROM-64QF-28DP-8L5	MB89W665

		I	Development Tools			
	Target Microcontroller			su ICE	Yokogawa Digital Computer ICE *4	
Series name	Product name	Package (Lead pitch, body size)	Probe	Equipment common to series	Pod	Equipment common to series
MB89670/	MB89673 MB89673R MB89673AR MB89675R	QFP-80P (0.8mm, 14 × 20mm) FPT-80P-M06	MB2144-202		PF032 (operates 3 to	
MB89670A	MB89675AR MB89677A MB89677AR MB89P677A	LQFP-80P (0.65mm, 14 × 14mm) FPT-80P-M11			5V)	
	MB89689	LQFP-100P (0.5mm, 14 × 14mm) FPT-100P-M05				
MB89680	MB89P689	QFP-100P (0.65mm, 14 × 20mm) FPT-100P-M06	MB2144-202		PF032 (operates 3 to 5V)	_
	MB89W689	QFP-100C (0.65mm, 14 × 20mm) FPT-100C-A02				
MB89800	MB89803 MB89805	QFP-100P (0.65mm, 14 × 20mm) FPT-100P-M06	MB2144-203	MB2144-203 • Main unit : MB2141B	PF034 (operates 3 to 5V)	
	MB89P808	LQFP-100P (0.5mm, 14 × 14mm) FPT-100P-M05				
MB89810A	MB89816A MB89P817A	QFP-64P (1.0mm, 14 × 20mm) FPT-64C-M06	Cable : MB2144-210A + Header : MB2144-214-01A	 Pod : MB2144-508 (operates at 3 to 5V) Emulator debugger software : SOFTUNE 	Not supported	 advice(main unit): AD200 Dummy target (option): /DUT
MB89820	MB89821 MB89823 MB89P825	LQFP-80P (0.65mm, 14 × 14mm) FPT-80P-M11	MB2144-202	 RS-232C cable or LAN cable 	PF032 (operates 3 to 5V)	
	MB89855A MB89855R MB89P857	QFP-64P (1.0mm, 14 × 20mm) FPT-64P-M06				
	MB89W857	QFP-64C (1.0mm, 14 × 20mm) FPT-64C-A02	Cable :			
MB89850	MB89855 MB89855A MB89855R MB89T855 MB89T855 MB89857 MB89P857	SH-DIP-64P DIP-64P-M01	MB2144-210A + Header : MB2144-212-01A		PF026	
	MB89W857	SH-DIP-64C DIP-64C-A06				
MB89863	MB89863	QFP-48P (0.8mm, 10 × 10mm) FPT-48P-M04	Cable : MB2144-210A + Header : MB2144-212-01A		PF026	

Developme	nt Tools	Equip			
Evaluation Device (Lead pitch,	IC Package Conversion Adapter * ³ (Converting foot	Microcontroller Subject to Program	EPROM Programmer	IC Package Conversion Adapter * ³ (for Program to OTP/	Target Microcontroller
body size)	patterns of evaluation device)	Product name		EPROM)	Product name
Piggyback and evalua- tion (separately avail- able)	Unnecessary	MB89P677A	General-purpose EPROM Programmer	ROM-80QF-28DP-8L2	MB89673 MB89673R MB89673AR MB89675R
MB89PV670A MQP-80C-P01 (0.8mm, 16 × 22mm) * ⁶	80QF-80QF2-8L-UP 80QF-80QF2-8L-DWN		(capable of program- ming to MBM27C256A)	ROM-80QF2-28DP-8L	MB89675AR MB89677A MB89677AR MB89P677A
Piggyback and evalua-	Not supported			ROM-100SQF-32DP- 8LA	MB89689
tion (separately avail- able) MB89PV680 MQP-100C-P01	Unnecessary	MB89P689 MB89W689		ROM-100QF-32DP-8LA	MB89P689
(0.65mm, 16 × 22mm) *6	Unnecessary		General-purpose EPROM Programmer * ⁷ (capable of program- ming to MBM27C1001)	ROM-100QF-32DP-8LA	MB89W689
Piggyback and evalua- tion (separately avail- able)	100SQF-100TQF-8L	MB89P808		ROM-100QF-32DP- 8LA2	MB89803 MB89805
MB89PV800 MQP-100C-P02 (0.5mm, 15 × 15mm)	Unnecessary			ROM-100SQF-32DP- 8LA3	MB89P808
OTP evaluation MB89P817 QFP-64P (1.00mm, 14 × 20mm) Inplemented in probe header	Unnecessary	MB89P817A		ROM-64QF-28DP-8L	MB89816A MB89P817A
Piggyback and evalua- tion (separately avail- able) MB89PV820 MQP-80C-P01 (0.8mm, 16 × 22mm) *6	Not supported	MB89P825		ROM-80QF2-28DP-8L3	MB89821 MB89823 MB89P825
	64SD-64QF-8L	MB89P857	General-purpose	ROM-64QF-28DP-8L	MB89855A MB89855R MB89P857
OTP evaluation	043D-04QF-8L	MB89W857	EPROM Programmer (capable of program- ming to MBM27C256A)	ROM-64QF-28DP-8L5	MB89W857
MB89P857 SH-DIP-64P Inplemented in probe header	MB89P857 Unnecessary			ROM-64SD-28DP-8L	MB89855 MB89855A MB89855R MB898555 MB89857 MB89857
		MB89P857 MB89W857			MB89W857
OTP evaluation MB89P857 SH-DIP-64P Inplemented in probe header	64SD-48QF-8L	MB89W857		ROM-64SD-28DP-8L	MB89863

Development Tools						
	Target Microco	ntroller	Fujit	su ICE	Yokogawa Dig	ital Computer ICE *4
Series name	Product name	Package (Lead pitch, body size)	Probe	Equipment common to series	Pod	Equipment common to series
MB89860	MB89865 MB89867 MB89P867	QFP-80P (0.8mm, 14 × 20mm) FPT-80P-M06	Cable : MB2144-210A +		Net supported	
MD09000	MB89W867	QFP-80C (0.8mm, 14 × 20mm) FPT-80C-A02	Header : MB2144-211-01A (for QFP-80 * ⁵)		Not supported	
MB89870	MB89875	QFP-80P (0.8mm, 14 × 20mm) FPT-80P-M06	MB2144-202		PF032 (operates 3 to	
101009070	MB89P875	LQFP-80P (0.5mm, 12 × 12mm) FPT-80P-M05	WB2144*202		5V)	
MB89890	MB89898 MB89899 MB89P899	QFP-100 (0.65mm, 14 × 20mm) FPT-100P-M06	MB2144-202		PF032 (operates 3 to 5V)	
MB89910	MB89913 MB89915	SH-DIP-48P (13.8 × 43.69mm) DIP-48P-M01	MB2144-201	Main unit : MB2141B Pod : MB2144-508 (operates at 3 to 5V)	PF031 (operates 3 to	
	MB89P915	QFP-48P *2 (0.8mm, 12 × 12mm) FPT-48P-M15			5V)	• advice(main unit) : AD200
MB89920	MB89923 MB89925 MB89P928	QFP-80P (0.8mm, 14 × 20mm) FPT-80P-M06	MB2144-202	Emulator debugger software : SOFTUNE RS-232C cable or LAN cable	PPF032 (operates 3 to 5V)	• • Dummy target (option) : /DUT
MB89930A/B	MB89935B MB89P935B	SSOP-30 (0.65mm, 5.6 × 9.7mm) FPT-30P-M02	MB2144-203		PF034 (operates 3 to 5V)	
MB89940	MB89943 MB89945 MB89P945	QFP-48P (0.8mm, 12 × 12mm) FPT-48P-M16	MB2144-203		PF034 (operates 3 to 5V)	
MB89950	MB89951 MB89953 MB89953A MB89P955	LQFP-64 (0.65mm, 12 × 12mm) FPT-64P-M09	MB2144-202		PF032 (operates 3 to 5V)	

Developme	nt Tools	Equip			
Evaluation Device (Lead pitch,	IC Package Conversion Adapter *3	Microcontroller Subject to Program	EPROM Programmer	IC Package Conversion Adapter *3	Target Microcontroller
body size)	(Converting foot patterns of evaluation device)	Product name		(for Program to OTP/ EPROM)	Product name
OTP evaluation MB89P867 QFP-80P	Unnecessary	MB89P867		ROM-80QF-28DP-8L2	MB89865 MB89867 MB89P867
(14 × 20mm) Inplemented in probe header		MB89W867	General-purpose EPROM Programmer		MB89W867
Piggyback and evalua- tion (separately available)	Unnecessary	MB89P875	(capable of program- ming to MBM27C256A)	ROM-80QF-28DP-8L3	MB89875
MB89PV870 MQP-80C-P01 (0.8mm, 16 × 22mm) *6	Not supported	MD09F073		ROM-80SQF-28DP-8L	MB89P875
Piggyback and evalua- tion (separately available) MB89PV890 MQP-100C-P01 (0.65mm, 16 × 22mm) *6	Unnecessary	MB89P899	General-purpose EPROM Programmer (capable of program- ming to MBM27C1001)	ROM-100QF-32DP-8LA	MB89898 MB89899 MB89P899
Piggyback and evalua- tion (separately available)	64SD-48SD-8L2	MB89P915	General-purpose EPROM	ROM-48SD-28DP-8L	MB89913 MB89915
MB89PV910 MDIP-64C-P02	Not supported		Programmer ^{*8}	ROM-48QF-28DP-8L2	MB89P915
Piggyback and evalua- tion (separately available) MB89PV920 MQP-80C-P01 (0.8mm, 16 × 22mm) * ⁶	Unnecessary	MB89P928	General-purpose EPROM Programmer (capable of program- ming to MBM27C1001)	ROM-80QF-32DP-8LA	MB89923 MB89925 MB89P928
Piggyback and evalua- tion (separately available) MB89PV930A MQP-48C-P01 (0.8mm, 15 × 15mm) *6	48QF-30SOP-8L	MB89P935B	Serial writer : Yokogawa Digital Computer Corpo- ration	ROM3-FPT30M02-8L	MB89935B MB89P935B
Piggyback and evalua- tion (separately available) MB89PV940 MQP-48C-P01 (0.8mm, 15 × 15mm) * ⁶	Unnecessary	MB89P945	General-purpose EPROM Programmer *7	ROM-48QF-28DP-8L3	MB89943 MB89945 MB89P945
Piggyback and evalua- tion (separately available) MB89PV950 MQP-64C-P01 (1.0mm, 16 × 22mm)	Not supported	MB89P955	(capable of program- ming to MBM27C256A)	ROM-64QF2-28DP-8L3	MB89951 MB89953 MB89953A MB89P955

- *1 : Under development
- *2 : Being planned *3 : The IC package conversion adapter is provided by Sunhayato Corp. Contact details Sales Info:
- Sales Info: Advanced Interconnectics: URL: http://advintcorp.com *4 : Contact details: Yokogawa Digital Computer Corporation TEL(81-42)333-6222 FAX(81-42)352-6107 *5 : For QFP-48 : TQ-PACK048SA and TQ-SOCKET048SAG (each provided) For QFP-64 : TQ-PACK060RZ and TQ-SOCKET064RZG (each provided) For LQFP-64 : TQ-PACK064SD and TQ-SOCKET064SD (each provided) For QFP-64 (MB89F589B) : NQPACK064SB and HQPACK064SB140 (each provided) For QFP-80 : TQ-PACK080SA and TQ-SOCKET080RAZ (each provided)

Support Hardware for F²MC-8L Family

Developme	ent Tools	Equip			
Evaluation Device	IC Package Conversion Adapter *3	Microcontroller Subject to Program		IC Package Conversion Adapter *3	Target Microcontroller
(Lead pitch, body size)	(Converting foot patterns of evaluation device)	Product name	EPROM Programmer	(for Program to OTP/ EPROM)	Product name
	48QF-48SQF-8L-UP + 48QF-48SQF-8L- DWN			ROM2-48LQF-32DP- 8LA	
Piggyback and evalua- tion (separately available)	Unnecessary	MB89P965A	General-purpose EPROM Programmer '9	ROM2-48QF-32DP-8LA	MB89965 MB89965C MB89P965A
MB89PV960 MQP-48C-P01 (0.8mm, 15 × 15mm) *6	Unnecessary			ROM2-48QF2-32DP- 8LA	
	Not supported	MB89F969A	General-purpose EPROM Programmer ^{*10}	FLASH-64QF2-32DP- 8LF	MB89F969A
Piggyback and evalua- tion (separately available)	Not supported	MB89P985	General-purpose EPROM Programmer (capable of programming to MBM27C256A)	ROM-64QF2-28DP-8L4	MB89983 MB89P985
MB89PV980 MQP-64C-P01 (1.0mm, 16 × 22mm)	Not supported			ROM-64SQF-28DP-8L3	
Piggyback and evalua- tion (separately available)	48QF-28SOP-8L	MB89P195	General-purpose	ROM-28SOP-28DP-8L	MB89997 MB89P195
№89РV190 MQP-48C-P01 (0.8mm, 15 × 15mm)	48QF-28SD-8L	_	EPROM Programmer *8	_	MB89997

*6 : It should be noted that there is a slight difference in footprint size of mass-produced packages. therefore, caution is required in designing the footprint of the print board. *7 : Recommended EPROM programmer for OTP/EPROM microcontroller

•UNISITE, 3900, 2900; Contact detailes: Data I/O TEL(81-3)3779-2151

• MODELs 1890A and 1891; Contact detailes: Minato Electronics Inc. TEL(81)45-591-5611

• R4945, R4949A; Contact detailes: Advantest URL: http://www.advantest.co.jp/index-e.html

*8 : Recommended EPROM programmer for MB89P195/P195A, MB89P915

MODEL 1890A(Ver. 2.1 or higher)+OU910(Ver. 4.07 or higher); Contact detailes: Minato Electronics Inc. TEL(81)45-591-5611 • AF9708, AF9709, AF9723; Contact detailes: Ando Electric TEL(81)44-549-7300

*9 : Recommended EPROM programmer

• MODEL 1890A(Ver. 2.8 or higher)+OU-910(Ver. 4.32t1 or higher) is requited 3 V board (ML 01-781) ;Contact detailes: Minato Electronics Inc. TEL(81)45-591-5611

• AF9708, AF9709, AF9723; Contact detailes: Ando Eletric Co., Ltd.

TEL(81)44-549-7300

*10 : Recommended EPROM programmer

• MODEL 1890A+OU-910(Ver. 4.32t1 or higher); Contact detailes: Minato Electronics Inc. TEL(81)45-591-5611

A conversion board (H910-1148) is required.

• AF9708(Ver. 1.60P or higher), ÁF9709(Ver. 1.60P or higher); Contact detailes: Ando Electric Co., Ltd. TEL(81)44-549-7300

		Developn	nent Tools		
	Target Mi	crocontroller	Fujitsu ICE		
Series name	Product name	Package (Lead pitch, body size)	Probe	Main unit, Other	
MB90610A	MB90611A	QFP-100 (0.65mm, 14 × 20mm) FPT-100P-M06	MB2132-464 *5 or MB2132-457 *4		
MB300TOA	MB90613A	LQFP-100 (0.5mm, 14 × 14mm) FPT-100P-M05	MB2132-496 * ⁵ or MB2132-457 + 100QF-100SQF-16F * ³	• Main unit : MB2147-01	
MB90620A	MB90622A MB90623A MB90P623A	LQFP-100 (0.5mm, 14 × 14mm) FPT-100P-M05	MB2132-496 *5 or MB2132-457 + 100QF-100SQF-16F *3	• Adaptor : MB2147-10	
MB90630A	MB90632A MB90634A	QFP-100 (0.65mm, 14 × 20mm) FPT-100P-M06	MB2132-464 *5 or MB2132-457 *4	 Evaluation device : separately available 	
WID90030A	MB90P634A	LQFP-100 (0.5mm, 14 × 14mm) FPT-100P-M05	MB2132-496 *5 or MB2132-457 + 100QF-100SQF-16F *3	Emulator debugger software :	
MD006404	MB90641A	QFP-100 (0.65mm, 14 × 20mm) FPT-100P-M06	MB2132-464 * ⁵ or MB2132-457 * ⁴	• RS-232C cable	
MB90640A	MB90P641A	LQFP-100 (0.5mm, 14 × 14mm) FPT-100P-M05	MB2132-496 *5 or MB2132-457 + 100QF-100SQF-16F *3	or USB cable	
	MB90652A MB90653A	QFP-100 (0.65mm, 14 × 20mm) FPT-100P-M06	MB2132-464 *5	or LAN cable	
MB90650A	MB90P653A MB90654A MB90F654A	LQFP-100 (0.5mm, 14 × 14mm) FPT-100P-M05	MB2132-496 *5	or • Main unit : MB2141B	
	MB90662A	LQFP-64 (0.65mm, 12 × 12mm) FPT-64P-M9	MB2132-433 + 64SD-64QF2-8L *3	• Pod : MB2145-507	
MB90660A	MB90663A MB90P663A	SHDIP-64 DIP-64P-M01	MB2132-433	 Evaluation device : separately available 	
	MB90671 MB90672	QFP-80 (0.8mm, 14 × 20mm) FPT-80P-M06	MB2132-454 *4	 Emulator debugger software : 	
MB90670	MB90673 MB90T673 MB90P673	LQFP-80 (0.5mm, 12 × 12mm) FPT-80P-M05	MB2132-444 *5	SOFTUNE • RS-232C cable	
MD00075	MB90676 MB90677	QFP-100 (0.65mm, 14 × 20mm) FPT-100P-M06	MB2132-464 *5 or MB2132-457 *4	or LAN cable	
MB90675	MB90678 MB90T678 MB90P678	LQFP-100 (0.5mm, 14 × 14mm) FPT-100P-M05	MB2132-496 *5 or MB2132-457 + 100QF-100SQF-16F *3		

Contact details for information on tool vender tools: Yokogawa Digital Computer Corporation;

Email: info@advice.ydc.co.jp

TEL(81-423)33-6222; FAX(81-423)52-6107 Website: http://www.ydc.co.jp/advice

*1 : Under development

*2 : Being planned

*3 : The IC package conversion adapter provided by Sunhayato is required for connecting the probe cable (separately available). 100QF-100SQF-16F : For QFP-100 (0.65mm, 14 × 20mm) to SQFP-100 (0.5mm, 14 × 14mm) 64SD-64QF2-8L : For SHDIP-64 to QFP-64

Sales Info: Advanced Interconnectics http://advintcorp.com

*4 : The Yamaichi Electronics IC socket is always required for connecting each probe cable (separately available).

IC149-080-012-S5 for QFP-80 (lead pitch : 0.8mm, body size : 14 × 20mm)

IC149-100-_14-S5 (_ = "0" positioning post unavailable, _ = "1" positioning post available) for QFP-100 (lead pitch : 0.65mm, body size : 14 × 20mm)

IC149-120K-13449-_ (_ = "0" positioning post unavailable, _ = "1" positioning post available) for QFP-120 (lead pitch : 0.8mm, body size : 28×28 mm)

Sales Info:

USA: Yamaichi Electronics Inc. TEL(408)4520797
 Europe Denmark: WImatok A.S. TEL(65)351446

ре	Denmark:	Wlmatok A.S. TEL(65)351446
	England:	Radiatron Components Ltd. TEL(01)8911221
	-	AB Connector Ltd. TEL(0604)712000
	Finland:	Dualtek Oy TEL(80)8019911
	France:	Manudax-France TEL(1)4342-2050
	Germany:	Macrotron AG TEL(089)4208148
		Glyn GmbH TEL:(49)61278077
		Connector Service GmbH TEL:(089)429277
	Italy:	Eurosab International s.r.I TEL(02)93169781
	Spain:	S.A Generalde Imporciones Electronicas TEL(1)416-92-61

	Deve	elopment Tools		Equip	ment for program	n to OTP/EPROM	
Yoko	gawa Digital	Computer ICE	Evaluation device	Microcontro Iler subject Program	EPROM	IC Package Conversion Adapter (for program to OTP/	Target Microcontroller
Pod	Conversion Adapter	Main unit, Other	device	Product name	programmer	EPROM)	Product name
PF455	QF455		MB90V610A				MB90611A
PF455			(PGA-256C)				MB90613A
PF453	—		MB90V620A (PGA-256C)	MB90P623A		ROM-100SQF-32DP-16L	MB90622A MB90623A MB90P623A
PF452	QF452		MB90V630A	MB90P634A		ROM-100QF-32DP-16L	MB90632A MB90634A MB90P634A
PF452			(PGA-256C) vice jain unit) :	(PGA-256C)		ROM-100SQF-32DP-16L	
PF456	QF456	 advice (main unit) : AD200 		-256C) MB90P64TA		ROM-100QF-32DP- FMC16F	MB90641A MB90P641A
PF456		• Dummy target (option) : /DUT	(PGA-256C)		General-pur- pose EPROM	ROM-100SQF-32DP- FMC16F	
PF457	QF457	• Evaluation chip	MB90V650A MB00D		Programmer (capable of Programming	ROM-100QF-32DP-16L	MB90652A MB90653A
PF457	_	: attached • Emulator debugger soft-	(PGA-256C)	(PGA-256C) MB90P653A	to MBM27C1000)	ROM-100SQF-32DP-16L	MB90P653A MB90654A MB90F654A
PF454	—	ware : micro VIEW-G	MB90V660A	MB90P663A		ROM-64QF-32DP-16L	MB90662A MB90663A
PF454	F454		(PGA-256C)	WID90F003A		ROM-64SD-32DP-16L	MB90663A MB90P663A
PF450A			MB90V670	110000070		ROM-80QF-32DP-16L	MB90671 MB90672
PF450A	QF450	•	(PGA-256C)	MB90P673		ROM-80SQF-32DP-16L	MB90673 MB90T673 MB90P673
PF451	QF451		MB90V670			ROM-100QF-32DP-16L	MB90676 MB90677
PF451	—		(PGA-256C)	MB90P678		ROM-100SQF-32DP-16L	MB90678 MB90T678 MB90P678

Sweden:

Bexab Electronics TEL(08)7680560

Asia

Korea:

Taiwan:

Switzerland: Slcovend AG TEL(01)8303161

Yamco Electronics Pte Ltd. TEL(336)6522 Singapore: Asia Yamaichi Electronics, Inc. TEL(02)482-7263

Sing Way Co. TEL(02)718-5971

Joung Lai Trading Co. Ltd. TEL(02)754-1022

For IC sockets, it should be noted that there is a slight difference in footprint size between these and other mass-produced packages. Therefore, caution is required in designing the footprint of the print board.

*5: TQPACK and NQPACK required for the connecting target of probe cable: NQPACK064SB and HQPACK064SB140 (each provided) for QFP-64 (lead pitch: 0.65mm; body size: 12 × 12 mm) TQPACK080SD and TQSOCKET080SDG (available separately) for LQFP-80 (lead pitch: 0.5 mm; body size: 12 × 12 mm) NQPACK100RB and HQPACK100RB179 (each provided) for QFP-100 (lead pitch: 0.5 mm; body size: 14 × 20 mm) NQPACK100SD and HQPACK100SD (each provided) for QFP-100 (lead pitch: 0.5mm; body size: 14 × 14 mm) NQPACK120SD220 and HQPACK120SD226 (each provided) for QFP-120 (lead pitch: 0.5 mm; body size: 20 × 20 mm) TQPACK120/144SD and TQSOCKET120/144SDP (each provided) for QFP-120 (lead pitch: 0.5 mm; body size: 20 × 20 mm) NQPACK120SD and HQPACK120SD (each provided) for QFP-120 (lead pitch: 0.5 mm; body size: 16 × 16 mm) NQPACK120SD and HQPACK120SD (each provided) for QFP-120 (lead pitch: 0.4 mm; body size: 14 × 14 mm) Caution: For the TQPACK and NQPACK, it should be noted that there is a slight difference in footprint size between these and other mass-produced packages other mass-produced packages.

Therefore, caution is required in designing the footprint of the print board.

Sales Info:

• USA:

- Europe Germany:

fo: Daimaru New York Co. TEL(212)575-0820/0821 OESS Co. Head Office TEL(201)288-4422 OESS Co. Los Angeles Office TEL(714)220-1878 OESS Co. San Jose Office TEL(408)441-1855 e Germany: OESS GmbH TEL(06106)75013 Hong Kong: Daimaru Kogyo,Ltd. Hong Kong Office TEL(852)8939457/8939108 Singapore: Daimaru Kogyo,Ltd. Singapore Office TEL(65)2251636 Asia

			Development To	ools		
	Target Microo	controller	Fujitsu ICE		Yokogawa Digital Computer ICE (advice)	
Series name	Product name	Package (Lead pitch, body size)	Probe	Main unit, other	Pod	Main unit, other
MD00220	MB90333 *1	LQFP-120P (0.4 mm, 14 × 14 mm) FPT-120P-M05	MB2132-491 *5		Not supported	Not supported
MB90330	MB90F334 *1	LQFP-120P (0.5 mm, 16 × 16 mm) FPT-120P-M21 (Under planning)	Under planning		Not supported	Not supported
MB90335	MB90337 *1 MB90F337 *1	LQFP-64P (0.65 mm, 12 × 12 mm) FPT-64P-M09	MB2132-493 *5		Not supported	Not supported
	MB90341 *2 MB90341S *2 MB90341C *2 MB90341C *2 MB90342S *2 MB90342S *2 MB90342S *2 MB90F342C *2 MB90F342C *2 MB90F342C *2 MB90F342C *2	LQFP-100P (0.5 mm, 14 × 14 mm) FPT-100P-M05	MB2147-581 *5		Not supported	Not supported
MB90340	MB907342CS - MB90343 *2 MB90343S *2 MB90343C *2 MB90344C *2 MB90344S *2 MB90344C *2 MB907344C *2 MB90F344C *2 MB90F344C *2 MB90F344C *2	QFP-100P (0.65 mm, 14 × 20 mm) FPT-100P-M06	MB2147-582 *5	 Main unit : MB2147-01 Adaptor board : MB2147-10 Evaluation device : separately available Emulator debugger software : SOFTUNE RS-232C cable or USB cable or 	Not supported	Not supported
MD00245	MB90346 *1 MB90346S *1 MB90346C *1 MB90346CS *1 MB90347 *1 MB90347C *1 MB90347C *1 MB90347C *1 MB90F347 *1	LQFP-100P (0.5 mm, 14 × 14 mm) FPT-100P-M05	MB2147-581 *5	LAN cable	Not supported	Not supported
MB90345	MB90F347C *1 MB90F347CS *1 MB90348 *2 MB90348C *2 MB90348CS *2 MB90349 *2 MB90349 *2 MB90349 *2 MB90349C *2 MB90349CS *2	QFP-100P (0.65 mm, 14 × 20 mm) FPT-100P-M06	MB2147-582 *5		Not supported	Not supported
MB90370	MB90372 MB90F372	LQFP-144P (0.4mm, 16 × 16mm) FPT-144P-M12	MB2132-471		Not supported	Not supported
MB90385	MB90387 MB90387S MB90F387 MB90F387S	LQFP-48P (0.5mm, 7 × 7mm) FPT-48P-M26	MB2132-466 *5		Not supported	Not supported

Development		Equipment for Progr	am to FLASH/OTP/EPROM		Target
Tools	Microcontroller subject Program	Paralle	l Programmer	Serial Programmer	Microcontroller
Evaluation Device	Product name	Programmer (manufacturer)	IC Package Conversion Adapter (for program)	Programmer (manufacture)	Product name
MB90V330	MB90F334 LQFP-120P (0.4 mm pitch)	- Ando Electric	Under development		MB90333
(PGA-299C)	MB90F334 LQFP-120P (0.5 mm pitch)				MB90F334
MB90V330 (PGA-299C)	MB90F337 LQFP-64P	Ando Electric	Under development		MB90337 MB90F337
MB90V340 (PGA-299C, clock 1-system)	MB90F347PFV MB90F347SPFV LQFP-100P	Ando Electric	TEF110-328F13AP-2 *8		MB90341 *2 MB90341S *2 MB90341C *2 MB90341C *2 MB90342S *2 MB90342S *2 MB90342C *2 MB907342 *2 MB90F342 *2 MB90F342 *2 MB90F342C *2 MB90F342C *2
clock 1-system) MB90V340S (PGA-299C clock 2-system)	MB90F347PF MB90F347SPF QFP-100P	Ando Electric TEF110-328F12AP-2 *8 Comput Ando Electric TEF110-328F12AP-2 *8 various microc		Yokogawa Digital Computer • Main unit: AF2xx • Control modules compatible with various microcontrollers • Other options	MB90343 *2 MB90343S *2 MB90343C *2 MB90344C *2 MB90344 *2 MB90344 *2 MB90344C *2 MB907344C *2 MB90F344S *2 MB90F344S *2 MB90F344C *2 MB90F344C *2
MB90V340 (PGA-299C, clock 1-system)	MB90F347PFV MB90F347SPFV LQFP-100P	Ando Electric	TEF110-328F13AP-2 *8		MB90346 *1 MB90346S *1 MB90346C *1 MB90346CS *1 MB90347 *1 MB90347C *1 MB90347C *1 MB90347CS *1 MB90F347 *1 MB90F347 *1
MB90V340S (PGA-299C clock 2-system)	MB90F347PF MB90F347SPF QFP-100P	Ando Electric	TEF110-328F12AP-2 *8		MB90F347C *1 MB90F347CS *1 MB90348 *2 MB90348C *2 MB90348C *2 MB90348C *2 MB90349 *2 MB90349 *2 MB90349 *2 MB90349C *2 MB90349C *2
MB90V370 (PGA-256C)	MB90F372 LQFP-144P	Ando Electric	TE110-372F17AP *8	Not supported	MB90372 MB90F372
MB90V495G (PGA-256C)	MB90F387 MB90F387S LQFP-48	Ando Electric	TEF110-387F15AP-2 *8	Not supported	MB90387 MB90387S MB90F387S MB90F387

			Development To	ools			
	Target Microo	controller		Fujitsu ICE		tal Computer ICE vice)	
Series name	Product name	Package (Lead pitch, body size)	Probe	Main unit, other	Pod	Main unit, other	
MB90390	MB90F394H *1	LQFP-120P (0.5mm, 16 × 16mm) FPT-120P-M21	MB2132-469 *5	Main unit : MB2147-01 Adaptor board : MB2147-20 Evaluation device : (separately available) RS-232C cable or USB cable or LAN cable Emulator debugger software : SOFTUNE	Not supported	Not supported	
MB90M405	MB90M407 MB90M408 MB90MF408	QFP-100P (0.65mm, 14 × 20mm) FPT-100P-M06	MB2132-464 *5		Not supported		
MB90420G	MB90423GA MB90423GB MB90423GC MB90F423GA MB90F423GB MB90F423GC MB90427GA MB90427GB	QFP-100P (0.65mm, 14 × 20mm) FPT-100P-M06	MB2132-464 *5		PF503		
MB90425G	MB90427GC MB90428GA MB90428GB MB90428GC MB90F428GC MB90F428GB MB90F428GC	LQFP-100P (0.5mm, 14 × 14mm) FPT-100P-M05	MB2132-496 *5		PF503-HS1	• advice (main unit) : AD-250 or AD200B-S86/ 89	
MEggalar	MB90437L MB90437LS MB90438L MB90438LS MB90439	QFP-100P (0.65mm, 14 × 20mm) FPT-100P-M06	MB2132-464 *5 or MB2132-457 *4	Evaluation device : separately available Emulator debugger soft- ware : SOFTUNE RS-232C cable or	PF504	 Dummy target (option) : /DUT Evaluation device : attached Emulator debugger soft- ware : micro VIEW-G 	
MB90435	MB90439S MB90F438L MB90F438LS MB90F439 MB90F439S	LQFP-100P (0.5mm, 14 × 14mm) FPT-100P-M05	MB2132-496 *5 or MB2132-457 + 100QF- 100SQF-16F *3		PF504-HS1		
MB90440G	MB90443G *1 MB90F443G	QFP-100P (0.65mm, 14 × 20mm) FPT-100P-M06	MB2132-464 *5		Not supported		
MB90455	MB90455 MB90455S MB90456S MB90456S MB90457S MB90F456S MB90F456S MB90F456S MB90F457 MB90F457S	LQFP-48P (0.5mm, 7 × 7mm) FPT-48P-M26	MB2132-466 *5		Not supported	Not supported	

Development		Equipment for Progra	am to FLASH/OTP/EPROM		Target
Tools	Microcontroller subject Program	Parallel	Programmer	Serial Programmer	Microcontroller
Evaluation Device	Product name	Programmer (manufacturer)	IC Package Conversion Adapter (for program)	Programmer (manufacture)	Product name
MB90V390H (PGA-299C)	MB90F394H LQFP-120	Under planning	Under development		MB90F394H *
MB90V405 (PGA-256C)	MB90MF408 QFP-100	Not supported	_	-	MB90M407 MB90M408 MB90MF408
		Minato Electronics	MF00-989 *6 MF05-989 *9		MB90423GA MB90423GB
	MB90F428G MB90F428GA QFP-100	Ando Electric	TEF110-553F01AP-2 *8		MB90423GC MB90F423GA MB90F423GB
MB90V420G		Data I/O *2	S5023		MB90F423GC MB90427GA MB90427GB
(PGA-256C)	MB90F428G MB90F428GA LQFP-100	Minato Electronics	MF00-709 *6 MF05-709 *9	Yokogawa Digital Computer • Main unit: AF2xx • Control modules compatible with various microcontrollers • Other options	MB90427GC MB90428GA
		Ando Electric	TEF110-580F03AP-2 *8		MB90428GB MB90428GC MB90F428GA
		Data I/O *2	Not supported		MB90F428GB MB90F428GC
	MB90F438L MB90F438LS MB90F439 MB90F439S QFP-100	Minato Electronics	MF00-989 *6 MF05-989 *9		
		Ando Electric	TEF110-553F01AP-2 *8		MB90437L MB90437LS MB90438L
MB90V540G		Data I/O *2	S5023		MB90438LS MB90439
(PGA-256C)	MB90F438L MB90F438LS	Minato Electronics	MF00-709 *6		MB90439S MB90F438L MB90F438LS
	MB90F439 MB90F439S	Ando Electric	TEF110-580F03AP-2 *8		MB90F439 MB90F439S
	LQFP-100	Data I/O *2	Not supported		
MB90V440G		Minato Electronics	MF00-989 *6 MF05-989 *6	-	MB90443G *1
(PGA-256C)	MB90F443G	Ando Electric	TEF110-553F01AP-2 *8	_	MB90F443G MB90F443G
		Data I/O *2	S5023	4	MD00455
MB90V495G (PGA-256C)	MB90F456 MB90F456S MB90F457 MB90F457S LQFP-48	Ando Electric	TEF110-387F15AP-2 *8		MB90455 MB90455S MB90456 MB90456S MB90457S MB90F456 MB90F456S MB90F456S MB90F457 MB90F457S

			Development To	ols		
	Target Micro	controller	F	Fujitsu ICE	Yokogawa Digita (adv	
Series name	Product name	Package (Lead pitch, body size)	Probe	Main unit, other	Pod	Main unit, other
		SH-DIP-64P DIP-64P-M01	MB2132-434		PF509-HS1	• advice
MB90460	MB90462 MB90F462	QFP-64 (1.0mm, 14 × 20mm) FPT-64P-M06	MB2132-434 + 64SD-64QF-8L *3	Adaptor board : MB2147-10	PF509-HS1 + 64SD-64QF-8L *3	(main unit) : AD-250 or AD200B-S86/ 89
		LQFP-64P (0.65mm, 12 × 12mm) FPT-64P-M09	MB2132-461 *5	Evaluation device : separately available Emulator debugger soft- ware : SOFTUNE	PF509	Dummy target (option) : /DUT Evaluation device
MB90470	MB90473 MB90474 MB90F474L	QFP-100P (0.65mm, 14 × 20mm) FPT-100P-M06	MB2132-464 *5	RS-232C cable or USB cable or LAN cable	PF511	: attached • Emulator debugger soft- ware :
	MB90F474H MB90477 MB90478	LQFP-100P (0.5mm, 14 × 14mm) FPT-100P-M05	MB2132-496 *5		PF511-HS1	micro VIEW-G
MB90480	MB90F481	QFP-100P (0.65mm, 14 × 20mm) FPT-100P-M06	MB2132-464 *5		Not supported	Net currented
WIB90460	MB90F482 MB90F483 *1	LQFP-100P (0.5mm, 14 × 14mm) FPT-100P-M05	MB2132-496 *5	• Main unit : MB2147-01	Not supported	Not supported
MD0040EC	MB90497G	QFP-64 (1.0mm, 14 × 20mm) FPT-64P-M06	MB2132-434 + 64SD-64QF-8L *3	 Adaptor board : MB2147-20 Evaluation device : (separately available) 	PF509-HS1 + 64SD-64QF-8L *3	• advice (main unit) : AD-250
MB90495G	MB90495G MB90F497G	LQFP-64 (0.65mm, 12 × 12mm) FPT-64P-M09	MB2132-461 *5	Emulator debugger soft- ware : SOFTUNE RS-232C cable or USB cable or LAN cable	PF509	or AD200B-S86/ 89 • Dummy target (option) : /DUT • Evaluation device : attached • Emulator
MB90520 MB90520 A MB90520 B	MB90522 MB90522A MB90523B MB90523A MB90523B MB90F523 MB90F523A MB90F523A	QFP-120 (0.5mm, 20 × 20mm) FPT-120P-M13	MB2132-468 *5 or (MB2132-448 *5)		PF501-HS1	
		LQFP-120 (0.4mm, 14 × 14mm) FPT-120P-M05	MB2132-498 *5		PF501	debugger soft- ware : micro VIEW-G

Development		Equipment for Prog	am to FLASH/OTP/EPROM		Target
Tools	Microcontroller subject Program	Paralle	el Programmer	Serial Programmer	Microcontroller
Evaluation Device	Product name	Programmer (manufacturer)	IC Package Conversion Adapter (for program)	Programmer (manufacture)	Product name
		Minato Electronics	MF13-787 *6		
	MB90F462 SDIP-64	Ando Electric	TEF110-562F05AP-2 *8	1	
		Data I/O *2	Not supported		
	MB90F462	Minato Electronics	MF13-785 *6		
MB90V460 (PGA-256C)	QFP-64	Ando Electric	TEF110-562F06AP-2 *8		MB90462 MB90F462
(* • • • • • • • • • • • • • • • • • • •	(1.0mm pitch)	Data I/O *2	Not supported		
	MB90F462	Minato Electronics	MF13-786 *6		
	QFP-64	Ando Electric	TEF110-562F07AP-2 *8		
	(0.65mm pitch)	Data I/O *2	Not supported		
	MB90F474L	Minato Electronics	MF00-989 *6 MF05-989 *9		
	MB90F474H QFP-100	Ando Electric	TEF110-553F01AP-2 *8		MB90473 MB90474
MB90V470B (PGA-256C)		Data I/O *2	S5023	4	MB90F474L MB90F474H
(PGA-256C)	MB90F474L MB90F474H LQFP-100	Minato Electronics	MF00-709 *6 MF05-709 *9	Yokogawa Digital Computer	MB90477
		Ando Electric	TEF110-580F03AP-2 *8		MB90478
		Data I/O *2	Not supported		
	MB90F481 MB90F482 MB90F483 QFP-100	Minato Electronics	MF00-989A * ⁶ MF05-989A * ⁹		
		Ando Electric	TEF110-553F01AP-2 *8	Main unit: AF2xx	
MB90V480 (PGA-299C)		Data I/O *2	S5023 *7	Control modules compatible with various microcontrollers Other options	MB90F481
(Under devel- opmet)	MB90F481 MB90F482 MB90F483	Minato Electronics	MF00-709A *6 MF05-709A *9		MB90F482 MB90F483 *1
		Ando Electric	TEF110-580F03AP-2 *8		
	LQFP-100	Data I/O *2	Not supported		
	MB90F497G	Minato Electronics	MF13-785 *6 MF05-785 *9		
	QFP-64 (1.0mm pitch)	Ando Electric	TEF110-562F06AP-2 *8		
MB90V495G		Data I/O *2	Not supported		MB90497G
(PGA-256C)	MB90F497G	Minato Electronics	MF13-786 *6 MF05-786 *9		MB90F497G
	QFP-64 (0.65mm pitch)	Ando Electric	TEF110-562F07AP-2 *8		
	(Data I/O *2	Not supported		
	MB90F523A	Minato Electronics	MF00-23A *6 MF05-23A *9		MB90522
	MB90F523B QFP-120	Ando Electric	TEF110-574F02AP-2 *8	-	MB90522A MB90522B
MB90V520A		Data I/O *2	S5024		MB90523
(PGA-256C)	MB90F523A	Minato Electronics	MF00-22A *6 MF05-22A *9		MB90523A MB90523B MB90F523
	MB90F523B LQFP-120	Ando Electric	TEF110-523F08AP-2 *8		MB90F523A MB90F523B
		Data I/O *2	Not supported		

			Development To	ols		
	Target Micro	controller	F	Fujitsu ICE	Yokogawa Digita (adv	
Series name	Product name	Package (Lead pitch, body size)	Probe	Main unit, other	Pod	Main unit, other
MB005400	MB90543G *1 MB90543GS *1	QFP-100 (0.65mm, 14 × 20mm) FPT-100P-M06	MB2132-464 *5 or MB2132-457 *4		PF504	
MB90540G	MB90F543G MB90F543GS	LQFP-100 (0.5mm, 14 × 14mm) FPT-100P-M05	MB2132-496 *5 or MB2132-457 + 100QF- 100SQF-16F *3		PF504-HS1	
MB90545G MB90545G MB90545G MB9 MB9 MB9 MB9 MB9 MB9 MB9 MB9 MB9 MB9	MB90F546G MB90F546GS MB90547G MB90547GS MB90548G MB90548GS MB90F548G	QFP-100 (0.65mm, 14 × 20mm) FPT-100P-M06	MB2132-464 *5 or MB2132-457 *4		PF504	
	MB90F548GL MB90F548GLS MB90F548GS MB90549GS MB905549GS MB90F549GS MB90F549GS	LQFP-100 (0.5mm, 14 × 14mm) FPT-100P-M05	MB2132-496 *5 or MB2132-457 + 100QF- 100SQF-16F *3	 Main unit : MB2147-01 Adaptor board : MB2147-10 Evaluation device : (separately available) Emulator debugger software : SOFTUNE RS-232C cable or USB cable or LAN cable 	PF504-HS1	 advice (main unit) : AD-250 or AD200B-S86/ 89 Dummy target (option) : /DUT Evaluation device : attached Emulator debugger software : micro VIEW-G
		QFP-100 (0.65mm, 14 × 20mm) FPT-100P-M06	MB2132-464 *5 or MB2132-457 *4		PF500	
MB90550A MB90550B	MB90552B MB90T552A MB90553B MB90T553A MB90P553A MB90F553A	LQFP-100 (0.5mm, 14 × 14mm) FPT-100P-M05	MB2132-496 *5 or MB2132-457 + 100QF- 100SQF-16F *3		PF500-HS1	
		SH-DIP64 DIP-64P-M01	MB2132-434		PF510-HS1	
MB90560	MB90561A MB90562A MB90F562B	LQFP-64 (0.65mm, 12 × 12mm) FPT-64P-M09	MB2132-461 *5		PF510	
		QFP-64 (1.0mm, 14 × 20mm) FPT-64P-M06	MB2132-434 + 64SD-64QF-8L *3		PF510HS1 + 64SD-64QF-8L *3	

Development		Equipment for Program	m to FLASH/OTP/EPROM		Target
Tools	Microcontroller subject Program	Parallel	Programmer	Serial Programmer	Microcontroller
Evaluation Device	Product name	Programmer (manufacturer)	IC Package Conversion Adapter (for program)	Programmer (manufacture)	Product name
	MB90F543G/GS	Minato Electronics	MF00-989 *6 MF05-989 *9	_	MB90543G *1
	QFP-100	Ando Electric Data I/O *2	TEF110-553F01AP-2 *8 S5023	-	
		Minato Electronics	MF00-709 *6 MF05-709 *9	-	MB90543GS *1 MB90F543G MB90F543GS
	MB90F543G/GS LQFP-100	Ando Electric	TEF110-580F03AP-2 *8	-	
		Data I/O *2	Not supported	Yokogawa Digital Computer	
MB90V540G	MB90F546G/GS	Minato Electronics	MF00-989 *6 MF05-989 *9	Main unit: AF2xx Control modules	MB90F546G
(PGA-256C)	MB90F548G/GS MB90F548GL/GLS MB90F549G/GS	Ando Electric	TEF110-553F01AP-2 *8	compatible with various microcontrollers	MB90F546GS MB90547G MB90547GS
	QFP-100	Data I/O *2	S5023	Other options	MB90548G MB90548GS MB90F548G
	MB90F546G/GS MB90F548G/GS MB90F548GL/GLS MB90F549G/GS LQFP-100	Minato Electronics	MF00-709 *6	-	MB90F548GL MB90F548GLS MB90F548GS MB905549G MB90549GS MB905549G
		Ando Electric	TEF110-580F03AP-2 *8		
		Data I/O *2	Not supported		MB90F549GS
	MB90P553A QFP-100	General-purpose EPROM Programmer capable of programming to MBM27C1000	ROM-100QF-32DP-16L *3	_	
	MDOOFFEAA	Minato Electronics	MF00-989 *6 MF05-989 *9		MB90552B MB90T552A MB90553B MB90T553A
MB90V550A (PGA-256C)	MB90F553A QFP-100	Ando Electric	TEF110-553F01AP-2 *8		
(FGA-2300)		Data I/O *2	S5023		MB90P553A
		Minato Electronics	MF00-709 *6 MF05-709 *9		MB90F553A
	MB90F553A LQFP-100	Ando Electric	TEF110-580F03AP-2 *8		
		Data I/O *2	Not supported	Yokogawa Digital	
	MDOOFFOOD	Minato Electronics	MF13-787 *6 MF05-787 *9	• Main unit: AF2xx	
	MB90F562B SH-DIP-64	Ando Electric	TEF110-562F05AP-2 *8	 Control modules 	
		Data I/O *2	Not supported	compatible with various	
	MB90F562B	Minato Electronics	MF13-786 * ⁶ MF05-786 * ⁹	microcontrollersOther options	MB90561A
MB90V560 (PGA-256C)	QFP-64 (0.65mm pitch)	Ando Electric	TEF110-562F07AP-2 *8		MB90562A MB90F562B
		Data I/O *2	Not supported		
	MDOOFFOOD	Minato Electronics	MF13-785 *6		
	MB90F562B QFP-64 (1.0mm pitch)	Ando Electric	TEF110-562F06AP-2 *8		
	(1.0mm pitch)	Data I/O *2	Not supported		

	Development Tools								
	Target Micro	controller	F	ujitsu ICE	Yokogawa Digita (adv	I Computer ICE			
Series name	Product name	Package (Lead pitch, body size)	Probe	Main unit, other	Pod	Main unit, other			
MB90565	MB90567 MB90568	QFP-64 (1.0mm, 14 × 20mm) FPT-64P-M06	MB2132-434 + 64SD-64QF-8L		PF510HS1 64SD-64QF-8L *3				
MP90202	MB90F568	LQFP-64 (0.65mm, 12 × 12mm) FPT-64P-M05	MB2132-461 *5		PF510				
		LQFP-120 (0.5mm, 16 × 16mm) FPT-120P-M21	MB2132-497 *5		Not supported				
MB90570A MB90570C	MB90573C MB90574C MB90F574A	QFP-120 (0.5mm, 20 × 20mm) FPT-120P-M13	MB2132-468 *5 or (MB2132-448 *5)	 Main unit : MB2147-01 Adaptor board : MB2147-10 Evaluation device : (separately available) Emulator debugger software : SOFTUNE 	PF502-HS1	 advice (main unit) : AD-250 or AD200B-S86/ 89 Dummy target (option) : /DUT Evaluation device : attached 			
		LQFP-120 (0.4mm, 14 × 14mm) FPT-120P-M05	MB2132-498 *5		PF502				
MB90580C	MB90583C MB90583CA MB90F583C MB90F583CA	QFP-100 (0.65mm, 14 × 20mm) FPT-100P-M06	MB2132-464 *5 or MB2132-457 *4	RS-232C cable or USB cable or LAN cable	PF505	Emulator debugger soft- ware : micro VIEW-G			
MB90580CA	MB90F584C MB90F584CA MB90587C MB90587CA	LQFP-100 (0.5mm, 14 × 14mm) FPT-100P-M05	MB2132-496 *5 or MB2132-457 + 100QF- 100SQF-16F *3		PF505-HS1				
MB90590G	MB90591G MB90F591G MB90594G MB90F594G	QFP-100 (0.65mm, 14 × 20mm) FPT-100P-M06	MB2132-464 * ⁵ or MB2132-457 *4		PF506				
MB90595G	MB90598G MB90F598G	QFP-100 (0.65mm, 14 × 20mm) FPT-100P-M06	MB2132-464 *5 or MB2132-457 *4		PF507				

Development		Target			
Tools	Microcontroller subject Program	Paralle	el Programmer	Serial Programmer	Microcontroller
Evaluation Device	Product name	Programmer (manufacturer)	IC Package Conversion Adapter (for program)	Programmer (manufacture)	Product name
	MB90F568 QFP-64 (1.0mm pitch)	Minato Electronics	MF13-785 *6		
MB90V560		Ando Electric	TEF110-562F06AP-2 *8	-	
		Data I/O *2	Not supported	1	MB90567
(PGA-256C)		Minato Electronics	MF13-786 *6 MF05-786 *9		MB90568 MB90F568
	MB90F568 QFP-64 (0.65mm pitch)	Ando Electric	TEF110-562F07AP-2 *8		
	(0.001111 pitori)	Data I/O *2	Not supported	1	
		Minato Electronics	MF00-729 *6 MF05-729 *9		
	MB90F574A QFP-120 (16 × 16 mm)	Ando Electric	TEF110-574F04AP-2 *8		
	(16 × 16 mm)	Data I/O *2	Not supported]	MB90573C MB90574C MB90F574A
MB90V570A (PGA-256C)	MB90F574A QFP-120 (20 × 20 mm)	Minato Electronics	MF00-23 *6 MF05-23 *9	1	
		Ando Electric	TEF110-574F02AP-2 *8	Yokogawa Digital Computer • Main unit: AF2xx • Control modules compatible with various microcontrollers • Other options	
		Data I/O *2	S5024 *7		
	MB90F574A LQFP-120	Minato Electronics	MF00-22 *6		
		Ando Electric	TEF110-523F08AP-2 *8		
		Data I/O *2	Not supported		
		Minato Electronics	MF00-989 *6 MF05-989 *9		
	MB90F583C MB90F583CA QFP-100	Ando Electric	TEF110-553F01AP-2 *8		MB90583C MB90583CA
MB90V580B		Data I/O *2	S5023 *7	7	MB90F583C MB90F583CA MB90F583CA
(PGA-256C)		Minato Electronics	MF00-709 *6 MF05-709 *9	_	MB90F584C MB90F584CA
	MB90F583C MB90F583CA	Ando Electric	TEF110-580F03AP-2 *8		MB90587C MB90587CA
	LQFP-100	Data I/O *2	Not supported		
		Minato Electronics	MF00-989A * ⁶ MF05-989A * ⁹	1	MB90591G
MB90V590G (PGA-256C)	MB90F591G MB90F594G QEP-100	Ando Electric	TEF110-553F01AP-2 *8		MB90F591G MB90594G
	QFP-100	Data I/O *2	S5023 *7	1	MB90F594G
		Minato Electronics	MF00-989 *6 MF05-989 *9		
MB90V595G (PGA-256C)	MB90F598G QFP-100	Ando Electric	TEF110-553F01AP-2 *8		MB90598G MB90F598G
		Data I/O *2	S5023 *7		

			Development To	ols		
	Target Microcontroller			Fujitsu ICE	Yokogawa Digital Computer ICE (advice)	
Series name	Product name	Package (Lead pitch, body size)	Probe	Probe Main unit, other		Main unit, other
MD00960	MB90867 *1 F	LQFP-100 (0.5 mm, 14 × 14 mm) FPT-100P-M05	MB2147-581 * ⁵	• Main unit : MB2147-01	Not supported	Not supported
MB90860 MB90F867 MB90F867S		QFP-100 (0.65 mm, 14 × 20 mm) FPT-100P-M06	MB2147-582 *5	Adaptor board : MB2147-10 Evaluation device : (separately available)	Not supported	Not supported
MB90800	MB90803 *1 MB90804 *2 MB90F804	QFP-100 (0.65 mm, 14 × 20 mm) FPT-100P-M06	MB2147-582 *5	Emulator debugger soft- ware : SOFTUNE RS-232C cable or	Not supported	Not supported
MB90890	MB90F897 *1 MB90F897S *1	LQFP-48 (0.5 mm, 7 × 7 mm) FPT-48P-M26	MB2132-466 *5	USB cable or LAN cable	Not supported	Not supported

Contact details for information on tool vender tools:Yokogawa Digital Computer Corporation; TEL(81-423)33-6222 FAX(81-423)52-6107

Email: info@advice.ydc.co.jp V

Website: http://www.ydc.co.jp/advice

*1 : Under development

*2 : Being planned

*3: The IC package conversion adapter provided by Sunhayato is required for connecting the probe cable (separately available).
 100QF-100SQF-16F: For QFP-100 (0.65mm, 14 × 20mm) to SQFP-100 (0.5mm, 14 × 14mm)
 64SD-64QF2-8L: For SHDIP-64 to QFP-64
 Sales Info: Advanced Interconnectics http://advintcorp.com

*4 : The Yamaichi Electronics IC socket is always required for connecting each probe cable (separately available). IC149-080-012-S5 for QFP-80 (lead pitch : 0.8mm, body size : 14 × 20mm) IC149-100-_14-S5 (_ = "0" positioning post unavailable, _ = "1" positioning post available) for QFP-100 (lead pitch : 0.65mm, body size : 14 × 20mm) IC149-120K-13449-_ (_ = "0" positioning post unavailable, _ = "1" positioning post available) for QFP-100 (lead pitch : 0.8mm, body size : 14 × 20mm) IC149-120K-13449-_ (_ = "0" positioning post unavailable, _ = "1" positioning post available) for QFP-120 (lead pitch : 0.8mm, body size : 28 × 28mm) Sales Info: • USA: Yamaichi Electronics Inc. TEL(408)4520797 • Europe Denmark: Wimatok A.S. TEL(65)351446

Europo	Dominant. Winnat	
-	England:	Radiatron Components Ltd. TEL(01)8911221
		AB Connector Ltd. TEL(0604)712000
	Finland:	Dualtek Oy TEL(80)8019911
	France:	Manudax-France TEL(1)4342-2050
	Germany:	Macrotron AG TEL(089)4208148
	-	Glyn GmbH TEL:(49)61278077
		Connector Service GmbH TEL:(089)429277
	Italy:	Eurosab International s.r.I TEL(02)93169781
	Spain:	S.A Generalde Imporciones Electronicas TEL(1)416-92-61
	Sweden:	Bexab Electronics TEL(08)7680560
	Switzerland:	Slcovend AG TEL(01)8303161
 Asia Si 	ngapore: Yamco E	Electronics Pte Ltd. TEL(336)6522
	Korea:	Asia Yamaichi Electronics, Inc. TEL(02)482-7263
	Taiwan:	Sing Way Co. TEL:(02)718-5971
		Joung Lai Trading Co. Ltd. TEL:(02)754-1022

For IC sockets, it should be noted that there is a slight difference in footprint size between these and other mass-produced packages. Therefore, caution is required in designing the footprint of the print board.

Development		Target				
Tools	Microcontroller subject Program	Parallel F	Programmer	Serial Programmer	Microcontroller	
Evaluation Device	Product name	Programmer (manufacturer)	IC Package Conversion Adapter (for program)	Programmer (manufacture)	Product name	
MB90V340 (PGA-299C, 1-clock system)	MB90F867PFV MB90F867SPFV LQFP-100	Ando Electric	TEF110-328F13AP-2 *8		MB90867 *1 MB90867S *1	
MB90V340S ((PGA-299C, 2-clock system)	MB90F867PF MB90F867SPF QFP-100	390F867SPF Ando Electric TEF110-328F12AP-2 *8		Yokogawa Digital Computer • Main unit: AF2xx • Control modules	MB90F867 MB90F867S	
MB90V800 (PGA-299C)	MB90F804PF QFP-100	Ando Electric	TEF110-328F12AP-2 *8	 compatible with various microcontrollers Other options 	MB90803 *1 MB90804 *2 MB90F804	
MB90V495G (PGA-299C)	MB90F897 MB90F897S LQFP-48	Ando Electric	Under development		MB90F897 *1 MB90F897S *1	

TQPACK and NQPACK required for the connecting target of probe cable:

*5: NQPACK048SD and HQPACK048SD140 (attached) for LQFP-48 (lead pitch: 0.5 mm; body size: 7 × 7 mm)

NQPACK064SB and HQPACK064SB140 (attached) for LQFP-64 (lead pitch: 0.65 mm; body size: 12 × 12 mm)

TQPACK080SD and TQSOCKET080SDG (available separately) for LQFP-80 (lead pitch: 0.5 mm; body size: 12 × 12 mm)

NQPACK100RB and HQPACK100RB179 (attached) for QFP-100 (lead pitch:0.65 mm; body size: 14 × 20 mm)

NQPACK100SD and HQPACK100SD (attached) for LQFP-100 (lead pitch: 0.5 mm; body size: 14 × 14 mm)

NQPACK120SD220 and HQPACK120SD226 (attached) for QFP-120 (lead pitch:0.5 mm; body size: 20 × 20 mm)

TQPACK120/144SD and TQSOCKET120/144SDP (attached) for QFP-120 (lead pitch: 0.5 mm; body size: 20 × 20 mm)

NQPACK120SD and HQPACK120SD (attached) for QFP-120 (lead pitch: 0.5 mm; body size: 16 × 16 mm)

NQPACK120SE (attached) for LQFP-120 (lead pitch: 0.4 mm; body size: 14 × 14 mm)

Caution: For the TQPACK and NQPACK, it should be noted that there is a slight difference in footprint size between these and other mass-produced packages.

Therefore, caution is required in designing the footprint of the print board. Sales Info:

• USA:

Daimaru New York Co. TEL(212)575-0820/0821 OESS Co. Head Office TEL(201)288-4422

OESS Co. Los Angeles Office TEL(714)220-1878

OESS Co. San Jose Office TEL(408)441-1855 OESS GmbH TEL(06106)75013

• Europe Germany: Hong Kong: Asia

Daimaru Kogyo,Ltd. Hong Kong Office TEL(852)8939457/8939108

- Singapore: Daimaru Kogyo,Ltd. Singapore Office TEL(65)2251636 *6: Compatible Minato Electronics ROM programmers: MODEL 1890A (Ver. 2.5 or later) + OU910 (Ver. 4.32r or later), MODEL 1893 (Ver. 1.10l or higher), MODEL 1931 (Ver. 1.10l or higher), MODEL 1930 + SU3000LX (Ver. 4.10l or higher);
 - Contact details: TEL (81-45) 591-5611; FAX (81-45) 592-2854

*7: Compatible Data I/O ROM programmers: OPTIMA, Dual-Package, OCTAL, QUAD: TEL(81-3) 3779-2534

Compatible Ando Electric ROM programmers: AF9708 (Ver. 1.78 or higher) , AF9709 (Ver. 1.78 or higher) , AF9723 (Ver. 1.81 or higher) : URL *8: http://www.j-fsg.co.jp/

*9: Adaptor for MODEL-1940

Target Microcontroller		Development Tools						
		Fu	jitsu ICE		Fujitsu			
Product name	Package (Lead pitch, body size)	Adapter, header	Main unit, other	- Evaluation Device - Package - DSU type	Evaluation board			
MB91101A	- LQFP-100 - 0.5 mm, 14 × 14 mm - FPT-100P-M05	- Adapter unit : MB2197-101 * ² Note : Yamaichi Electronics IC socket is required separately (Option : IC149- 100-[]25-B5).		- MB91V101A - PGA135	1) Mother board : MB91906EB - Daughter board : MB91901EB * : Simple substance use is possible. (Evaluation device is with mounting. Con- nection use of ICE is possible (DSU). 2) - Mother board : MB91906EB - Daughter board : MB91902EB * : Simple substance use is possible. (Option : MB91101A, Connection use of			
	- QFP-100 - 0.65mm,14 × 20 mm - FPT-100P-M06	- Adapter unit : MB2197-102 *2 Note : Yamaichi Electronics IC socket is required separately (Option : IC149- 100- 14-B5).	- Main unit : MB2197-01 - DSU cable : MB2197-10 - Evaluation device : separately available - Option ROM alternate unit : MB2197-90 - RS232C cable or LAN cable - Debugger software :	- DSU2	SOPHIA SYSTEMS or YDC ICE is possi- ble. (NQPACK socket Note : Fujitsu ICE is not connectable (Yamaichi Electronics socket). 3) - Mother board : MB91906EB - Simple target for ICE : MB91903EB * : Simple substance use is possible. (Evaluation device is with mounting. Con- nection use of ICE is possible (DSU) .			
MB91107A MB91108	- LQFP-120 - 0.5mm, 16 × 16 mm - FPT-120P-M21	- Adapter unit : MB2197-103 *3 Note : Tokyo EletechIC socket is required separately (1-set is bundled. : NQPACK120SD, HQPACK120SD) .	SOFTUNE	- MB91V108 - PGA135 - DSU2	- Mother board : MB91906EB - Daughter board : MB91907EB * : Connection use of ICE is possible (NQPACK socket is used) .			
MB91121	- LQFP-120 - 0.5 mm, 16 × 16 mm - FPT-120P-M21	- Adapter unit : MB2197-103 *3 Note : Tokyo EletechIC socket is required separately (1-set is bundled : NQPACK120SD, HQPACK120SD).		- MB91V121 - PGA135 - DSU2	- Mother board : MB91906EB - Daughter board : MB91907EB * : Simple substance use is possible (Option : MB911121 , Connection use of ICE is possible(NQPACK socket is used).			
MB91106A	- LQFP-100 - 0.5 mm, 14 × 14 mm - FPT-100P-M05 - QFP-100 - 0.65 mm, 14 × 20 mm - FPT-100P-M06	Adapter board : MB2197-110 Header : MB2197-111 *3 Note : Tokyo EletechIC socket is required separately (1-set is bundled : NQPACK100SD, HQPACK100SD). Adapter board : MB2197-110 Header : MB2197-112 *3 Note : Tokyo EletechIC socket is required separately (1-set is bundled. : NQPACK100RB, HQPACK100RB).	- Main unit : MB2198-01 - DSU cable :	- MB91V106A - PGA299 - DSU3	- Mother board : MB91906EB - Daughter board : MB91910EB * : Simple substance use is possible. (Option : MB91106A , Connection use of ICE is possible (NQPACK socket is used).			
MB91F109	- LQFP-100 - 0.5 mm, 14 × 14 mm - FPT-100P-M05 - QFP-100 - 0.65 mm, 14 × 20 mm - FPT-100P-M06	- Adapter board : MB2197-110 - Header : MB2197-111 *3	MB2198-10 Evaluation device : separately available RS232C cable or USB cable or LAN cable Debugger software : SOFTUNE	- MB91V106A - PGA299 - DSU3 Note : *1 The emulation of built-in FLASH 254 KB of MB91F109 has restriction.	- Mother board : MB91906EB - Daughter board : MB91910EB * : Simple substance use is possible (Option : MB91F109 , Connection use of ICE is possible(NQPACK socket is used).			
MB91110	- LQFP-144 - 0.5 mm, 20 × 20 mm - FPT-144P-M08	Adapter board : MB2197-110 - Header : MB2197-115 *3 Note : Tokyo EletechIC socket is required separately (1-set is bundled. : NQPACK144SD, HQPACK144SD).		- MB91V110 - PGA299 - DSU3	Mother board : MB91906EB Daughter board : MB91904EB Substance use is possible (Option : MB91100 , Connection use of ICE is possible(NQPACK socket is used).			
MB91F127 MB91F128	- LQFP-100 - 0.5 mm, 14 × 14 mm - FPT-100P-M05	- Adapter board : MB2197-160 - Header : MB2197-162 * ³ Note : Tokyo EletechIC socket is required separately (1-set is bundled. : NQPACK100SD, HQPACK100SD351).	- Main unit : MB2198-01 - DSU cable : MB2198-10 - Evaluation device : separately available - RS232C cable, USB cable or LAN cable - Debugger software : SOFTUNE	- MB91FV129 - PGA299 - DSU3	Not supported			

Development Tools		Development Tools				Equipment for Program to FLASH			
Sun Hayato Co., Ltd.	SOPHIA SY	STEMS ICE *4	Yokogawa Di	gital Computer ICE *5	Microcontrolle r Subject to Program	Parallel pr	ogrammer	Serial programmer	Target Microcontroller
Evaluation board	Adapter	Equipment common to series	Pod	Equipment common to series	Product name (Package)	Maker name	Programmin g adapter	Maker name Product name	Product name
_	CS2372A FR30- PB-QF100SD-AD CS2360B YQPACK100SD CS2360C NQPACK100SD	- Host I/F board - UniSTAC (US72000) - Evaluation device :	PF951		_	_	_	_	MB91101A
_	CS2372E FR30- PB-QF100RB-AD CS2360X YQPACK100RB CS2360Y NQPACK100RB	Bundled - Debugger software : WATCHPOINT	_		_	_	_	_	
	CS2373A FR TYPE II -PB- QF120SD-AD CS2373B YQPACK120SD CS2373C NQPACK120SD	- Host I/F board - UniSTAC (US72001G) - Evaluation device : Bundled - Debugger software : WATCHPOINT	PF953			_	_	_	MB91107A MB91108
_	CS2373A FR TYPE II -PB- QF120SD-AD CS2373B YQPACK120SD CS2373C NQPACK120SD	- Host I/F board - UniSTAC (US72001G) - Evaluation device : Bundled - Debugger software : WATCHPOINT	Not supported	- advice (AD250) - Evaluation device : Bundled - Debugger soft-	_	_	_	_	MB91121
_	Not supported	Not supported	Not supported	ware : YDC micro- VIEW-G	_	_	_	_	MB91106A
_	Not supported	Not supported	Not supported		_	_	_	_	MB91106A
	Not supported	Not supported	Not supported	-	MB91F109 (LQFP-100)	Minato Electronics *6	MF00-782	Yokogawa Digital Computer NETIMPRESS *8	
_	Not supported	Not supported	Not supported	-	MB91F109 (QFP-100)	Minato Electronics *6	MF00-783	Yokogawa Digital Computer NETIMPRESS *8	MB91F109
_	Not supported	Not supported	Not supported		_	_	_	_	MB91110
_	Not supported	Not supported	Not supported		MB91F128 (LQFP-100)	Ando Electric	TE110- 123F14AP	Not supported	MB91F127 MB91F128

Target Mi	crocontroller	Development Tools						
		Fu	jitsu ICE		Fujitsu			
Product name	Package (Lead pitch, body size)	Adapter, header	Main unit, other	- Evaluation Device - Package - DSU type	Evaluation board			
MB91133 MB91F133A	- LQFP-144 - 0.5 mm, 20 × 20 mm - FPT-144P-M08	- Adapter board : MB2197-130 - Header : MB2197-135 * ³ Note : Tokyo EletechIC socket is required separately (1-set is bundled : NQPACK144SD, HQPACK144SD).		- MB91FV130 - PGA299 - DSU3	Mother board : MB91906EB Daughter board : MB91908EB Simple substance use is possible. (Option : MB91F133A, Connection use of ICE is possible(NQPACK socket is used).			
MB91151A	- LQFP-144 - 0.5 mm, 20 × 20 mm - FPT-144P-M08	- Adapter board : MB2197-150 - Header : MB2197-155 *3 Note : Tokyo EletechIC socket is required separately (1-set is bundled : NQPACK144SD, HQPACK144SD).		- MB91V151A - PGA299 - DSU3	- Mother board : MB91906EB - Daughter board : MB91911EB * : Simple substance use is possible. (Option : MB91F155A , Connection use of ICE is possible(NQPACK socket is used) .			
MB91154 MB91155 MB91F155A	- LQFP-144 - 0.5 mm, 20 × 20 mm - FPT-144P-M08	- Adapter board : MB2197-150 - Header : MB2197-155 *3 Note : Tokyo EletechIC socket is required separately (1-set is bundled : NQPACK144SD, HQPACK144SD).		- MB91FV150 - PGA299 - DSU3	- Mother board : MB91906EB - Daughter board : MB91911EB *: Simple substance use is possible. (Option : MB91F155A , Connection use of ICE is possible(NQPACK socket is used) .			
MB91232 MB91F233 MB91F233L	- LQFP-120 - 0.4 mm, 16 × 16 mm - FPT-120P-M05	- Adapter board : MB2198-120 - Header : MB2198-121 Note : Tokyo EletechIC socket is required separately (1-set is bundled : NQPACK120SE, HQPACK120SE) .	- Main unit : MB2198-01 - DSU cable : MB2198-10 - Evaluation device :	- MB91V230 - PGA401 - DSU4	Evaluation board : under development			
MB91263 MB91F264	- LQFP-100 - 0.65 mm, 14 × 20 mm - FPT-100P-M06	- Adapter board : MB2198-120 - Header : MB2198-122	separately available - Debugger software : SOFTUNE - RS232C cable : Com- mercial product (9pin- 9pin closs) - USB1.1 cable : Com- mercial product - LAN cable : Commer- cial product	- MB91V260 - PGA401 - DSU4	Under development			
MB91302A	- LQFP-144 - 0.4 mm, 16 × 16 mm - FPT-144P-M12	 Adapter board : MB2198-100 Header : MB2198-101 *³ Note : Tokyo EletechIC socket is required separately (1-set is bundled : NQPACK144SE, HQPACK144SE) . RAM board (Option) : MB2198-90 		- MB91V301A - PGA179 - DSU4	- Mother board : MB91906EB - Daughter board : MB91914EB			
MB91306R MB91307B MB91307R	- LQFP-120 - 0.5mm,16 × 16mm - FPT-120P-M21	- Adapter board : MB2197-170A - Header : MB2197-172 Note : Tokyo EletechIC socket is required separately (1-set is bundled : NQPACK120SD, HQPACK120SD. - RAM board (Option) : MB2197-91		- MB91V307R - PGA135 - DSU3	- Mother board : MB91906EB - Daughter board : MB91915EB			
MB91340	- LQFP-176 - 0.5 mm, 24 × 24 mm - FPT-176P-M02	- Adapter board : MB2197-140 - Header : MB2197-147		- MB91V340 - PGA361 - DSU3	- Mother board : MB91906EB - Daughter board : MB91912EB * : Connection use of ICE is possible (NQPACK socket is used) .			
MB91352A MB91353A MB91F353A	- LQFP-120 - 0.5 mm, 16 × 16 mm - FPT-120P-M21	- Adapter board : MB2198-110 - Header : MB2198-112 Note : Tokyo EletechIC socket is required separately (1-set is bundled : NQPACK120SD, HQPACK120SD.		- MB91V350A - BGA420 - DSU4	Not supported			

Development Tools		Development	t Tools		i	Equipment for F	Program to FL/	ASH	
Sun Hayato Co., Ltd.	SOPHIA SY	STEMS ICE *4	Yokogawa Di	gital Computer ICE *5	Microcontrolle r Subject to Program	Parallel pr	ogrammer	Serial programmer	Target Microcontroller
Evaluation board	Adapter	Equipment common to series	Pod	Equipment common to series	Product name (Package)	Maker name	Programmin g adapter	Maker name Product name	Product name
_	Not supported	Not supported	PF960		MB91F133A (LQFP-144)	Minato Electronics *6	MF00-871	Yokogawa Digital Computer NETIMPRESS *8	MB91133 MB91F133A
_	CS2374A FR TYPE III-PB- QF144-AD CS2246B	 Host I/F board UniSTAC (US72003G) Evaluation device : 	Not	- advice (AD250) - Evaluation device :		_	_		MB91151A
_	YQPACK144SD CS2246C NQPACK144SD	Bundled - Debugger software : WATCHPOINT	supported	Bundled - Debugger soft- ware : YDC micro-		_	—		
_	CS2374A FR TYPE III-PB- QF144-AD CS2246B	 Host I/F board UniSTAC (US72003G) Evaluation device : 	Not supported		MB91F155A (LQFP-144)	Minato Electronics *6	MF13-1003	Yokogawa Digital Computer	MB91154 MB91155
_	YQPACK144SD CS2246C NQPACK144SD	Bundled - Debugger software : WATCHPOINT	supported		(LQFP-144)	Ando Electric	TE110- 155F10AP *7	NETIMPRESS *8	MB91F155A
Evaluation	Not supported Not supported YF7	- advicePLUS - Debugger soft- ware : YDC micro- VIEW-PLUS	MB91F233 MB91F233L	Minato Electronics *6	MF13-11330	Yokogawa Digital Computer			
board : under development					(LQFP-120)	Ando Electric	Under development	NETIMPRESS *8	MB91F233 MB91F233L
Under			Not		MB91F264	Minato Electronics *6	Under development	Yokogawa Digital Computer	MB2163
development	Not supported	Not supported	supported	Not supported	(QFP-100)	Ando Electric Under planning		Under development *8	MB91F264
_	Not supported	Not supported	Not supported	Not supported	_	_	_	_	MB91302A
_	Not supported	Not supported	PF961	 advice (AD250 Evaluation device : Bundled Debugger soft- ware : YDC micro- VIEW-G 	_	_	_	_	MB91306R MB91307B MB91307R
Not sup- ported	Not supported	Not supported	Not supported	Not supported	_	_	_	_	MB91340
_	Not supported	Not supported	Not	Not supported	MB91F353A	Minato Electronics *6	Under development	Yokogawa Digital Computer	MB91352A MB91353A
_		Not supported	supported	Not supported	(LQFP-120)	Ando Electric	TEF110- 353F18AP	NETIMPRESS *8	MB915353A MB91F353A

Target Mic	rocontroller	Development Tools						
		Fu	Fujitsu ICE					
Product name	Package (Lead pitch, body size)	Adapter, header	Main unit, other	- Evaluation Device - Package - DSU type	Evaluation board			
MB91354A MB91355A MB91F355A	- LQFP-176 - 0.5 mm, 24 × 24 mm - FPT-176P-M02	- Adapter board : MB2198-110 - Header : MB2198-121 Note : Tokyo EletechIC socket is required separately (1-set is bundled : NQPACK176SD, HQPACK176SD.		- MB91V350A - BGA420 - DSU4	- Mother board : MB91906EB - Daughter board : MB91916EB			
MB91340	- LQFP-176 - 0.5 mm, 24 × 24 mm - FPT-176P-M02	- Adapter board : MB2197-140 - Header : MB2197-147 * ³ Note : Tokyo EletechIC socket is required separately (1-set is bundled. : NQPACK176SD, HQPACK176SD).		- MB91V340 - PGA361 - DSU3	- Mother board : MB91906EB - Daughter board : MB91912EB * : Connection use of ICE is possible (NQPACK socket is used).			
MB91F362GA	- QFP-208 - 0.5 mm, 28 × 28 mm - FPT-208P-M04	- Adapter board : MB2197-120 - Header : MB2197-127 *3 Note : Tokyo EletechIC socket is required separately (1-set is bundled. : NQPACK208SD, HQPACK208SD) .	Main unit : MB2198-01 Evaluation device : separately available Debugger software : SOFTUNE RS232C cable : Com- mercial product(9pin- 9pin closs) USB1.1 cable : Com-		Mother board : MB91906EB Daughter board : MB91913EB Simple substance use is possible (Option : MB91F362GA , Connection use of ICE is possible (NQPACK socket is used).			
MB91F365GB *1	- LQFP-120 - 0.5 mm, 16 × 16 mm - FPT-120P-M21				Not supported			
MB91F366GB *1	- LQFP-120 - 0.5 mm, 16 × 16 mm - FPT-120P-M21	- Adapter board : MB2197-120	mercial product - LAN cable : Commer- cial product	- MB91FV360GA - PGA401 - DSU3	Not supported			
MB91F367GB *1	- LQFP-120 - 0.5 mm, 16 × 16 mm - FPT-120P-M21	m, 16 × 16 mm 20P-M21 -120 m, 16 × 16 mm			Not supported			
MB91F368GB *1	- LQFP-120 - 0.5 mm, 16 × 16 mm - FPT-120P-M21				Not supported			
MB91F369GA	- LQFP-160 - 0.65 mm, 28 × 28 mm - FPT-160P-M15	- Adapter board : MB2197-120 - Header : MB919360-160			Under development			

Development Tools		Development Tools				Equipment for Program to FLASH			
Sun Hayato Co., Ltd.	SOPHIA SYSTEMS ICE *4		Yokogawa Digital Computer ICE *5		Microcontrolle r Subject to Program	Parallel programmer		Serial programmer	Target Microcontroller
Evaluation board	Adapter	Equipment common to series	Pod	Equipment common to series	Product name (Package)	Maker name	Programmin g adapter	Maker name Product name	Product name
_	Not supported	Not supported	Not	Not supported	MB91F355A	Minato Electronics *6	MF13-1361	Yokogawa Digital Computer	MB91354A MB91355A
_			supported		(LQFP-176)	Ando Electric	TEF110- 355F19AP	NETIMPRESS *8	MB91F355A
_	Not supported	Not supported	Not supported	Not supported	_	_	_	_	MB91340
_	Not supported	Not supported	Not supported	Not supported	MB91F362GA (QFP-208)	Minato Electronics *6	MF00-892 *6	Yokogawa Digital Computer *5 NETIMPRESS *8	MB91F362GA
_	Not supported	Not supported	Not supported	Not supported	MB91F365GB	Not supported	Not supported	Not supported	MB91F365BG *1
_	Not supported	Not supported	Not supported	Not supported	MB91F366GB	Not supported	Not supported	Not supported	MB91F366GB *1
_	Not supported	Not supported	Not supported	Not supported	MB91F367GB	Not supported	Not supported	Not supported	MB91F367GB *1
_	Not supported	Not supported	Not supported	Not supported	MB91F368GB	Not supported	Not supported	Not supported	MB91F368GB *1
_	Not supported	Not supported	Not supported	Not supported	MB91F369GA (QFP-160)	—	—	Yokogawa Digital Computer *5	MB91F369GA

*1 : The emulation function of built-in FLASH254K byte of MB91F109 has restriction in part.

Please ask for details the operating section in your duty or a support section.

*2 : A Yamaichi Electronics IC socket is required for connection of an adapter. Contact details : TEL : (81-3)3778-6104, FAX : (81-3)3778-6171, http://www.yamaichi.co.jp/e/index.shtml

*3 : A Tokyo Eletech IC socket is required for connection of an adapter (side of user's board) Contact details : TEL : (81-3)5295-1661, FAX : (81-3)5295-1663, http://www.tetc.co.jp/e_tet.htm *4 : SOPHIA SYSTEMS CO.,LTD.

Contact details : TEL : (81-44)989-7253, FAX : (81-44)989-7014, http://www.sophia.com/

*5 : Yokogawa Digital Computer Corporation Contact details : TEL : (81-42)333-6222, FAX : (81-42)352-6107, http://www.ydc.co.jp/advice/advice-e/index.htm *6 : MINATO ELECTRONICS INC.Contact details : TEL : (81-45)591-5611, FAX : (81-45)592-2854,

http://www.minato.co.jp/indext_e.html *7 : Ando ElectricContact details : TEL : (81-44)549-7300, http://info.tactnet.co.jp/ando-fsg/e/

*8 : Yokogawa Digital Computer Corporation Contact details : TEL : (81-42)333-6224, FAX : (81-42)352-6107, http://www.ydc.co.jp/micom/index_E.htm